HOSPITAL EMPLOYEES' UNION

Health and safety manual

for stewards serving on joint OH&S committees

This manual is provided by HEU to OH&S stewards serving on joint OH&S committees. Stewards finishing their terms should give this manual to new stewards.

For copies of this manual, contact the OH&S department of the HEU provincial office.

Health and safety manual The Hospital Employees' Union © 2004

Hospital Employees' Union

5000 North Fraser Way, Burnaby, BC V5J 5M3 604.438.5000 • www.heu.org

Coordinated by Ruth Herman and Ana Rahmat, HEU OH&S Department
Advised by the OH&S subcommittee of the HEU Provincial Executive
Compilation, writing and layout by Nadene Rehnby
Proofreading by Sean Griffin
Cover and design by Working Design
Illustrations by Dirk Van Stralen

M A N Y T H A N K S to HEU members who shared their experiences and their ideas for this manual.





This manual is for HEU OH&S stewards.

If you are a new steward, you might want to start with chapter 1, the beginner's guide.

If you're new to the joint OH&S committee, you might want to start with chapter 2, which sets out committee duties and union strategies.

If you're an experienced steward, look to later chapters that examine steward duties in detail – such as conducting workplace inspections or organizing members around health and safety issues.

Finally, you can check the index at the back of the book if you need help finding information quickly.

This manual is written in plain language – it should be easily understood by all of our members, including those for whom English is a second language.

There are definitions of common terms throughout the manual and in the glossary at the back.



Contents

Chapter 1: OH&S stewards: A beginner's guide	9
Beginner's guide for HEU OH&S stewards	10
The three worker rights	12
HEU's safety philosophy	13
Legal duties of employers and workers	14
Introduction to the WCB	16
WCB Regulation	18
WCB courses and publications	20
Introduction to OHSAH	21
Duties of HEU OH&S stewards	22
Top 10 tips for being a great OH&S steward	26
Chapter 2: OH&S committees	28
Joint OH&S committees	30
Committee duties	31
Employer supports to the committee	32
Committee set-up	34
Terms of reference	35
Selecting union reps	36
Co-chairs	37
Agendas	38
Minutes	39
Resolving issues	40
Committee recommendations	41
Union strategies for committee meetings	42
Top 10 tips for being a great committee rep	46

Chapter 3: Safety programs	48
Employers' overall safety programs	50
Program requirements	52
Safety policy statements	54
Work procedures	55
Training and supervision	56
Records and statistics	58
First aid services and equipment	60
Program review	61
Top 10 tips for monitoring a safety program	63
Chapter 4: Special programs	64
Chapter 4: Special programs Special programs found in HEU workplaces	
	66
Special programs found in HEU workplaces	66 68
Special programs found in HEU workplaces	66 68
Special programs found in HEU workplaces	666870
Special programs found in HEU workplaces	
Special programs found in HEU workplaces WHMIS Biological hazards Musculoskeletal injuries Workload	
Special programs found in HEU workplaces WHMIS Biological hazards Musculoskeletal injuries Workload Violence	

Each chapter ends
with an overview –
a Top 10 list that
summarizes the most
important points.

If you need health and safety information and cannot find it in this manual, call the WCB or HEU provincial office.
Or, consider contacting one of the health and safety organizations listed in the Contacts section.

Chapter 5: Inspections	82
Workplace inspections	84
Employer role	86
OH&S steward role	87
What to look for	88
Hazard ratings	90
Hazard controls	92
WCB Regulation for specific hazards	95
Inspection procedure	
Inspection checklists	98
Top 10 tips for a great inspection	100
Chapter 6: Investigations	102
Incident investigations	
Employer role	
OH&S steward role	107
The myth of the careless worker	108
Investigation reports	112
Investigation procedure	114
Investigation checklist	118
Top 10 tips for a great investigation	
Chapter 7: Refusing unsafe work	124
Refusing unsafe work	126
When to refuse	
Procedure for refusing unsafe work	130
Protection from employer discipline	
Top 10 tips for refusing unsafe work	

Chapter 8: Organizing members	136
Organizing members around health and safety	138
Organizing tools	140
Actions and campaigns	144
Organizing strategies	145
Risk mapping	146
Body mapping	150
Top 10 tips for mobilizing the membership	152
Chapter 9: WCB and LTD claims	
Members' claims for WCB and LTD benefits	
WCB claims	158
WCB appeals	
Research assistance from stewards	163
Long-term disability benefits	164
Other benefits and financial support	
Return to work programs	
Duty to accommodate	168
HEU People with disAbilities committee	169
Top 10 tips for supporting WCB and LTD claims	170
Forms	172
OH&S steward form	174
Hazard report	175
Joint OH&S committee recommendation	176
Workplace inspection report	177
Incident investigation report	178
Workload incident report	179
Violent incident report	180
MSI early signs and symptoms report	181
Member OH&S survey	182
Joint OH&S committee self-evaluation	185
Contacts	186
Glossary	194
Index	202

If you're not sure where to find something, try the index at the back.





CHAPTER 1

10	Beginner's guide for HEU OH&S stewards
12	The three worker rights
13	HEU's safety philosophy
14	Legal duties of employers and workers
16	Introduction to the WCB
18	WCB Regulation
20	WCB courses and publications
21	Introduction to OHSAH
22	Duties of HEU OH&S stewards
26	CHAPTER OVERVIEW Top 10 tips for being a great OH&S steward

Beginner's guide

Beginner's guide for HEU OH&S stewards

Health care is the most dangerous sector for workers in B.C. Everywhere our members work – in hospitals, long term care facilities, treatment centres, in the community – HEU members are at risk. Our members become injured in many ways, whether from lifting patients, caring for patients who are prone to violence, exposure to toxic chemicals, or doing stressful work in stressful times.

According to the Workers' Compensation Board, one health care worker is injured every 74 minutes in B.C. In recent years, a record number of health care workers have been off the job due to injury or illness. Countless others have suffered work-related injury or illness but never made a claim.

This situation is unacceptable. There must be an end to the carnage in health care.

Throughout its history, the Hospital Employees' Union has worked hard to protect its members from injury and illness on the job. Most recently, the union worked to establish the joint Occupational Health and Safety Agency for Healthcare (OHSAH) and to have the provincial government allocate funds for health and safety initiatives that protect healthcare workers.

Still, our most important challenge remains the same: protecting our members through prevention. To prevent injury and illness, we need to make sure that our members know their rights and know how to reduce risks in the work they do. We also need to make sure that employers act on their responsibilities.

In B.C, one health care worker is injured every 74 minutes.



Safety is an employer responsibility

Health and safety is important to the union. But it is important to employers, too – and not just because of their responsibilities under the law.


Employers contribute to the Workers' Compensation Board according to how much the WCB must pay out to injured workers. In recent times, WCB claims have exceeded \$60 million per year for workers injured in hospitals and related work. Across the province, nearly 400,000 days of work are lost each year due to health care workers becoming injured or ill on the job.

Employers are paying the price – including higher and higher WCB rates – because of these injuries. With workers off the job, management must also cope with organizational problems to maintain a standard of care. It is in their best interests to prevent injuries and illness from occurring.

Advancing members' rights

The job of HEU health and safety stewards is to take the union's commitment to members' health and match it up with employers' obligation to provide a safe workplace.

FOR PEOPLE WITH SUCH A CONCERN
FOR THE BOTTOM LINE, WHY IS IT SO HARD FOR YOU
TO BELIEVE THAT PROVIDING A SAFE WORKPLACE
MAKES GOOD BUSINESS SENSE?



That's why the work of health and safety stewards is so important. The best way for us to protect our members is to prevent injury and illness. And the best prevention is having HEU stewards, every day, at union workplaces across the province, advancing our members' right to work without risk to our safety or our health.

The three worker rights

The law requires employers to protect workers from injury and illness. In B.C., these laws are built around three basic worker rights.

The right to know

Every worker has the right to know about all potential health and safety hazards in their work environment. Every employer has an obligation to provide the knowledge and training required. (See Section 115 of the Workers Compensation Act.)

The right to participate

Every worker has the right to participate in their workplace health and safety program through their representative on the joint OH&S committee. (See Sections 125 to 140 of the Workers Compensation Act.)

The right to refuse

Every worker has the obligation to refuse to carry out work that they believe could jeopardize their health and safety or that of co-workers, patients/clients or members of the public. (See WCB Regulation 3.12 and 3.13.)

SOMETIMES I THINK MY
CHANCES OF GETTING BETTER
MIGHT BE VASTLY IMPROVED
IF THOSE HELPING ME WERE
BETTER TREATED THEMSELVES.



HEU's safety philosophy

The Hospital Employees' Union has adopted the following philosophy in our approach to health and safety issues.

Prevention first

The most important part of health and safety is prevention. Injuries and illness must be stopped before they occur.

Quality health care

The quality of health care for patients and residents is directly related to the health and safety of health care workers.

Employer responsibility

Health care employers are responsible for creating safe and healthy working conditions.

Worker participation

HEU reps on joint OH&S committees are there to ensure that employers live up to their responsibilities. HEU stewards should play a role in all parts of workplace OH&S programs.

Worker rights

OH&S programs must be built upon the three worker rights set out by law: the right to know, the right to participate and the right to refuse.



EMPLOYER RESPONSIBILITY

Employers often try to blame accidents in unsafe workplaces on "careless" workers. They focus their prevention programs on getting workers to "think safety."

The law requires employers to make meaningful changes to workplaces and work processes.

HEU rejects health and safety measures that simply ask workers to "think safe."

Workers also have the

right to be protected

from discrimination.

This right is set out in

Part 3, Division 6,

Compensation Act.

of the Workers

Legal duties of employers and workers

The Workers Compensation Act explains that everyone has a role in ensuring that workplaces are safe. Specific responsibilities are set out in the Workers Compensation Act under *Division 3 – General Duties of Employers, Workers and Others* (Section 115 to 124). Generally, these duties are as follows.

Employers must:

- ensure the health and safety of all workers
- remove or correct any workplace hazards
- make sure that workers know about safety hazards they could be exposed to
- make sure that workers know their rights and duties
- · establish health and safety policies and programs
- provide protective equipment, keep it in good condition, and make sure workers use it
- provide information, training and supervision to ensure that workers do their jobs safely
- make a copy of the WCB Regulation available to all workers and post a notice so they know where to find it
- consult and cooperate with joint OH&S committees and union stewards, and
- cooperate with WCB representatives and any other person carrying out a duty under the Workers Compensation Act or Regulation.

Part 3, Division 4 (Sections 125 to 140) sets out employer responsibility for establishing and maintaining joint OH&S committees. This is discussed further in chapter 2.

Part 2, Division 5 (Section 54) sets out employer responsibility for notifying all work-related injuries and illness to the WCB within 72 hours of their occurrence.

Supervisors must:

- ensure the health and safety of all workers under their supervision
- understand and comply with the Workers Compensation Act and Regulation
- make sure that workers under their supervision know about hazards where they work
- consult and cooperate with the joint OH&S committee and union OH&S stewards, and
- cooperate with WCB representatives and any other person carrying out a duty under the Workers Compensation Act or Regulation.

Workers must:

- take reasonable care to protect their own safety and the safety of other people
- carry out their work using established safety procedures
- use protective equipment, when required
- work without joking around or otherwise acting unsafely
- work without being impaired by alcohol or drugs
- report safety concerns to supervisors or employers
- consult and cooperate with joint OH&S committees and union OH&S stewards, and
- cooperate with WCB representatives and any other person carrying out a duty under the Workers Compensation Act or Regulation.

Part 2, Division 5 (Section 53) sets out worker responsibility for reporting all work-related injuries and occupational disease to their employer.

WCB Regulation 3.12 and 3.13 set out the obligation for all workers to refuse to do work that is not safe. This is discussed further in chapter 7.

LEGAL DUTIES OF OTHERS

Division 3 of the Workers Compensation Act sets out the duties of other people, such as boards of directors, corporate officers, owners or contractors.

In particular, it states that all suppliers must make sure that equipment or products are safe and properly labelled and handled.

You will find the exact wording for these duties in WCB Regulation Part 1 - 4.



Introduction to the WCB

The Worker's Compensation Board provides compensation to workers who have become injured or ill because of their work. It also works to prevent injuries and illnesses.

The WCB is an independent body that works with government, employers, workers, and workers' compensation boards in other provinces. It collects fees from employers to cover its costs.

History of the WCB

Before the WCB was established in 1917, B.C. workers injured on the job had to deal directly with the employer on a case-by-case basis. Claims for compensation often ended up in court, and usually took years to resolve. At first, the court system generally favoured employers. Over time, however, the courts began to make employers pay more to their injured workers.

Through the creation of the WCB, a historic compromise was made. It was generally agreed that workers would give up the right to sue and, in return, they would be given immediate compensation if they were injured or became ill because of their work. The WCB began to focus on preventing injuries and illness.

Significant changes were made to the WCB Regulation in 1998 and to the Workers Compensation Act in 2002. The current Act and Regulation are outlined on pages 16 to 18 of this manual.

WCB goals

In addition to its role providing compensation to injured and ill workers, the WCB has a number of set goals, including:

- promoting a high standard of health and safety by employers and workers
- preventing work-related accidents, injuries and illness
- encouraging education on health and safety issues
- fostering cooperation between employers, workers and others
- promoting worker participation in OH&S programs

- supporting the rehabilitation and return to work of injured workers, and
- reducing the social and economic costs of worker injuries to improve the quality of life of all people.

WCB prevention department

WCB prevention officers and staff across B.C. are mandated to:

- work with employers, workers and unions on health and safety issues
- provide health and safety resources and training
- help establish workplace health and safety programs
- guide or perform inspections and investigations, and
- make orders to address health and safety concerns.

WCB officers can visit workplaces as part of a regular safety program, or because someone has made a complaint or asked for their help.

WCB orders

WCB officers can write orders to prevent workplace injuries or illness (see Division 12 of the Workers Compensation Act). In general, this includes the authority to order that:

- standards be established, action be taken or tests be conducted
- information be provided or posted
- equipment be provided or serviced
- reports or records be submitted
- work be stopped or work areas be shut down, or
- "any other thing that the WCB considers necessary for the prevention of work related accidents, injuries and illnesses."

The WCB has the legal authority to impose penalties against employers who do not follow standards or comply with orders.

THE UNION CAN APPEAL WCB SAFETY DECISIONS

The WCB has a process for workers who disagree with the decision of a WCB officer. For example, if workers believe that an order is necessary, but a WCB officer decides not to make one, a request for a review can be made under Section 96.2 of the Workers Compensation Act.

Contact information for

WCB offices across B.C.

is provided on page

192. If necessary, you

can call anonymously to

report workplace safety

need to give your name.

concerns. You do not

WCB Regulation

WCB rules that protect the health and safety of workers in B.C. are written out in the Workers Compensation Act and the Occupational Health and Safety Regulation (commonly known as the WCB Regulation). An excerpt from the Act and the Regulation come together in a set of four books.

HEU OH&S stewards should have a copy of the WCB Regulation or have easy access to one at all times. If necessary, bring copies to meetings with management, or on inspections or accident investigations. The employer is responsible for supplying a copy in the workplace. Stewards can also purchase a copy directly from Crown Publications (see page 192).

The Act and Regulation include four books.

Bring copies of the WCB Regulation to joint OH&S committee meetings and, if necessary, on inspections or investigations.

Index and User Guide

The user guide explains in plain language how to read the Act and Regulation. The index covers all three of the other books.

Workers Compensation Act

This first book begins with an excerpt from the Workers Compensation Act (which is also available on its own). It covers topics such as:

- definitions of important words
 (for example, a workplace is broadly defined as "any place
 where a worker is or is likely to be engaged in any work
 and includes any vessel, vehicle or mobile equipment used
 by a worker in work")
- compensation to workers (or their families)
- the basic rights and responsibilities of all workers and employers, and
- rules for accident investigations.

Parts 1 to 4 - Core Requirements

The first four parts of the Regulation cover most general information for workers and workplaces, including:

- rules for safety committees, safety programs, and workplace inspections
- the requirement that workers refuse unsafe work, and
- general safety requirements, such as
 - buildings and equipment (4.1 to 4.12)
 - emergency preparedness (4.13 to 4.18)
 - working alone (4.21 to 4.23)
 - violence in the workplace (4.27 to 4.31)
 - ergonomics (4.46 to 4.53)
 - lighting (4.64 to 4.69), and
 - air quality (4.70 to 4.83).

Parts 5 to 19 – General Hazard Requirements

This second book sets out requirements for general hazards found in many workplaces. Some that might apply to HEU workplaces include:

- chemical and biological substances (Part 5)
- biohazardous materials (Part 6.33)
- noise, vibration, radiation and temperature (Part 7), and
- personal protective clothing and equipment (Part 8).

Parts 20 to 33 – Industry/Activity Specific Requirements

The third book sets out requirements for particular industries. While there is no one section for health care, some sections might apply to some HEU workplaces. Part 30, for example, sets out specific requirements for laboratories.

New First Aid Regulation

In March 2004, a new Occupational First Aid regulation will come into effect. It sets out employer responsibility for first aid coverage, including conducting a risk assessment and providing each workplace with appropriate equipment, supplies, facilities, attendants and services.

THE WCB IN PLAIN LANGUAGE

You don't need a legal background to understand most of the Workers Compensation Act or the WCB Regulation. They are written to be understood by lay people – specifically, OH&S stewards and union reps on joint OH&S committees.

If you need help understanding the WCB Regulation, call the WCB Prevention Information Line (see page 192). HEU servicing representatives and the OH&S department at the provincial office can also help.

WCB courses and publications

The Workers' Compensation Board of B.C. has been considered a leader in safety training and one of the best publishers of workplace safety materials in North America.

Worksafe safety training

WCB partners with colleges, school districts and others to offer Worksafe education courses, such as:

- recognizing and controlling hazards
- investigating and controlling sprains and strains
- providing safety management training for supervisors, and
- preventing workplace violence.

Courses are always changing. Call the WCB to find out more.

Publications, videos and forms

HEU stewards can order WCB brochures, booklets, videos, posters and forms. Some are available for download from the WCB website; others must be purchased through an outside agency.

You can call to get a copy of the current publications catalogue, or download one from the WCB website. Contact information is provided on page 192.



WWW.WORKSAFEBC.COM

Some publications and

forms are available for

download from the

WCB's website.



Introduction to OHSAH

OHSAH is the Occupational Health & Safety Agency for Healthcare in B.C. It was created in 1998 in bargaining between HEU and other healthcare unions with HEABC (health care employers).

OHSAH is overseen by a board that has an equal number of union and management representatives.

The purpose of OHSAH is to:

 work with all members of the health care community to develop guidelines and programs designed to promote better health and safety practices and safe early return-towork

• promote pilot programs and facilitate the sharing of best practices, and

 develop new measures to assess the effectiveness of programs and innovations in this area.

OHSAH offers training to joint OH&S committees at no cost. These courses help union and management committee representatives to learn their roles and responsibilities and to make their committees function effectively. This training also

helps committee members to become familiar
with OH&S programs and the Workers Compensation Act and
WCB Regulation. Finally, it helps improve committee
involvement in workplace investigations and inspections.

HEU stewards should insist that joint OH&S committees take advantage of OHSAH training. To contact OHSAH, see page 191.

OHSAH training courses teach union and management committee reps to work effectively.

WOW. I DIDN'T THINK
I'D FIND MYSELF BACK AT
SCHOOL, TO SAY NOTHING
OF GETTING PAID TO
DO IT!

OURSE

CHAPTER 1 BEGINNER'S GUIDE

21

Duties of HEU OH&S stewards

Deciding to become a union steward is a big step for any person. For some of us, speaking in public is not easy, especially in front of our employers. For others, finding the time is a challenge. For many of us, English is not our first language, and being a steward takes extra effort.

The work can be challenging, but it is also very rewarding. The actions of HEU OH&S stewards across B.C. protect members' health – even save their lives.

These are some of the duties involved.

Notify provincial office

Once elected or appointed, let the provincial office know who you are and how to reach you. Use the form on page 174.

Represent HEU on the joint OH&S committee

OH&S stewards represent HEU members at joint health and safety committee meetings with the employer. Joint OH&S committees meet regularly (at least once a month) to address workplace safety concerns. The work of HEU representatives on joint OH&S committees is discussed in detail in chapter 2.

Attend health and safety training

Find out about training offered by HEU. Insist that your joint OH&S committee participate in training offered by OHSAH. Consider taking WCB safety courses.

Act on members' safety concerns

OH&S stewards work on safety issues as they arise. Depending on the issue, this may involve working with a supervisor or the employer to fix the problem, filing a hazard report, bringing the issue to the joint OH&S committee, using the grievance procedure in the collective agreement, or organizing a campaign.

Communicate with members

Union work happens from the ground up. HEU OH&S stewards make sure that front line workers know what is going on, and bring their concerns to management, union leadership, and others. Some methods used by stewards include:

- speaking informally with members
- making reports at regular union meetings
- organizing meetings or workshops to address OH&S issues
- posting minutes, notices and posters
- including OH&S material in newsletters, or
- sending out memos or e-mail.

Build safety awareness

HEU stewards receive safety information and updates from the WCB, OHSAH, and HEU local and provincial offices. Stewards also gather information from newspapers or other sources on

their own. Stewards get this information to members by handing out pamphlets or booklets, photocopying information pages,

putting up posters or notices, handing out pins or showing videos. It is up to each steward – or union caucus – to decide how to best get information out to members.





ACT! DON'T JUST REACT.

It is important that OH&S stewards take the lead on health and safety issues. Don't wait for an accident to happen. And don't wait to react to employer proposals. Be the first to take action!



WHEN TO CALL FOR BACKUP

Call your servicing rep or provincial office if:

- there is a serious safety concern and you need help
- HEU members are refusing unsafe work
- a steward is being harassed, intimidated or treated unfairly
- the employer appeals an order or a penalty of the WCB, or asks for a variance, or
- you are not sure about your rights or responsibilities as an HEU OH&S steward.

Organize members to act on their concerns

The employer and the union have many health and safety responsibilities. But it is important for workers to know that they have the right and responsibility to protect their own health and safety and that of their fellow workers.

In meetings, notices, or new worker orientations, HEU stewards should promote member awareness and action on health and safety issues.

Get backup on serious health and safety concerns

OH&S stewards are part of HEU locals. Serious concerns may require union support. The chief shop steward should be involved as soon as possible, and you may need to contact your servicing representative. Staff at the OH&S department at provincial office are also there to help. A WCB officer may also need to become involved. Check with the union about whom to involve.

Participate in inspections and investigations

Inspections and investigations are employer responsibilities, but OH&S stewards have a right and responsibility to be equal participants. These duties are discussed in chapters 5 and 6.

CASE STUDY

Claire works as a clerk in the central supply department. Near her work station is an open basin of Cidex, which used to sterilize surgical instruments. Claire can sometimes smell the chemical odour from her desk.

Claire began to have headaches, eye irritation and difficulty breathing. She talked to her union OH&S steward about her symptoms. The HEU steward investigated the work area and researched Cidex. She found out that because Cidex is toxic, the sterilization process for the surgical instruments should be done in a room with local exhaust ventilation.

Claire had always believed that her employer would not knowingly expose her to a hazardous situation. She learned that workers must depend on their own intuition and actions, and not on the "experts," to ensure workplace safety.

Conduct new member orientations

It is management's responsibility to ensure that every new worker receives an appropriate orientation before they start their job. Stewards should do their own orientation for new HEU members.

Mobilize members with health and safety campaigns

By organizing HEU members, stewards ensure that union involvement in health and safety is bigger than one committee meeting or helping one injured worker. This helps advance the union's goals in a number of ways. Tools for organizing the membership are discussed in chapter 8.

Advocate for injured or ill members

Members may need stewards to advocate for them when they have been injured or become ill on the job. They may need help processing WCB or LTD claims. This is discussed in chapter 9.

Liaise with WCB officers

WCB officers visit workplaces as part of regular programs or when they have been called to respond to a safety concern or accident. Make sure WCB officers know who you are, and that you are actively involved in health and safety at your workplace. Get to know your WCB officer by asking them to attend a joint OH&S committee meeting and speak on a particular topic.

Arrange for backup from an alternate steward

Every steward needs an alternate to take their place if they cannot attend a committee meeting or other duty, or if they will be away from work or on holiday. Make sure your alternate has the information and resources they need. Follow up with them on what you missed.

Train new stewards

Encourage HEU members to become OH&S stewards, and mentor them to do their jobs effectively. Stewards' work is easier and more effective when there are many to share the load.

character. b. nearing of a word, phrase, or to process of statin. The act of making one's intentions.

UNION CAUCUS

When union members or stewards at a workplace meet together as a group, it's called a "union caucus." Steward caucus meetings can be informal – such as meeting for lunch – or formal, such as calling for a break in a joint committee meeting so that HEU stewards can "caucus" together.



Tips for being a great OH&S steward

1. Know your rights.

• Learn about the rights of workers and union OH&S representatives set out in the Workers Compensation Act.

2. Learn about health and safety.

- Talk to other HEU OH&S stewards.
- Read safety publications and bulletins.
- Get training through HEU, OHSAH or the B.C. Federation of Labour.

3. Show up for all meetings and obligations.

- Show your commitment by never missing meetings, inspections, investigations, training or other duties.
- Make sure you have an alternate to go when you can't.

4. Act! Don't just react.

- Take the lead on safety initiatives.
- Don't wait for an accident, and don't wait to react to employer proposals.

5. Talk to members.

- Make sure everyone knows you are an OH&S steward.
 Wear your OH&S steward pin while you are at work.
- Encourage co-workers to call you and make sure they know how to reach you.
- Act on all member concerns as soon as you can.

6. Talk to the union.

- Keep others informed about your work, including the union steward caucus at your workplace, your chief shop steward, your local, your local servicing rep, and the OH&S department at HEU provincial office.
- Consider sharing your concerns and victories by calling the editors of your local HEU newsletter or *The Guardian*.

7. Talk to our allies in the labour movement.

• Get to know the health and safety stewards for other unions in your workplace, such as BCNU, HSA or BCGEU. Learn about each other's concerns and work on common goals.

8. Educate and mobilize the membership.

- Choose tools that will work best at your workplace.
- Post minutes or put up posters. Hold meetings or show videos. Organize campaigns, distribute buttons or stickers.
- Adapt ideas to suit your needs.

9. Delegate.

- Train members to act on health and safety issues when they arise.
- Train new stewards to join your caucus.
- Ask members if they have interests or skills that could help, such as making posters or interpreting the employer's financial statements.
- Ask for help when you need it.

10. Don't back down.

- Keep working on problems until they are solved.
- Ask other stewards, your HEU local, or your servicing representative for help. If necessary, call the WCB.



CHAPTER 2

30	Joint OH&S committees
31	Committee duties
32	Employer supports to the committee
34	Committee set-up
35	Terms of reference
36	Selecting union reps
37	Co-chairs
38	Agendas and minutes
40	Resolving issues
41	Committee recommendations
42	Union strategies for committee meetings
46	CHAPTER OVERVIEW Top 10 tips for being a great committee rep

OH&S committees

Joint OH&S committees

Workers have the right to participate in decisions about health and safety at their workplace. HEU members do this through their stewards' participation at joint OH&S committee meetings with the employer.

Joint OH&S committees are one of the most important ways for the union to ensure that the employers are meeting their health and safety responsibilities. The union's right to participate in health and safety through OH&S committees is written into WCB legislation and HEU collective agreements.

In general, HEU stewards use joint OH&S committees to monitor their employer's safety program and make sure that the employer responds to members' concerns.



Committee duties

Section 130 of the Workers Compensation Act sets out a joint committee's duty to:

- jointly develop terms of reference for the committee
- identify situations that may be unsafe or unhealthy and advise on how to address them
- address concerns and complaints related to the health and safety of workers
- consult with workers and the employer on improvements to health and safety
- make recommendations to the employer and workers
- make recommendations to the employer on education and training
- advise the employer on programs and policies
- monitor the effectiveness of employer training, programs and policies
- advise the employer about changes in the workplace that may affect health and safety, and
- ensure that accident investigations and regular inspections are carried out.

To fulfil these duties, the committee may need to participate in activities beyond those listed in Section 130. For example, a workplace facing concerns over the use of toxic chemicals may require that the committee be involved in research, worker surveys, consultation with experts and worker training strategies. HEU representatives should consider the duties listed in Section 130 to be a minimum.

COMMITTEE ORIENTATION AND TRAINING

The Workers
Compensation Act
encourages the
education of employers,
workers and others
regarding occupational
health and safety.

It is reasonable for new committees to receive general orientation and training regarding committee functioning, the WCB Regulation, and general health and safety concerns.

Committee members are also entitled to paid time for educational leave (see next page).



Employer supports to the committee

The employer is required to provide basic support and services so that the committee can function properly. These duties should be written into the committee's terms of reference.

Paid time for committee work

Sections 134 and 135 of the Workers Compensation Act state that prepare for and attend meetings and other committee functions.

Paid time for educational leave

eight hours of paid education leave each year to attend health and safety courses, such as OHSAH training or courses approved by the WCB. Section 135 sets out that committee members can pass this paid leave to another committee member or an alternate. Employers are required to pay for tuition and expenses.

HEU collective agreements require an additional eight hours of education leave for union representatives during their first year on the joint OH&S committee.

Administrative support to the committee

The Workers Compensation Act sets out the employer's committee. In particular, Section 136 states that the employer must provide:

- meeting space
- equipment, and
- clerical support.

the employer must give committee reps reasonable paid time away from work to perform their duties. This includes time to

Each member of the joint OH&S committee is entitled to at least

responsibility to provide administrative support to the

CLEARLY? BEING PREPARED -

GREAT ATTENDANCE AT YOUR MEETINGS-BY SETTING GOALS? COMMUNICATING WHAT'S YOUR SECRET?

HOW DOYOU MANAGE TO GET SUCH

• known or reasonably foreseeable health or safety hazards

• known experiences and safe practices of similar industries, and

The employer must also provide information about:

• orders, penalties or prosecutions related to health and safety at the workplace.

Posting information

Under Section 138 of the Act, the employer must post:

- names and work locations of the committee members
- minutes of the last three joint committee meetings, and
- any WCB orders it has received in the past year.

Records

As part of its safety program, upon request the employer must provide records of:

- worker and supervisor training
- inspections (including corrective actions taken)
- investigations of accidents (or near misses)
- hazard reports
- equipment inspection and maintenance logbooks
- statistics on the frequency and severity of incidents.

This information must be provided to union committee representatives and kept for at least two years.


committee is entitled to eight hours of OH&S training per year, paid by the employer.

Under the Workers

Compensation Act,

each member of a joint





The WCB has a

reference guide and

OH&S committees. This

neutral guide may be

helpful for reaching

agreement with the

for purchasing WCB

on page 192.

materials is provided

employer. Information

workbook for joint



Division 4 of the Workers Compensation Act sets out the following general requirements for joint OH&S committees.

- Employers with 20 or more regular workers must set up a joint committee.
- Employers with 10 to 19 workers must have a worker designated as the health and safety representative.
- The WCB can order additional committees.

- the worker representatives and the other selected by the employer representatives.
- Employer representatives should be those who act as managers at the workplace covered by the committee.
- Union representatives must be chosen by unions.

regular staff members, including four from HEU. Of the three houses, two are their own, even though none of them are qualified to do so. No one is surprised when one of Edwin's co-workers slipped and fell because of a loose stair board that had been poorly hammered into place.

An HEU member at another group home told Edwin that the WCB Regulation and HEU collective agreement require employers to set up joint OH&S committees. Edwin downloaded a copy of the Regulation. He found out that, even though the staff is small, he and his co-workers have the right to appoint a representative to meet with the employer in place of a joint OH&S committee. The staff appointed Edwin to be their representative. With the help of a WCB officer, Edwin met with the employer and worked out the facility's first

- - Committees must have at least four members.
 - At least half must be worker representatives.
 - The committee must have two co-chairs, one selected by

CASE STUDY

Edwin works as a care aide in a community care group home. There are 10 badly in need of repair. Some of the staff have been doing minor repairs on

formal safety program, including a plan to begin building repairs.

Terms of reference

A committee's terms of reference is its written agreement on how the committee will function. It might include:

- purpose of the committee
- duties and functions of the committee and its members
- membership representation and selection procedures, including a provision for alternates to attend
- key roles (co-chairs, minute-taker)
- terms of office (length of time members will serve)
- frequency, time and place of meetings
- quorum (minimum attendance to pass motions)
- decision-making or dispute resolution processes
- regular agenda items
- format for minutes
- provisions for calling special meetings, and
- visitor participation.

New committees should begin to address health and safety issues as soon as possible. Don't get stuck on the terms of reference - this could be an employer tactic to stop the committee from talking about safety concerns. If necessary, limit the time that the committee spends talking about the terms of reference at each meeting, and then move on to other business.

JUANITA AND PARM ARE THE CO-CHAIRS. NELSON IS THE RECORDER, AND I MAKE THE COFFEE. AT RISK OF BEING A LITTLE OBVIOUS, WE PLAY THE "KEY ROLES."



THE UNION'S

FULL UNION

REPRESENTATION

There is no maximum

number of committee

members. Make sure

committee reps to cover

all members. Consider:

there are enough

the number of

· the seriousness of

hazard concerns

the number of unions

representation for all

departments and

shifts.

or worker groups, and

employees

Selecting union reps

Union members decide who will represent them on joint OH&S committees. Under Section 128 of the Workers Compensation Act:

- worker reps must be selected from workers at the workplace who do not exercise managerial functions
- if the workers do not select their own reps, the employer must assign them, and
- the employer or union can ask for advice from the WCB.

If HEU is the only union, OH&S reps are elected in the same way as other union stewards; they can also be appointed at any time.

If HEU is not the only union, it is important that the unions reach an agreement on their own, choosing committee reps according to their own criteria, such as the number of workers represented by each union, or the degree of hazard faced by workers. Not all unions need to be represented, but all workers should be fully informed by the selected representatives.

Any member can serve as an OH&S steward. No special experience or skills are required. However, some skills can be particular helpful to the steward team, such as:

- commitment to attend meetings and report to members
- assertiveness in speaking about safety and members' rights
- negotiating and conflict resolution skills
- meeting skills, such as chairing or minute-taking
- special skills, such as reading financial statements and budgets, analyzing statistics, writing proposals or using computers
- sensitivity to the needs of members who are women, people with disabilities, racial minority members, lesbian and gay, or First Nations members, and
- personal integrity that earns the respect of HEU members, stewards of other unions, and the employer, even if they don't always agree.

Co-chairs

All joint OH&S committees should have two co-chairs: one chosen by management representatives on the committee and one chosen by the worker representatives.

In some workplaces, worker representatives are all HEU members. In others, several unions may have committee representatives. The worker representatives will have to decide amongst themselves who will serve as co-chair.

Serving as a co-chair requires more commitment than other committee members. Committee co-chairs:

- prepare and distribute the agenda
- ensure that worker committee reps (or their alternates) will attend
- consult with union members, committee reps, and other union reps (if appropriate) before the meeting
- chair the meeting with an unbiased viewpoint (allowing other HEU reps to argue the union's position)
- keep the meeting moving by following the agenda and staying on topic
- arrange education (in consultation with the committee), which may include health and safety videos, guest speakers, or training sessions from equipment suppliers
- make sure that accurate and clear minutes are taken and posted, and
- forward recommendations to the employer.



ACTIVE CO-CHAIRS AT ALL TIMES

It is not in the union's best interest to use rotating chairs. There should always be an active co-chair representing workers. The worker and management co-chair should work together to fulfil duties, not take turns.

Any member can serve

as an OH&S steward.

No experience or

special skills are

required.

Agendas

Agendas should be distributed and posted before joint OH&S committee meetings so that everyone can prepare in advance.

Agendas should:

- state the date, place and start/end time of the meeting
- name people who are expect to attend
- identify formal roles (co-chairs, minute taker)
- outline topics to be discussed, in order, such as:

OH&S Joint Committee

Tuesday, March 14, 2004 1 to 3:30 p.m. • Boardroom

Co-chairs: Maria (HEU) and Jenny Jones (Manager, Plant Services)

AGENDA

- 1:00 1. Call to order: Introduce alternates and guests, approve agenda and roles.
 - 2. Approve minutes from February meeting.
 - 3. Inspections: Receive report, discuss yearly evaluation of inspection process.
 - 4. Lab spill: Follow-up and recommendations.
- 2:30 5. Break: Beverages and WCB video.
- 3:00 6. Hear complaint about violent patient, discuss recommendations.
 - 7. WHMIS Conference: choose two committee members to attend.
 - 8. Other business
- 3:30 9. Closing: Evaluate meeting, set next date.

- introduction of new members
- approval of previous minutes
- employer submission of injuries (location, types, causes) and statistics (accidents, near-misses, illnesses, WCB claims initiated, etc.)
- status of recent committee recommendations
- reports from inspection and investigation teams
- safety program review
- "other business" (new issues brought to the committee's attention), and
- confirmation of the next meeting time and place.

Special agenda features might include:

- a number or letter system for regular agenda items
- a dating system to indicate when the issue was originally raised
- a start time for each item on the agenda, or
- the name of a member responsible for a particular agenda item.

Minutes

Minutes make clear to everyone – workers, the employer, the union, the WCB – what has been agreed and what is left to do.

In general, good minutes include:

- names of people at the meeting and those absent
- headings that match the agenda, with a brief summary of the discussion on each item
- clear description of decisions or actions required, and
- if necessary, a record of who voted in favour or against a committee decision.

Minutes should reflect the main points of discussion. If the committee cannot agree about an issue, the minutes should show the main points of disagreement. All decisions should be recorded in the minutes.

HEU stewards should insist that the minutes be action-oriented: that they clearly state what is to be done, by whom, by what date. The item should then be added to the next agenda for follow-up.

Finally, minutes should be posted for all members to read as soon as possible following the meeting. Copies should also be sent to parties named for specific actions to be taken. The employer must keep minutes for at least two years, and give them to the union or the WCB upon request.

There is little use in minutes that detail what was said, but don't mention what is to be done about it. Use action-oriented minutes.

OH&S Joint Committee Minutes March 14, 2004 • Page 2

Lab spill: Follow-up and recommendations.

Committee discussed the spill in the 4D research lab storage room in January. Investigation report was discussed and accepted by the committee.

Kim (lab supervisor) reported that the shipping supervisor couldn't find the existing procedures for moving chemicals from shipping to the lab. General disagreement about what should be in the procedures. Management reps requested time to locate the procedures. Union reps felt the issue could not wait.

A subcommittee was established. Kim and Maria will meet with the shipping supervisor and staff who handle the chemicals. Kim will write and post draft procedures by Friday noon, and will also consult the WCB. The committee will review the procedures at the April meeting.

Kim and Maria to consult others.
Kim to post new procedures by Friday, consult the WCB, and report to the next meeting.

Chair to put item on next agenda.



ORGANIZE!

As an OH&S steward,
you can begin to
organize members
around issues as soon
as they arise – don't
wait until the employer
has refused to act.
Consult the
membership, find out
what they have to say.
Bring the power of
many voices with you
when you sit down
with the employer.

Resolving issues

Health and safety issues are usually resolved on the floor as they arise. Workers solve problems on their own or with a supervisor. If they cannot agree, members can call their OH&S steward for help. If the problem is still not resolved, and it is urgent, the steward can contact a WCB officer. If it is not urgent, the problem should be sent to the joint OH&S committee for a recommendation.

Most issues brought to the committee will be resolved through general discussion. These basic problem-solving steps help to keep discussion moving forward.

- Step 1. Identify and define the problem.
- Step 2. Discuss the cause of the problem.
- Step 3. Brainstorm solutions.
- Step 4. Decide on action to be taken.

If the committee cannot agree about a matter of health or safety, a co-chair of the committee may report this to the WCB. The board may then investigate and try to solve the problem.

CASE STUDY

A joint OH&S committee noticed a high number of kitchen accidents. Some felt that body mechanics and work layout were the obvious problem, but the committee agreed to give staff a questionnaire asking for their input.

According to workers, the biggest problem was too much work and not enough time. Morale was also very low. Staff requested simple changes – gloves that fit, a radio to listen to during their shift, and extra time to complete tasks. They wanted a coordinator who would listen to what they had to say. Staff also complained about specific days and hours of work. Statistics showed that people who worked five days straight were getting tired and injured by the fifth day.

A new coordinator adjusted schedules, including fixing an awkward shift so that staff who were parents could take their kids to and from school. Morale improved, and workers began to take a leadership role in health and safety. The number of time-loss incidents dropped from seven a year to one.

Committee recommendations

While many issues can be resolved through general discussion, some serious concerns may require formal recommendations. Section 132 and 133 of the Workers Compensation Act set out a formal process for committee recommendations to the employer.

1. The committee makes a recommendation.

The committee works on the problem and comes up with a recommendation that is agreeable to everyone.

Recommendations that require employer action are written out and given to the employer. If the committee cannot reach

agreement on a safety issue, union reps should consider asking the WCB for advice or, if necessary, intervention.

2. The employer responds in writing.

The employer has 21 days to write back to the committee. It can:

- agree with the recommendation
- ask for more time to respond to the recommendation, or
- explain why it does not agree with the recommendation.

3. If necessary, the WCB is contacted.

If the committee is not satisfied with the employer's explanation, and cannot resolve the dispute, a co-chair may report this to the WCB. The WCB may then investigate and order an employer response. The committee should use a standard form for making formal requests to the employer. This form is provided on page 176.



Union strategies for committee meetings

The committee is not there to serve the employer's agenda – it is an equal meeting of the employer and the workers. The following strategies may help HEU stewards to promote a union agenda at joint OH&S meetings.

Make sure all HEU stewards attend every meeting

Attend all meetings or arrange for an alternate to go in your place. The union co-chair should help to make sure that HEU is fully represented at every committee meeting.

Consult each other and the membership

HEU stewards do not sit on the committee as individuals, but as representatives of the union. Positions taken by stewards should reflect HEU policy and the wishes of all members at the workplace.

Be prepared

Prepare for meetings by collecting evidence about the issues to be discussed. Gather reports or statistics, take photographs, draw maps, get statements from people, etc. Learn the basics about identifying and eliminating hazards. Be prepared to take the lead – don't wait to react to the employer's agenda.

Sit together at meetings

HEU stewards should sit together at committee meetings so as to easily talk to each other. If necessary, the union can call for a caucus. Stewards can then meet alone to set the union's position.

Set goals

Work with each other and the membership to develop short and long term union goals. Make sure that the joint OH&S committee has its own short and long term goals. Conduct evaluations of your success at least once a year.

Focus on health and safety

The purpose of OH&S meetings is to talk about health and safety. When employers are not serious about health and safety, they may find ways to distract the committee from its job. Don't discuss issues that are not about health and safety, and don't get stuck on matters of process. Stick to the point and be persistent.

Build support among allies

It is critical that workers stand together on health and safety issues. Don't let one member stand alone on an issue that affects everyone. Work with HEU members and other union members (or non-unionized co-workers) at your workplace.

HEU representatives on joint OH&S committees may want to meet with representatives of BCNU, HSA, BCGEU or other unions to discuss mutual concerns and build support for each other's proposals.

That said, HEU stewards should always make sure that members' health and safety issues are given first priority.

CASE STUDY

Kory and Kim were excited, but a bit nervous, to attend their first joint OH&S meeting as HEU representatives. Members from two other unions quickly welcomed them and gave them helpful advice.

Over the next few meetings Kory and Kim became familiar with the committee and their jobs as stewards. But there never seemed to be enough time to deal with the issues that they felt were important. The other unions were working very hard to force the employer to act on a serious problem affecting their members. The concerns affecting HEU members were not being heard. Kory and Kim did not feel comfortable asking the other unions to set their problem aside to deal with HEU's concerns.

Kory and Kim called their local servicing rep for advice. They found out that they could use the HEU collective agreement to insist on a separate committee just for HEU issues. They continued to attend the other joint OH&S committee so that they could work in solidarity with stewards from the other unions.



NO DIVIDE AND CONQUER

Don't allow employer representatives to isolate or blame one member or steward. At meetings, back each other up as much as you can. Caucus with other union reps if you disagree. Reject any employer attempt to turn one union against another.

Press the employer

to ensure that the

time to address all

items on the agenda.

Make sure that new

concerns are heard.

health and safety

committee has enough

Be firm and consistent

HEU stewards establish their power by acting with commitment and integrity. That means being prepared for meetings and following up on commitments. It means speaking up during meetings, making specific demands with clear time frames, and not backing down. It means showing the employer that HEU stewards will act on an issue until it is resolved.

The union's goal is to establish a working relationship with management to improve the health and safety of HEU members. Stewards may not always be able to be friendly with management to accomplish this goal. By acting respectfully, but forcefully, stewards can work with management to accomplish union goals.

Get it in writing

Don't leave the discussion of an issue until an action has been agreed. Once there is agreement, write down all of the specific details, including who will do what and by what date. Have this noted in the minutes or written up in a separate letter.

For actions requiring a response from management, write a formal recommendation.

Lobby for good management representatives

It is in the union's best interests that the employer choose good representatives. Ask the employer to send reps who:

- are knowledgeable about the workplace
- have the authority to make change, and
- are likely to attend most meetings.

Limit employer "advisors"

"Technical advisors" or "special advisors" should be invited only by agreement of the whole committee. Advisors who often attend meetings should be made committee members. This is important because these advisors can be very knowledgeable about health and safety at the workplace and therefore dominate meetings. It is important that they be balanced with an equal number of union reps.

Get training

Advance the union's training goals at every opportunity.

- Insist that the joint committee receive OHSAH training on effective committee functioning.
- Set aside time at each meeting for education, such as talks from suppliers, WCB officers, or safety experts.
- Make sure that all union reps receive at least eight hours of training per year.
- Request that the employer provide appropriate training for health and safety concerns brought to the committee.

Conduct evaluations

From time to time, HEU stewards should meet to assess whether the steward team is meeting its goals. The joint OH&S committee should also conduct self-evaluations. A sample committee self-evaluation form is provided on page 183.

If necessary, get help from the WCB

If the committee is at an impasse, and cannot agree on the problem or how to solve it, union stewards can ask the WCB for advice or, if necessary, intervention.

PROTECTION FROM DISCRIMINATION

Under the Workers Compensation Act, employers cannot take action against workers exercising a right covered by the WCB.

For example, if a worker complains about a matter of safety, the employer cannot reduce her work hours, demote her, or transfer her to another department.

HEU stewards who feel they are being treated unfairly because they are stewards should contact their local or HEU provincial office.

Don't be intimidated

often designed to try

to make you passive,

friendly environment.

too aggressive, or

to create a false,

by management

tactics. They are



Tips for being a great committee rep

1. Hold the employer to its responsibilities.

• It is the employer's responsibility to ensure that the committee has the resources it needs to meet regularly and function effectively. Make sure your employer is meeting its obligations.

2. Fill all worker seats on the committee.

- At least half of the committee must be worker representatives. Fill all worker vacancies immediately.
- Make sure there are enough members to cover all areas.

3. Know your duties.

• Duties of joint OH&S committee reps range from consulting workers to advising management. Learn about your duties and be prepared to act.

4. Attend every meeting.

- Show your commitment by never missing a meeting.
- Make sure an alternate attends when you can't. Prepare the alternate in advance and ask them what you missed. Review the minutes of any meetings you did not attend.

5. Get training.

- Insist that the committee take OHSAH training to help it function effectively.
- Be sure to receive the eight hours of training you are entitled to each year.

6. Select a strong co-chair.

• Worker representatives should choose a co-chair with strong leadership skills. Excellent co-chairs consult union reps before meetings, chair with an unbiased viewpoint (allowing HEU reps to argue the union's position), and are always organized and on time. They represent the union well, but have the employer's respect.

7. Insist on thorough agendas and minutes.

- Ensure that detailed agendas are distributed well in advance.
- Insist that minutes indicate who will do what, by when.
- Ensure that minutes from the last three meetings are posted where members can see them.

8. Put it in writing.

- Note all committee decisions in the minutes.
- Make formal written recommendations to the employer.

9. Act until the issue is resolved.

- Keep notes about outstanding issues, and bring them up until they are resolved.
- Mobilize the membership in support of union concerns.
- If necessary, call the WCB.

10. Conduct evaluations.

- Evaluate yourself as a committee rep. Are you fulfilling your duties?
- Evaluate yourselves as a steward team. Are you meeting your goals?
- Have the joint committee evaluate itself. Are you an effective committee? Are you improving workers' health and safety?



CHAPTER 3

50	Safety programs
52	Program requirements
54	Safety policy statements
55	Work procedures
56	Training and supervision
58	Records and statistics
60	First aid services and equipment
61	Program review
63	CHAPTER OVERVIEW Top 10 tips for monitoring a safety program

Safety programs

Employers' overall safety programs

Safety programs ensure that employers make a long-term commitment to workplace safety. Too often employers are simply reactive – they respond to accidents that have already happened, or to hazards that have already been identified by workers. Safety programs reflect a broader, long-term commitment to continually improve workplace safety.

For example, let's say a joint OH&S committee is approached by a group of employees in a particular department who complain of frequent repetitive strain injuries. The committee works with the department supervisor to develop a musculoskeletal injury prevention program. Over the next six months, these injuries are reduced by one half and everyone celebrates the effectiveness of the program. But, a year and a half later, the same employees complain again about a number of new repetitive strain problems.

This is a common story. Committees can respond to concerns one at a time, but real prevention requires long term commitment. Workers and supervisors must be committed to changing work processes, monitoring the effectiveness of these changes, and constantly looking for new, safer ways for workers to do their jobs. They cannot lose interest just because there hasn't been an accident.

No one can predict the future. But a good prevention program will eliminate as much risk as possible.

Some people think that because there is a joint OH&S committee, the employer has met the requirement for a safety program. That's not true. Under the WCB Regulation, all employers with 20 or more workers must have a formal occupational health and safety program. Employers with fewer than 20 workers are required to have an informal program, and can also be ordered by the WCB to implement a more formal OH&S program.

It is the employer's responsibility to clearly set out who is responsible for the program's coordination, implementation, enforcement and evaluation. There should be regular management meetings and meetings

Safety programs are an employer responsibility

with supervisors to review and evaluate the program.


Safety programs are an employer responsibility. But it is the responsibility of joint OH&S committees to make sure that the employer meets its safety obligations. The committee can advise the employer on the kinds of safety concerns that should be included in the program.

The committee should also monitor the program and evaluate its effectiveness.

A good prevention program is based on the employer's commitment to risk identification, assessment and control.

It should not rely on worker complaints or injuries to identify problems, or "worker responsibility" to control them.





Employers with 20 or

more workers are

The joint OH&S

evaluation.

required to set up a

committee provides

advice, feedback and

formal safety program.

Program requirements

Safety programs vary according to each facility's mission and goals. However, there are basic requirements for all workplace safety programs. These are set out in WCB Regulation 3.3; depending on the workplace, othe sections may also apply.

At a minimum, safety programs must include:

- a written policy statement
- a joint OH&S committee (see chapter 2)
- regular workplace inspections (see chapter 5)
- accident investigations (see chapter 6)
- written work procedures
- training and supervision
- management meetings to review OH&S issues, and
- · records and statistics.

Depending on the workplace, programs might also include:

- hazardous materials procedures (WHMIS) (see chapter 4)
- monitoring of workplace exposures
- health monitoring (such as regular hearing tests)
- first aid policies, procedures and equipment, and
- annual reviews.

Some HEU workplaces may also have special programs to address unique health and safety concerns, such as:

- ergonomics programs
- violence prevention programs
- back injury prevention programs, or
- workload safety programs.

These specialized programs are discussed in chapter 4.


SUNVALLEY CARE CENTRE SAFETY PROGRAM SUMMARY

As of July 1, 2004, there are ten components to the OH&S Program at Sunvalley. Elements of the program are regularly reviewed by the OH&S joint committee and the Sunvalley management committee. There will be a full program review in January 2005.

- 1. OH&S policy statement
- posted in the lunchroom
- 2. Joint OH&S committee
- meets the first Tuesday of each month
- co-chairs are Amy Tang (HEU) and John Lau (human resources)
- 3. Work procedures
 - posted in work areas
 - copies in binder at the central office
- managed by Sara Myles (East Wing)
- 4. OH&S training
- OH&S committee receives OHSAH training
- worker training approved by supervisors or submitted to OH&S committee
- 5. New worker orientations
- conducted by supervisor on first day of work
- 6. WHMIS (hazardous materials) program
 - See WHMIS bulletin board (lunchroom).
- Contact: Jean Lowry (operations)

- 7. First aid and accident reporting
- Visit (or call) ER; identify yourself as a hospital employee.
- All incidents reports forwarded to OH&S committee
- 8. Back injury prevention program
- Currently implementing January 2004 recommendations.
- Managed by Sara Myles (East Wing)
- 9. Return to work program
- John Lau is return to work coordinator.
- Return to Work committee advises on specific cases.
- 10. Violence prevention program
- New draft guidelines posted.
- Staff training to be complete by September 1st.
- Contact: Sue West (West Wing)

For more information, contact joint OH&S committee co-chairs Amy Tang (HEU) and John Lau (human resources).



WCB resources can help an employer to set up a safety program. They can also be used by HEU stewards on the OH&S committee to help monitor the employer's program responsibilities.

Safety policy statements

The first step in developing a safety program is to write out a safety policy. The policy statement should be written (and reviewed on a regular basis) in consultation with the joint OH&S committee. It should be provided to new employees and posted where supervisors and workers can see it.

Policy statements should include:

- a safety mission statement
- safety objectives
- a summary of the components of the safety program
- the authority and duties of staff responsible for overseeing the program
- · expectations of
 - manager
 - supervisors
 - employees
- expectations of residents, patients, clients or visitors
- program review and evaluation.

I'M SORRY, BUT PUTTING UP
A COUPLE OF "REMEMBER TO LIFT
USING YOUR LEGS" POSTERS IS
IS NOT A COMPREHENSIVE WORKPLACE SAFETY STRATEGY....



Work procedures

Workers are more likely to perform their jobs safely if there are standard procedures posted in their work area. Every workplace will have different needs. It is up to the employer to determine those needs, create the procedures, and update them as necessary.

Procedures that might be posted in a health care setting include

- lifting patients
- storing hazardous chemicals
- working alone
- preventing violence
- disposing of chemicals, or
- reporting and treating a needlestick injury.

Written work procedures should be reviewed when a job change occurs, new equipment is introduced, or following an accident or near-accident.

It is not difficult to create written work procedures. While it is helpful to do outside research or talk to health and safety experts, it is not necessary to wait for this to happen. Supervisors can talk to workers and supervisors, write a draft policy, and then get feedback. The WCB prevention division can help.

should ensure that the employer has posted all appropriate work procedures.

The OH&S committee

SAMPLE PROCEDURE

SUNVALLEY CARE CENTRE

STORAGE ROOM LIFTING PROCEDURE

- Test the load.
- Clear the area.
- Avoid lifting from below knee level.
- Orient your body for ease of movement.
- Find your balance.
- Bend your knees not your back.
- Hold the load close.
- Lift slowly and smoothly.
- Pivot with your feet not your back.
- Push a load don't pull it.

Don't carry a load that is too heavy! Find another solution: use a cart or dolly, empty the container part way, get help to share the load, or call the building manager to borrow mechanical lifting equipment.

Once you have a back injury, the risk of re-injury is four times greater.

When drafting safety

employers should be

encouraged to include

workers' obligation to

refuse unsafe work.

policy statements,

Training and supervision

It is management's responsibility to ensure that every new worker receives an appropriate orientation before they start their job. It is also the employer's responsibility to make sure that workers are properly trained to do required tasks safely.

New worker orientation

- room, safety equipment, fire exits, posted policies, etc.
- responsibilities as a worker

• review of possible hazards.

HEU stewards should do their own orientation, including:

- ensuring that they have received a copy of the collective agreement and the HEU Constitution and Bylaws, and that they understanding their safety rights and responsibilities
- introduction to other OH&S stewards and committee reps, including from other unions, and
- ensuring that they understand their rights the right to know, the right to participate, and the right to refuse

Supervisors should give new workers an orientation that emphasizes safety. This might include:

- a tour of the facility's safety features, such as first aid
- introduction to supervisors and clear understanding of who to talk to about safety concerns
- orientation to the OH&S safety policy and their
- location of personal safety equipment, such as gloves, aprons or hearing protection
- procedure for doing their job safely, including demonstration, if necessary

unsafe work (as discussed on page 12).

Training

Employers are responsible for training workers to do their jobs safely. Safety programs should include a training policy that includes:

- a policy on who is to receive education and training, and when it is to be received
- a policy of providing new education every time there is a change in job duties or a change in equipment
- a system for providing workers with updates and refresher courses
- supervisor training in risk identification, assessment and control
- training for those responsible for equipment purchasing and facility design, and
- training for the joint OH&S committee.

The WCB recommends that management keep a record of worker training and review it periodically to ensure that training requirements have been met.

Disputes about training (or who should pay if outside training is required), should be discussed by the OH&S joint committee. A WCB officer may also be able to help.

Supervision

It is the supervisor's job to ensure that workers follow safe procedures. Supervisor's responsibilities can include:

- new worker orientations
- formal inspections and accident investigations
- informal daily inspections
- enforcement of safe practices (such as using protective equipment), and
- job instruction and demonstrations, or provision for outside training.

WORKERS MUST KNOW THEIR LIMITS

Workers are sometimes asked to do work they are not trained for. Or they might do tasks beyond the scope of their job because they want to impress the boss or their co-workers, or because they don't want to admit that they don't have the right training. This can be especially true with young workers. Going beyond the scope of one's job and training can easily lead to accidents.

THE UNION'S

UNION SAFETY

ORIENTATIONS

HEU OH&S stewards

should review safety

members, even if the

employer has already

given them a safety

orientation.

issues with new

Records and statistics

Employers must keep accurate health and safety records and make these available to the joint OH&S committee; upon request, the employer must also provide them to unions and the WCB. These records should include:

- incident reports
- first aid records
- reports of near-misses
- accident investigations
- workplace inspections
- · training records, and
- payroll records showing days lost due to illness or workrelated injuries.

Records and statistics help the employer and the joint OH&S

committee to:

neaning of a word,

ntry. 2. The act or

net: a definition of

ng or significance. 3a.

- diagnose trends or unusual conditions
- identify work areas or tasks at higher risk
- set prevention activities
- determine if controls are working and goals are being met.

For example, records can be used to generate statistics to show:

- total number of incidents or injuries over a specific period
- total and average number of days lost
- the frequency or severity of particular injuries or illnesses, or
- average cost per injury or illness.

The most common and important source for statistics are incident reports. The employer should give monthly summary reports to the committee at each joint OH&S committee meeting. Annual reports should be provided once a year.

WCB tools

The WCB provides information for calculating statistics in the *Joint OH&S Committee Reference Guide and Workbook*. The WCB also provides on-line tools for collecting data and generating reports.

CASE STUDY

Jerry and Victor represent HEU laundry workers on the OH&S joint committee. For years, many members in their area had complained of back strain and a few had suffered back injuries. The employer posted a new lifting procedure for heavy loads. Jerry and Victor wanted a number of changes to deal with the minor aches and pains that too often led to serious back problems.

Jerry and Victor began to collect records to support their concern. They started a campaign to get all members to report every incident, from minor twinges to muscle aches. Workers receiving physiotherapy and massage began to make WCB claims to cover these costs. On a regular inspection, Jerry noted work practices that could cause back strain. Victor reviewed training records and took note of those who had received training on safe lifting.

Jerry and Victor presented this information to the next joint OH&S committee meeting. The employer representatives agreed that the evidence showed a need for thorough change. The committee made a recommendation to the employer that included training, new equipment and a new staff person.

The committee evaluated the changes a year later. It found that back incidents had been cut by half, WCB claims for back-related therapies had been reduced by 40 per cent, and overall sick days were down 15 per cent.

The employer should give monthly summary reports of injuries and illnesses to the committee at each joint OH&S committee meeting.

book or a safety inspection report.
Statistics analyze records in a meaningful way, such as the total number of injuries in a department, or the average number of days

lost to back injuries.

RECORDS AND

Records are written

statements or reports,

such as a first aid log

STATISTICS

character. b

one's intentions.

THE UNION'S POSITION

JUST SAY NO TO SAFETY AWARDS

HEU members should object to employer safety awards for workers who remain accident-free for a set period of time.

Awards allow the employer to shift their safety responsibilities onto the shoulders of workers. They create a climate where injured workers are blamed and become isolated.

First aid services and equipment

Under the WCB Regulation, all workplaces must have first aid equipment. In some cases, there may also be a need for a first aid room set aside for the treatment of workers. Some health care facilities can use existing treatment rooms (such as the ER) as the workers' first aid area. Special guidelines must be followed.

In general, the first aid component of the safety program should include:

- a procedure for when, where and how to report for first aid
- a clear description of first aid services
- a plan for communicating first aid services to workers, and
- a system for keeping records and communicating incidents to the joint OH&S committee.



Program review

An OH&S review (also called an audit) is an evaluation of the effectiveness of a workplace safety program. The review provides a positive way to identify goals and set deadlines for improvements. It should be done by the employer in consultation with the joint OH&S committee.

In general, annual reviews allow the employer and the committee to:

- assess the OH&S program
- recognize achievements
- identify problems, and
- recommend what should be done, by whom, when.

There is no right way to do a review – each workplace will have different needs and resources. One sample process is to:

- appoint a person or subcommittee to conduct the review
- gather background documents (including policies, reports, statistics and minutes)
- survey and/or interview staff and management
- consult outside sources (such as the WCB or similar organizations)
- conduct an in-depth workplace inspection
- prepare a report, including recommendations and an action plan
- have the committee discuss the report and finalize the action plan, and
- follow up on the report at a specified date.

Audits may also be conducted by the WCB. For example, as part of a WCB effort to reduce injuries in health care, officers audited health care facilities across B.C. They found that the basic components of a general safety program were often absent. These audits led to recommendations and orders by the WCB.

If the employer refuses to conduct an audit of its entire safety program, union stewards may choose to request a review of particular parts of the program that are most urgent.

The union can also ask the WCB to intervene. In some cases, the WCB may conduct its own audit.



Tips for monitoring a safety program

1. Learn the components of a safety program.

• Review areas of the Workers Compensation Act and WCB Regulation that might apply to your workplace.

2. Insist that the employer take responsibility.

- Worker reps on joint OH&S committees can offer advice and feedback, but it is the employer who must act.
- Do not allow the employer to avoid responsibility by delegating tasks to worker committee reps.

4. Ensure that program responsibility is clear.

- Make sure that the employer clearly sets out who is responsible for managing the safety program and its various components.
- Make sure the employer instructs supervisors of their duties under the program.

3. Promote the safety program.

- Make sure that the safety program information is posted where it will be seen by members and supervisors.
- Make a reference to the safety program policy statement when speaking at the joint OH&S committee, and in documentation and recommendations to the employer.

5. Review posted procedures.

• Follow up on posted policies and procedures. Are they useful to HEU members? Are they easy to access? Do they need to be updated?

Conduct new member orientations.

• Review safety issues with new members, even if the employer has already given them a safety orientation.

7. Analyze records and statistics.

- Make sure that at least one member of the union OH&S steward team is capable of conducting a detailed analysis of employer records and statistics.
- If necessary, ask the WCB for give you resources or show you how to review records and calculate statistics.

8. Protect the privacy of injured and ill workers.

• The WCB Regulation allows union representatives to access first aid records. Committee reps should respect this right by treating confidential information with extreme caution.

9. Look at long term safety.

- Force the employer to look beyond current incidents and concerns.
- Make sure the employer has long term safety goals.

10. Evaluate the program.

- Insist that the employer regularly review its own program at least once a year.
- Actively involve the joint OH&S committee in yearly reviews.
- If necessary, ask the WCB to step in.



CHAPTER 4

66	Special programs found in HEU workplaces
68	WHMIS
70	Biological hazards
72	Musculoskeletal injuries
74	Workload
76	Violence
78	Critical incident stress management
79	Program evaluation
80	CHAPTER OVERVIEW Top 10 tips for special prevention programs

Special programs

Special programs found in HEU workplaces

Employer safety programs reflect a commitment to the general health and safety of workers. In the health care sector, specialized programs are also required.

Provisions for special programs are included in HEU collective agreements. Where there is no contract language, members can call on the joint OH&S committee to recommend a program to the employer.

This chapter reviews common programs found at HEU workplaces.

SIR... I THINK
OUR WORKPLACE INJURIES
COULD BE REDUCED WITH
NEW AND INNOVATIVE
SAFETY PROG—

NOT NOW!
I'M TRYING TO THINK OF
NEW AND INNOVATIVE
WAYS TO BLAME THE
WORKERS FOR OUR
ACCIDENT RATES....

Program basics

By their nature, special programs are tailored to meet the needs of individual workplaces, even individual departments or workers on their own. A good program may include the following steps.

Step 1: Consult

- assign a person or committee to oversee the program
- gather initial background information
- consult workers about what should be investigated

Step 2: Investigate

- gather detailed records and statistics
- survey workers about their perceptions and experiences
- gather external resources, such as WCB or OHSAH, or consult other workplaces

Step 3: Draft

- ensure that it states the employer's commitment
- make sure it clearly defines roles and responsibilities
- include draft policies and procedures, training, etc.
- review the draft program with workers, supervisors, management and the union
- get feedback from the WCB, OHSAH or another agency

Step 4: Implement

- advertise the program widely
- implement in stages
- slow down or make adjustments as required

Step 5: Evaluate and update

- evaluate the effectiveness of the program
- update the program as required



Union representatives should be included in all elements of a program, from design through implementation and evaluation.



WHMIS

The Workplace Hazardous Materials Information System (WHMIS) is a federal program to provide information about hazardous materials used in the workplace.

Under WHMIS, workers have the right to know about the products they use, including:

- identity what it is
- hazards how it can cause harm, and
- precautions how workers can protect themselves.

The goal of WHMIS is to reduce injury and disease by giving workers information. This is done in three ways:

- WHMIS labels (basic information, found directly on the container)
- MSDS Material Safety Data Sheets (technical information, posted in the work area), and
- WHMIS training for workers.

Under WHMIS regulations, employers must:

- assign someone to be responsible for WHMIS
- establish an inventory of products controlled by WHMIS
- ensure that WHMIS labels (or their equivalent) are on all controlled products
- make MSDS easily available to workers
- identify and evaluate hazards associated with the products at their particular workplace
- establish controls to reduce risks, such as
 - substitution with a less hazardous product
- engineering controls such as ventilation
- administrative controls such as work procedures
- personal protective equipment

- integrate WHMIS controls into the overall safety program
- review emergency procedures (first aid, spill control and firefighting) with the controlled products in mind
- provide WHMIS education and training for workers
- evaluate workers' understanding and provide further training as required, and
- evaluate WHMIS materials and the WHMIS program on an annual basis.

HEU OH&S stewards monitor the effectiveness of the employer's WHMIS program through the joint OH&S committee.

CASE STUDY

Staff at a group home complained that the bathroom disinfectant cleaner supplied by the employer was too strong and that they found the vapours noxious.

The employer switched to another brand, but the staff didn't find the new cleaning product any better. They reported the same runny noses and watery eyes as before. One HEU member said she experienced nausea and headaches, adding that they were getting worse each time.

The HEU OH&S steward at the group home insisted that the employer get its supplier to put proper WHMIS labels put on the new disinfectant. She also told the employer she wanted to see the MSDS information sheet required by WHMIS. She found out that the new product had much the same risks as the previous product, and that the symptoms experienced by staff were consistent with its use.

The joint OH&S committee reviewed the problem. Committee reps felt that all of the cleaning products supplied by the employer were much stronger than the group home needed. They wrote a formal recommendation asking the employer to change brands.

In the end, the employer found a new supplier specializing in cleaning products that were not toxic to users or the environment. The products were slightly more expensive, but improved worker safety and morale made the employer glad to have made the switch.

Detailed information about chemical and biological hazards can be found in Parts 5 and 6 of the WCB Regulation.

The Regulation sets out specific requirements for assessing, controlling and monitoring workers' exposure.

HEU OH&S stewards
who require assistance
interpreting these
detailed parts of the WCB
Regulation should
contact the WCB, their
servicing representative,
or HEU provincial office.

The WCB provides all

materials required to

evaluate WHMIS

implement, monitor and

programs. See page 192

for contact information.

Biological hazards

By nature of their job, health care workers often become exposed to biological hazards that can threaten their health. Some examples include:

- antibiotic resistance bacteria (VRE, MRSA)
- chicken pox
- measles
- hepatitis
- infection
- lice
- HIV/AIDS
- ringworm
- scabies
- staphylococcus, and
- tuberculosis.

Detailed information about assessing, controlling and monitoring workers' exposure to biological hazards is set out in WCB Regulation Parts 5 and 6.

In particular, Part 6 sets out the following requirements.

Exposure control plan

WCB Regulation 6.34 requires that the employer establish an exposure control plan if workers may be exposed to a biohazardous material (for example, if workers may be exposed to blood or body fluids).

Risk identification

Section 6.35 requires that the employer maintain a list of all job classifications and identify the tasks within each job that may have potential for exposure.

Control procedures

Section 6.36 requires that the employer:

- establish engineering and work practice controls that eliminate or minimize the risk of exposure
- ensure that personal protective equipment is available and used
- ensure that housekeeping practices keep the workplace clean and free from spills;
- ensure that contaminated laundry is isolated, bagged and handled as little as possible, and
- ensure that a system of universal precautions is implemented.

Labels and identification

Section 6.37 obliges the employer to meet labelling standards. Section 6.37(4) specifies that contaminated or possibly contaminated laundry or waste may be exempt if the materials are handled using universal precautions and an alternate form of hazard identification (for example, distinctive coloured bagging).

Education and training

Section 6.38 states that, as with other hazard-specific safety programs, the employer must train workers about the biological hazards program, including appropriate procedures.

Records

Section 6.41 requires that the employer keep a record of all workers who are exposed to biohazardous or potentially biohazardous material while on the job. The employer is also required to keep a record of all worker education and training sessions on the topic.

CHAPTER 4 SPECIAL PROGRAMS



USE THE COLLECTIVE AGREEMENT

HEU collective
agreements oblige
employers to take
reasonable precautions
to limit the spread of
infectious disease,
including in-service
seminars and free
vaccinations.

The WCB provides

health hazards.

See page 192 for

contact information.

resources for dealing

with some biological

Musculoskeletal injuries

75 per cent of these are musculoskeletal injuries.

WCB defines musculoskeletal injury (MSI) as an injury or disorder of the muscles, tendons, joints, nerves, blood vessels or related soft tissue, including sprain, strain or inflammation. MSIs are often caused by routine tasks, such as lifting, pulling, carrying, reaching or repeating the same movements over and over.

The WCB Regulation sets out specific requirements for MSI prevention in sections 4.46 to 4.53, which includes a detailed list

OHSAH MSI program implementation

Healthcare in B.C. (OHSAH) provides information and resources to health care facilities across the province.

At the request of employers and unions, OHSAH developed an implementation guide for MSI programs. The guide sets out employers' obligations under the WCB Regulation, and provides resources that can be adapted to individual workplaces. OHSAH can also provide ergonomics consultations or education around ergonomics issues. See page 191 for contact information.

By far, the greatest risk of musculoskeletal injury to health

For that reason, it is critical that OH&S stewards ensure that the employer meet its obligation to reduce risk in patient transfers. OHSAH provides a Safe Patient & Resident Handling booklet for workers and Reference Guidelines for Safe Patient Handling that may be useful to employers, union OH&S stewards and joint OH&S committees.

Health care workers have the highest rate of injury in B.C. Nearly

of employer responsibilities and risk factors to be considered.

As noted earlier, the Occupational Health and Safety Agency for

Patient handling

care workers comes from repositioning and moving patients.

Because of the enormous risk to HEU members, campaigns to improve work procedures and obtain lifting devices are often a source of union campaigns. Information about organizing workers around safety issues is provided in chapter 8.

Reporting MSI symptoms

While MSIs are the most common type of injury in the health care sector, they are also the most difficult to identify. Members who make WCB claims for musculoskeletal injuries often have difficulty proving their claim. This is because MSIs usually come about gradually, rather than from one particular incident.

That's why reporting early signs and symptoms is so important. The form on page 180 should be provided to any member who complains of even the slightest ache or twinge. Copies should be given to the employer and kept with first aid records. Members should continue to submit these forms for as long as they experience discomfort.

I GATHER MANAGEMENT HASN'T

RESPONDED TO OUR REQUESTS FOR

PROPER SEATING ...

The WCB provides resources for dealing with some MSI hazards.

The WCB can also provide ergonomists to help with MSI-related concerns.

See page 192 for contact information.





In HEU collective

agreements negotiated

in 2001, the employer

and union agreed to

eliminate all unsafe

manual lifting.

Use the collective

patient handling.

agreement to improve

Workload

THE UNION'S POSITION

Employers may want to focus workload studies on "time and motion." This 19th century tool breaks jobs into minutes and tasks in an attempt to "improve efficiency" i.e. increase workload. The focus of the union is workload as it relates to health and safety. The union should not allow the employer to increase workload just because there has not been an injury.

Too often in recent years, injuries and illness in HEU workplaces have been caused by members who feel pressured to do too much, too fast, without enough staff or with inadequate work breaks.

HEU collective agreements authorize the joint OH&S committee to:

- receive complaints regarding workload that are safety related
- investigate such complaints
- define the problem
- make recommendations for a solution.

The collective agreements also sets out the employer's responsibility to advise the committee within 21 days what steps have been taken to resolve the problem. If HEU is not satisfied with the employer's response, it may refer the matter to an appointed industry troubleshooter for a written recommendation.

The following circumstances should be considered to determine whether workload has become a safety hazard:

- overtime is increasing
- breaks are being missed
- coverage is not being provided when staff are absent or on breaks
- shifts are ending with work not completed
- extra staff is being brought in an emergency basis
- injuries, sick time, WCB and LTD have increased
- staffing ratios have not increased with the number of beds filled, number of meals served, loads of laundry done, etc.
- workers are complaining of stress and fatigue, and
- morale and job satisfaction have declined.

Statistics can help provide the basis for a workload program. Ask for before-and-after breakdowns on the above data.

In considering workload safety programs, the joint OH&S committee should:

- gather information through:
 - membership surveys, interviews or risk mapping
 - incident and inspection reports and statistics
 - staffing rates, including:
 - back-up staffing for vacation, illness or other leave
 - casual call-in
 - overtime
- assess the problem
- recommend interim controls, such as:
 - reorganization of work routines
 - reprioritizing of work tasks
- recommend long term solutions, such as:
 - increased staff
 - deleted tasks
 - mechanical aids.

CASE STUDY

May Ling took pride in her work and usually had no trouble completing her tasks. An organizational change at her workplace led to an increase in her duties, which were now timed. Over time, the strain on May Ling became almost unbearable. She considered taking time off, but was worried there would be even more work when she returned. Her supervisor was sympathetic, but said there was nothing he could do to change the new organizational structure.

May Ling talked to her steward, and he talked to other members in the area. Many shared May Ling's stress. They felt they were not consulted about the changes, and that there were better ways to get the same results.

The joint OH&S determined that the organizational changes were causing a health and safety concern in May Ling's area. The committee recommended that management ease back on some of the changes until it had a chance to review the problem and make appropriate adjustments.

WORKLOAD CAMPAIGNS

For ideas around mounting a union campaign to deal with workload issues, check out chapter 8.

Keep the following tips in mind:

- start in a small area
- create a visible activity that will involve all members
- start step one in the grievance procedure
- prompt an investigation by the health and safety committee
- be sure to do the investigation on the employer's time!

Violence

Violence in the health care sector has been increasingly acknowledged in recent years. The WCB now requires that employers determine whether there is a risk of violence to workers. Where there is a risk, employers must develop and implement a workplace violence prevention program. In general, section 4.27 to 4.31 sets out that the employer must:

- conduct patient risk assessments
- create policies and procedures to eliminate risk
- inform workers about risks they may face
- train workers to recognize and respond to problems
- appropriately respond to violent incidents, including reporting, investigation, and corrective action.

Violence prevention is also set out in HEU collective agreements:

When the Employer is aware that a patient/resident has a history of aggressive behaviour, the Employer will make such information available to the employee. Upon admission or transfer the Employer will make every reasonable effort to identify the potential for aggressive behaviour. In-service and/or instruction in caring for the aggressive patient/resident and on how to respond to patient's/ resident's aggressive behaviour will be provided by the Employer.... The Employer shall make every reasonable effort to ensure that sufficient staff are present when any treatment or care is provided to such patients/residents.

The first part of this contract language begins with "When the employer is aware..." Through the joint OH&S committee, HEU stewards should ensure that the employer carries out a proper investigation of each new patient, resident or client to determine whether there is any violence in their history. The WCB Regulation can be used to enforce the employer's obligation to prevent health and safety problems from arising.

statistics, health care workers represent only

According to WCB

five percent of the workforce, but make up 40 per cent of violence

Preventing Violence

related claims.

No stre

in Health Care

Five steps to an effective pregram

The WCB created a violence resource just for health care workers.

See the Contacts section to get a copy.

Depending on the workplace, violence programs might include:

- assessment of risk factors, such as:
 - history of violent or criminal behaviour
 - substance abuse or reaction to medications
 - depression, fear, paranoia or confusion
 - seizures or post-seizure states
 - suicide plans
- policies and procedures, such as:
 - increased staff
 - · emergency response teams
 - security personnel, searches, alarm systems, emergency codes, or patient isolation and restraint
- training, such as:
 - recognizing the potential for violence
 - controlling a violent incident
 - using reasonable self-defence
 - refusing unsafe work
- responses, such as:
 - reporting incidents or threats
 - involving the police
 - support for psychological or emotional abuse, and
 - critical incident stress management.

CASE STUDY

Meena is a care aide at an extended care facility. She often heard racial slurs and threatening language from patients. Management asked her to ignore it, attributing the patients' behaviour to old age and psychological problems. Meena also noticed an increase in family complaints since staff on her shift was cut back. When a angry family member threatened to "knock your black head off" if his father didn't get better care, Meena realized this was not an empty threat. Meena felt alone, increasingly stressed and eventually took sick time.

The HEU OH&S steward heard what happened and called Meena. She used an incident report to start an OH&S committee investigation into violence at the facility. Just a few months later, a violence prevention program was in place.



neaning of a word, ntry. 2. The act or ig or significance. 3a, net: a definition of

VIOLENCE

According to the WCB, violence is an act or attempted act by a person other than a worker (such as patients, residents or visitors) to use force that can cause injury. This includes threatening statements or behaviour that gives a worker reasonable cause to believe they are at risk.

Critical incident stress management

It is not uncommon for health care workers to experience or witness critical incidents as part of their job. For example:

- aggression, violence, abuse or rape
- suicide or attempted suicide
- incidents involving multiple casualties
- closeness to patients going through trauma
- the injury or death of a child, or
- events that attract excessive media interest.

Critical incident stress occurs when these incidents occur beyond a person's ability to cope with them. CIS affects people differently, and may occur during an incident or minutes, even years, later.


Cumulative stress may develop slowly in response to repeated exposures to stresses such as critical incidents. Post-traumatic stress disorder may set in. WCB claims for PTSD in the B.C. health care sector have doubled in recent years. CIS and PTSD cases are expected to continue to increase due to the changing nature of patient populations in B.C., and concerns such as the nursing shortage and the increase of new staff in high-risk critical care areas

The WCB and some collective agreements have mandated that the employer provide support systems for employees and Critical Incident Stress Management (CISM) programs are now being launched in health care facilities. OHSAH is also developing information and resources for health care workplaces. Workplace EAP programs may also be of help.

Program evaluation

Evaluation is an essential part of any good program. Of course, evaluation should be tailored to the unique identity of a program, and to the varying needs of the workplace and HEU members. That said, there are some basic queries that can be used to build an evaluation.

- Has the program reduced injuries and illnesses?
- Do members know about the program?
- Have members received resources or training? Has the training included demonstrations and practice sessions?
- Do members know how to identify the hazards addressed by the program? Do they know how to reduce risk? Do they know how to report unsafe conditions?
- Have members been reporting information about the program? If not, why?
- Do members feel they have been consulted? If information was gathered from the members, have the results been communicated to members?
- Is it clear who is in charge of the program? Do workers, supervisors and managers understand their role?
- Is information about the program posted?
- Are policies or procedures about the program posted? Are they easy to read and understand? Are they detailed enough?
- Has the program been integrated into regular inspections? Have issues raised in the program been considered in investigations?



LET HEU MEMBERS BE THE JUDGE

It is not unusual for employers to call a safety initiative a success even though most HEU members never even knew about it. Evaluation of special programs should include a questionnaire specifically written for HEU members. Find out whether they think the program is working.

Work provides basic information on getting a program started.

The WCB pamphlet

Coping with Critical

Incident Stress at



Tips for special prevention programs

1. Talk to HEU members.

• Make sure HEU members are informed and involved.

2. Build on existing programs.

• Were programs implemented and then forgotten? Check to see whether policies and procedures are in place, training is being conducted, and that the program has been recently evaluated.

3. Start new programs.

 OH&S stewards often provide the impetus required for the joint OH&S committee and/or the employer to start a program. If you see a need, act on it.

4. Use the collective agreement.

- Check collective agreements for language regarding special programs and employer obligations.
- If you see areas for improvement, forward your concerns to the HEU bargaining committee.

5. Delegate program responsibility among your steward team.

- It may be hard for every steward to know a lot about many different programs. Assign monitoring duties among your committee members according to your experience and interest.
- Get the training you need to be effective in the program area assigned to you.

6. Work with the WCB, OHSAH and other agencies.

- Agencies such as the WCB and OHSAH, or Health Canada (which administers WHMIS), have resources to help design and implement programs.
- Sign up with agencies to receive updates and bulletins related to your program.
- If the employer is not meeting the needs of the program, involve the WCB.

7. Work with other unions.

 Most of the programs reviewed in this chapter pose serious concerns for members of other unions. For example, talk to HSA members about working together on WHMIS concerns. Talk to BCNU members about violence. Talk to CUPE or BCGEU members about ergonomics. Back each other up.

8. Keep records.

 Remember that the records and statistics you compile may be used to promote a program, revise a program to make it more effective, or help an HEU member with their WCB or LTD claim. Keep records in order, and pass them on to your successor when you finish your term.

9. Communicate with the union.

- Let your HEU local know what you're doing.
- Inform HEU provincial office of your successes and failures.
- Ask your local newsletter or *The Guardian* about running a story on your program.
- Ask for help when you need it.

10. Evaluate and update the program.

• Make sure that the program is evaluated at least once a year, and that it is improved whenever required.



CHAPTER 5

84	Workplace inspections
86	Employer role
87	OH&S steward role
88	What to look for
90	Hazard ratings
92	Hazard controls
95	The WCB Regulation for specific hazards
96	Inspection procedure
98	Inspection checklists
100	CHAPTER OVERVIEW Top 10 tips for a great inspection

Inspections

Workplace inspections


Workplace inspections prevent accidents. Inspections should be done regularly, even when there have been no accidents or complaints.

Inspections should also be done when there are changes in the workplace, such as:

- redesign or renovation of work areas
- staff changes
- new procedures or schedule changes, and
- new equipment or changes to old equipment.

Finally, inspections should be done if there are problems, such as:

- workers who are not properly trained
- supervisors who do not enforce safe procedures
- safety equipment that is not used properly, or
- excessive workload that has led to workers taking shortcuts or other risks.



Types of inspections

There are several kinds of workplace inspections.

Informal inspections

Informal inspections include daily and ongoing checks of equipment and work practices. This type of inspection is built into the regular work day or work week. It is extremely important.

Regular planned inspections

Regular planned inspections are required by the WCB. They should be done at least once a month by a supervisor and at least one union health and safety steward. The joint OH&S committee must ensure that regular inspections are carried out. (See Section 130 of the Workers Compensation Act and Section 3.8 of the WCB Regulation.)

Equipment inspections

Some tools and equipment may require regular inspection as instructed by the manufacturer, because of standards (such as the CSA) or laws (such as the Fire Code). For some items, such as stretchers and their wheels, the joint OH&S committee should set inspection schedules. (See Section 3.6 of the WCB Regulation.)

Special inspections

Special inspections must be made when there is an equipment malfunction or an accident.

WCB official inspections

Official inspections by WCB officers can occur as part of a regular program, because a complaint has been made, or because of an accident. (See Sections 178 to 186 of the Workers Compensation Act.) Union stewards can call the WCB and request an official inspection (see *WCB Contacts* on page 192).

Regular inspections should be conducted at least once a month, in all work areas.



Scheduling regular inspections is the employer's responsibility. It is the union OH&S steward's job to make sure they actually happen.

Employer role

Employers are required to conduct workplace inspections as part of their overall safety programs. The general requirements for workplace inspections are set out in Sections 178 to 186 of the Workers Compensation Act and Section 3.5 to 3.8 of the WCB Regulation.

To ensure well-planned inspections, employers should:

- clearly assign overall responsibility for inspections
- set out specific guidelines for when particular areas will be inspected
- implement a thorough planning process, including reviewing records (accidents, committee minutes, etc.), creating floorplans or risk maps (noting hazards, past accidents), and creating inspection checklists
- ensure that members of the inspection team are properly trained and knowledgeable about work areas
- clearly assign specific tasks, including conducting, reporting, distributing, correcting and follow-up
- provide inspection report forms and hazard report forms
- provide inspection equipment (similar to the equipment used in investigations, listed on page 114)
- set out procedures for special inspections (equipment malfunction, accident, report of unsafe conditions, etc.)
- show management commitment by being involved in the inspection process and quickly responding to reported hazards
- set out a clear process for sending inspection information to the OH&S committee
- keep long term, easily accessible inspection records.

OH&S steward role

Inspections give OH&S stewards an important opportunity to participate in the health and safety of HEU members.

Union participation in workplace inspections is set out in Section 3.8 of the WCB Regulation. Section 182 of the Workers Compensation Act sets out the guidelines for union representation on inspections conducted by WCB officers.

Union involvement in inspections is not just a formality. People talk more freely about safety-related problems with someone they know and trust. OH&S stewards have a unique knowledge of:

- workers' roles and responsibilities
- workplace procedures
- · equipment and machinery, and
- working conditions at the facility.

With the information learned on an inspection, stewards can:

- be aware of rising concerns
- keep members and the union informed
- inform joint OH&S committee members about safety concerns
- monitor progress toward goals, and
- if necessary, liaise with the WCB.



What to look for

Inspections are about looking for hazards. In general, there are two types of hazards: health hazards and safety hazards. Sometimes the two overlap.

TALK TO HEU MEMBERS

Some of the worst
hazards are the ones
you can't see on a
walkthrough inspection.
Talking to workers can
reveal hazards that are
causing chronic illness,
stress, repetitive strain,
or common injuries.

Health hazards

Health hazards generally include any condition or substance that will cause or enhance an illness. Health hazards can cause acute illness (exposure is so high that even though it is only short-term, the health effects are immediately detected) or chronic illness (this develops over a longer period of time as a result of low-level exposures, and symptoms do not necessarily become apparent for years).

Health hazards are generally divided into five categories.

- **Ergonomic hazards** health hazards that arise from poor design of the work process or environment (for example, tendonitis due to poor equipment design).
- **Chemical hazards** illness caused by exposure to toxic gases, liquid or solids (for example, acute asthma as a result of exposure to glutaraldehyde, or cancer as a result of exposure to formaldehyde).
- **Biological hazards** health hazards that exist with exposure to bacteria, viruses, fungi or parasites (for example, hepatitis C as a result of being poked with an exposed needle stick).
- **Physical hazards** hazards that are caused by physical energy sources (for example, cancer caused by radiation, or hearing loss caused by excessive noise).
- **Psychosocial hazards** hazards that arise from work organization and certain physical conditions (for example, insomnia due to shiftwork, or stress due to workload).

Safety hazards

Safety hazards are hazards that may lead to a workplace accident. They may cause an accident on their own or in combination with other hazards. Although the distinction between health hazards and safety hazards may sometimes be vague (for example, tendonitis as a disease caused by an ergonomic hazard versus tendonitis arising from an injury due to accident), it is helpful to think of safety hazards as those that may cause an unplanned chance event.

Safety hazards are generally divided into five categories.

- Materials and products hazards hazards created by unmonitored or improperly used materials (for example, certain cleaning materials that can cause slippery floors if not used properly).
- **Equipment hazards** hazards caused by the continued use of unsafe or poorly maintained equipment (for example, a lifting accident caused by a wheelchair wheel coming unlocked).
- Human factors hazards that arise from human error (for example, picking up a box without testing its weight).
 Safe workplaces always allow for some element of human error.
- Work organization hazards that arise from the way that the work is carried out (for example, an LPN is told to work on three floors and the elevator is broken).
- **Environmental conditions** hazards that are part of the general environment (for example, a trip and fall due to poor lighting).



HAZARDS

Health hazards are objects or situations that can cause illness, either acute (immediately detected) or chronic (developing over a longer period).

Safety hazards are objects or situations that can cause accidents, and are more likely caused by an unplanned event, such as a fall.

For more definitions, see the glossary on pages 194 to 201.

Hazard ratings

Hazard ratings indicate the seriousness of workplace hazards. They help determine what should be fixed first. There are many good systems - the following ABC system is common and easy to use. OH&S stewards should keep an ongoing list of ratings made at their workplace, and use it as a guide.

"A" Hazard

- Immediate action required. Discontinue activity.
- Potential for permanent disability, loss of life or limb, or extensive loss of equipment or material.
- Examples include: violent patient or visitor confronting a staff member; care aide lifting heavy patient on her own; blocked exit; electrical cords across main hallway; no sharps container available for used needle.

"B" Hazard

- Urgent situation. Requires action as soon as possible.
- Potential for serious injury or illness, or property damage that would cause disruption in care.
- Examples include: broken stair tread; spilled oil in hallway; fire extinguisher missing; outside light out; frayed electrical wire; book shelves not secured; fire evacuation route not posted.

"C" Hazard

- Not an emergency, but could cause an accident.
- Potential for minor injury, illness or non-disruptive property damage.
- Examples include: torn carpet in staff lounge; violence procedure missing from bulletin board; cluttered supply room that force workers to bend awkwardly; air quality concerns; loose ceiling tiles; coat hooks at eye level; sharps procedure not posted by containers.



Inspection report

SAMPLE INSPECTION REPORT

April 11, 2004 Area _ West Wing, 4th Floor Chris Lim, HEU DH&S steward, Doris Lau, 4th Floor day supervisor

Area	Hazard	Action taken	Hazard rating	Follow-up
Stairs	Empty boxes in stairwell	Moved to hallway	В	Doris will call
Rm. 401	top shelf	Stool located	В	Maintenance today None
Rm. 401	Wet floor from leaking water pipe	Wiped, set bucket, called maintenance	В	Doris will check tomorrow
Rm. 404	The same raissing	Ordered from central supplies	Α	Doris will deliver today
Rm. 409	Two aides performing unsafe lift	Lift brought from 3rd floor	Α	Chris to discuss procedures
Lounge	Torn carpet	Duct taped	C	Doris will call
Patio	Light burned out	Called maintenance	В	Facility manager Poris will check
Nursing tation	Poor ergonomics (computer monitor too low on desk)	Used blocks to	С	tomorrow Chris to discuss ergonomics
upply	Cluttered; awkward access to supplies on shelves	raise monitor Quick cleanup		audit with DH&S committee Doris to assign staff
	fire extinguisher missing	Called Fire safety coordinator	В	to sort and clean Doris to check on Friday.

clearly and be specific. Include your full name and department.

Your report may be used

safety concerns, worker

safety programs. Write

to determine overall

training or special

Hazard controls

Once a hazard is identified, the next step is to determine the best way to control it. While hazard control can be complex, there are some simple rules that apply to most situations.

To be effective, hazard controls must meet the following criteria.

- is not enough to reduce exposure to carcinogens (cancercausing agents) by 80 per cent.
- The control must not cause discomfort or stress on the worker and must not create new hazards. For example, using latex gloves as a form of personal protective equipment may create a new hazard in the form of latex allergies.
- The control must protect all workers who could be exposed. For example, protective equipment for x-ray technologists may be an adequate solution for the technologists but, with a portable x-ray machine, other hospital workers must also be protected.
- The hazard must be eliminated, not only for the workers, but for patients and the community. For example, a ventilation system that does not clean the exhaust air

Types of control

In general, hazards can be controlled in three places: at the source, along the path to the worker, or at the worker.

It is a general rule that controls are less effective as they move away from the source. For example, where a toxic chemical is being used, the most effective control mechanism would be to

Control requirements

• The hazard must be adequately controlled. For example, it

would not be considered an adequate hazard control.

effective mechanism would be to control it with the use of ventilation. The least effective control would be to have the worker wear a gas mask. Control at the source

replace or neutralize the chemical at its source. The next most

Control at the source might include:

- substitution of the hazard with a non-hazardous substance or process
- isolation or enclosure of the hazard, or
- automation or mechanization of the hazardous procedure.

Control at the source is usually the most effective way to eliminate workplace hazards, but it is often the most expensive.

Control along the path

Control along the path to the worker might include:

- ventilation
- machine guards or barriers, or
- general maintenance.

Control at the worker

Control at the worker might include:

- personal protective equipment, or
- administrative controls.

Control at the worker is usually the least effective way to protect workers. It is, however, also the cheapest and is therefore most often chosen by the employer.

While, in some cases, control at the worker is unavoidable, OH&S stewards should keep in mind the points made on page 108-111 about challenging the idea of the "careless worker" as a focus of health and safety prevention. Aside from being ineffective, this method rarely protects all those exposed to the hazard.

THE UNION'S **POSITION ON HAZARD CONTROL**

HEU's first choice is always to have a hazard removed entirely. If that is not possible, the next best option is to control a hazard to make it as safe as possible.

Controls at the worker level (such as using gloves or masks, or relying on complicated procedures) are always the union's last choice.

The WCB has booklets

and videos to help you

to conduct inspections,


THE UNION'S POSITION ON STAFFING

The union should not allow employers to discriminate in hiring to avoid a hazard concern.
For example, hiring strong care aides is not a solution to a violence problem. Contracting out is also not an acceptable solution.

The cost of controls

Sometimes the best way to eliminate a hazard is also the most expensive. For example, it is probably much cheaper to buy respiratory gear for a worker than to install a ventilation system in the workplace. Management often makes these kinds of decisions based on a cost-benefit analysis. It is the job of OH&S stewards to get the best prevention mechanism in place.

There is increasing support for the principle that employers should not be allowed to profit by ignoring health and safety requirements. This principle is now reflected in the penalty section of the Workers Compensation Act, in section 218. It states that employers can be fined an amount that is equal to any money they saved by ignoring a health or safety hazard. Therefore, management's usual reliance on a cost-benefit analysis to assess safety risks no longer always applies.



WCB Regulation for specific hazards

The WCB Regulation sets out obligations for specific hazards. HEU stewards should consult the Regulation for particular work areas before (and perhaps also during) inspections.

For example, the WCB Regulation for *General Conditions* (Section 4.01 to 4.106) sets out obligations for hazards that apply to most HEU workers, including:

- buildings and equipment (4.1 to 4.12)
- emergency preparedness (4.13 to 4.18)
- working alone (4.21 to 4.23)
- violence in the workplace (4.27 to 4.31)
- ergonomics (MSI) requirements (4.46 to 4.53)
- illumination (lighting) (4.64 to 4.69), or
- air quality (4.70 to 4.83).

Other parts of the WCB Regulation that might apply to some HEU workers include:

- chemical and biological substances (including WHMIS) (Part 5)
- biohazardous materials (Part 6)
- noise, vibration, radiation and temperature (Part 7), or
- personal protective clothing and equipment (Part 8).

The WCB OH&S
Regulation is written in clear language that should be understood by everyone. You don't need a scientific or legal background. If you want help understanding a particular section of the Regulation, call the WCB or the union office.

Inspection procedure

While no two HEU workplaces are alike, the following steps can be used by almost any facility or department. Adapt them to meet the needs of your particular workplace.

Step 1: Prepare for the inspection

- Be clear about your role and responsibilities.
- Tour the work area ahead of time without management. Take notes about what should be inspected. Ask members in the area whether they have health or safety concerns.
- Make sure you know who will participate on the inspection team (e.g. supervisor, manager, safety coordinator, reps from other unions, OH&S committee reps, etc.). There should always be at least two people.
- Review previous inspection, investigation and hazard reports. Check that concerns have been addressed.
- Review your checklist of items to watch out for. Use the checklist provided in this manual, WCB lists, lists created at your workplace, or make up your own.
- Obtain an inspection report form. Use the form provided in this manual, WCB forms, forms created at your workplace, or make up your own.
- Bring supplies: clipboard, pen, floorplan, tape measure, out-of-service tags, supplies to make postings, flashlights and, if necessary, cameras to photograph work areas.

Step 2: Conduct the inspection

- Take your time. Cover all areas. Look for off-the-floor and out-of-the-way items. Check work areas and procedures. Talk with workers and supervisors.
- Check your list. Note each item on your report.
- If possible, act immediately. If you cannot, decide who should be notified, when, and by whom.

Step 3: Complete the inspection report

- Use the inspection report form to identify:
 - the area (4th floor storage room)
 - the hazard and cause (wet floor from leaking faucet)
 - the danger involved, if necessary (staff may slip or fall)
 - the short-term action required (*clean up*; *place bucket*)
 - the long-term action required (plumbing repair)
 - the hazard rating (agreed it is a B hazard), and
 - follow-up who will do what, by when (*supervisor will call building maintenance before 3 p.m. today*).
- Add any "carry-over" items from previous inspections. Note the date the item was first identified.
- Note actions taken as well as any decision not to act.
- If necessary, complete a separate hazard report (page 175).
- Distribute the report widely:
 - supervisors, management
 - joint OH&S committee members
 - safety coordinators
 - other personnel (e.g. maintenance department), and
 - HEU members (post on the union bulletin board).

Step 4: Follow up

- Note dates for action to be taken. Check that it was done.
- Make recommendations to the joint OH&S committee.
- Check areas on a random basis to assess whether general recommendations have been implemented.
- Review inspection reports to:
 - highlight need for training
 - determine why accidents are happening in certain areas, and
 - indicate need for more in-depth hazard analysis.
- If necessary, use the WCB to ensure action is taken (see Section 133 of the Workers Compensation Act).

To inspect work procedures, you may need to make a list of duties and examine each one. You may also need to observe some of the duties as they are being done.

previous accidents, known hazards, safety equipment, and where workers move about as they perform their duties.

It may help to map the

area on paper. Use it to

show the location of

Door access clear?

Leaking sink fixed?

Chemicals under sink locked?

Chairs blocking

Bed_wheels fixed

Sharps container(s) in place?

Loose objects clear of window ledge?

Inspection checklists

Every workplace has its own unique safety concerns. Use the following guide to develop a checklist for your workplace.

BUILD YOUR OWN CHECKLIST

These suggestions are very general. Make sure your workplace has specific, detailed inspection checklists that include complex health and safety concerns.

For example, consider these hazards specific to workers in laundry departments:

- · heat stress
- infectious disease
- dermatitis
- punctures from needles
- electrical hazards
- burns
- lifting and pushing
- slips and falls
- noise
- · toxic chemicals, and
- radioactive materials.

General work areas

- designed for safe movement
- · clean and uncluttered
- floors free of hazards (spills, torn carpet, worn tread)
- stairways and ramps clear (handrails, ice)
- shelving, etc. properly braced
- free of sharp edges, jagged splinters, protruding objects
- out-of-use equipment or supplies removed

General work procedures

- supervisors know their responsibilities
- new worker orientations in place
- workers trained to do their jobs safely
- process for reporting hazards known
- hazard warnings posted
- workload not excessive

Environment

- free of dust, gases, fumes, sprays
- fans, ventilation in order
- free of excessive heat, noise
- restroom, lunchroom sanitation
- task areas lit, no glare or reflection

Known hazards

- chemicals, flammables, toxins procedures in place
- system for handling infectious materials in place
- lock-out used for hazardous materials and areas
- ventilation systems in good order
- personal protective equipment in good order, used
- violence procedures in place

HAZARD ALERT

Ergonomics

- work surfaces correct height, adjustable
- · chairs and casters, adjustment, stability
- lifting, posture, repetitive motion procedures in place

Machinery and equipment

- equipment functions properly
- lifts available and in good order
- beds, wheelchairs, carts in good order
- parts (belts, cables, electrical) in good order
- use of equipment doesn't require strain
- $\bullet\;$ guards and protective equipment in good order, used
- procedures posted and staff properly trained
- manufacturer's information available
- inspection and maintenance procedures in place and records in order

Electrical

- wires, switches, controls, fuses in good order
- · circuits not overloaded
- extension cords not overloaded or posing tripping hazard
- ground wires in place where required
- breaker panels known, access clear

Safety/emergency equipment and procedures

- fire extinguishers marked, inspected
- emergency lighting in order
- first aid supplies in order, location known
- fire exits marked and kept clear
- warnings and signal devices in order
- first aid/emergency/evacuation procedures in place

General

- first aid supplies, first aid room, procedures posted
- overhead hazards: ceiling tiles secure, no objects along ledges or near open windows
- outdoor areas free of hazards

POSSIBLE ACTION

The inspection team might recommend:

- changes in work procedures
- improved design
- installation of a guard or safety device
- enquiries to an equipment manufacturer
- procedures notification to all supervisors
- improved protective equipment
- worker training, or
- increased staff.





Tips for a great inspection

1. Know your rights.

- Find out about your role and responsibilities as the union's health and safety representative on workplace inspections. Be aware of the employer's responsibilities.
- Get copies of past inspection reports and WCB orders from the employer.
- Insist on being a part of all inspections. Play an active role, equal to others on the inspection team.
- If necessary, ask the WCB or the union for help.

2. Plan ahead.

- Plan a procedure that works best for your workplace.
- Do research ahead of time. Talk to members, look at records, draw a map of areas to be inspected.
- Create your own checklist. Keep adding to it.

3. Take your time.

- Search all areas, examine each piece of equipment, talk to all relevant personnel.
- Look for short and long term problems and solutions.

4. Learn to identify and control hazards.

- Learn about the range of hazards from one-time accidents to long-term health problems.
- Learn to use a hazard rating system.
- Find out which kinds of controls best protect workers.

Act fast.

- Solve problems during the inspection or call someone who can.
- File formal reports stating who will solve the problem, and when.

6. Communicate your results.

- Post copies of your report where members will see them.
- Make sure copies go to management, the joint OH&S committee and any staff named in the report.

7. Follow up.

• Set dates and check back to make sure changes were made.

8. Know the law.

- Learn about the different kinds of inspections required by law, and what they should include.
- Read relevant sections of the Workers Compensation Act and the WCB Regulation. If necessary, refer to them during the inspection.

9. Attend every inspection.

- If you can't go, send an alternate, or any HEU member.
- If no one from HEU can attend, ensure that a representative of another union plans to attend.
- If you miss an inspection, read the report and follow up on it.
- If the employer has no planned inspections, work to have one scheduled, and don't back down.
- If necessary, ask the WCB or the union for help.

10. Keep learning.

• Watch for updates from the union, the WCB, OHSAH or other organizations that provide safety information.



CHAPTER 6

104	Incident investigations
106	Employer role
107	OH&S steward role
108	The myth of the careless worker
112	Investigation reports
114	Investigation procedure
118	Investigation checklists
122	CHAPTER OVERVIEW Top 10 tips for a great investigation

Investigations

Incident investigations


The goal of all safety programs is to prevent injury and illness. When an incident happens, employers are required to investigate to find out what happened and make sure it doesn't happen again.

Investigations are not just for *accidents*. Investigations are for all *incidents* that cause injury or illness, or could have caused injury or illness (called "near misses").

It is important that stewards play an active role in investigations. The union's right to participate is set out in Section 174 of the Workers Compensation Act. If an employer refuses to conduct an investigation, OH&S stewards may want to contact the WCB.

When serious incidents happen, it often turns out that there were earlier minor incidents that were not properly investigated at the time. It is critical that HEU stewards take incidents seriously every time. That means conducting thorough investigations.

Investigations are not about blaming people. They are simply a gathering of facts. The investigators' job is to identify as many causes and solutions as possible.



Types of investigations

There are several kinds of workplace investigations.

Incident investigations

Under Section 173 of the Workers Compensation Act, an investigation must be done for every incident that requires medical attention, even if it seems minor and the member will probably not make a WCB claim. An investigation report must be available to the WCB.

Near-miss investigations

Under Section 173 (c), an investigation must be done if an incident *could* have caused serious injury or illness. For example, a chemical spill, or a bad fall without serious injury.

Special investigations required by the WCB

The WCB Regulation requires investigations under special circumstances, such as:

- refusal of unsafe work
- violence in the workplace
- concerns over indoor air quality, or
- exposure symptoms to hazardous substances.

Investigations of reported hazards

Hazards identified by workers or discovered during inspections may require investigation (such as an investigation into whether a cleaning agent may be causing breathing difficulties). This type of investigation does not need to be filed with the WCB.

Investigations by WCB officer

Official investigations may be done by WCB officers if there is a serious incident or if the workplace is having trouble with an investigation. An HEU steward should participate.

REPORT!

Report all serious incidents and near misses, even if no injury occurred. An incident report form is provided on page 178.

Accident investigations

are not about blaming

people. They are done

to find out what

happened and why,

don't happen again.

and to make sure they

Employer role

The general requirements for accident investigations are set out in Sections 172 to 177 of the Workers Compensation Act.

To ensure well-planned investigations, employers should:

- clearly assign overall responsibility for investigations
- set out specific guidelines for when investigations are to occur, and make clear that any serious accident requires WCB involvement on the inspection
- make clear that union OH&S stewards should participate in all investigations
- ensure that members of the investigation team are properly trained and knowledgeable about work areas
- clearly assign specific tasks, including conducting, reporting, distributing, correcting and follow-up
- provide investigation report forms and hazard report forms
- provide investigation equipment (see list on page 114)
- set out procedures for special investigations (equipment malfunction, violence, etc.)
- show management commitment by being involved in the investigation process and quickly responding to reported hazards
- set out a clear process for sending investigation information to the OH&S committee
- · keep long term, easily accessible investigation records, and
- compile investigation statistics to help identify areas of rising concern (see pages 58 to 59).

OH&S steward role

The WCB requires that worker representatives (OH&S stewards) be included in all investigations.

Union involvement in investigations is not just a formality. Members may speak more freely with a union rep than with a steward about what happened and what should be done.

OH&S stewards can also contribute to the investigation report because of their unique knowledge of:

- workers' roles and responsibilities
- workplace procedures
- · equipment and machinery, and
- working conditions at the facility.

OH&S stewards bring the union's perspective to investigations. That means rejecting attempts to simply blame the worker, looking at causes from the workers' perspective and considering all possible ways to prevent a similar incident.

With the information learned on investigations, OH&S stewards can also:

- be aware of rising concerns
- keep members and the union informed
- inform joint OH&S committee members about safety concerns, or
- if necessary, contact the WCB.



OH&S stewards bring the union's perspective to investigations. That means rejecting attempts to simply blame the worker, and looking at causes from the workers' perspective.

106

EMPLOYERS

REPORTING

Section 177 of the

CANNOT PREVENT

Workers Compensation

employers must not try

to stop a report being

an injury, illness,

near-miss or hazard.

The Act makes clear

that this includes

employer threats,

promises, persuasion

or any other means.

made to the WCB about

Act makes clear that

The myth of the careless worker

Before HEU stewards engage in incident investigations, it is worthwhile to review the old model for looking at incidents and consider how our ideas have changed.

History

Before workers' compensation, employers were often sued by injured workers. To protect themselves, employers tried to blame workers for the incidents that had caused their injuries. As a result, a whole industry was built around the idea of scientifically proving theories about workers being careless. People went so far as to imply that certain hereditary traits, racial traits or language problems contributed to the development of the "accident prone worker."

These theories persisted even after the creation of workers compensation systems. Learned academics on the subject postulated that between 85 and 90 per cent of accidents were caused by an error or fault on the part of the worker.

Unfortunately, the persistence of this approach caused a reliance on safety measures that started and stopped at the worker. Workers were told to "work safe," to "think safety" and to "be careful." If and when the safety initiative went beyond education and posters, it usually involved things like personal protective equipment (making the workers work with awkward gear rather than replacing the hazardous element) or personal back care programs designed to help the worker withstand the physical pressure placed on either him or her by a badly organized work process.

All in all, these prevention initiatives have two things in common. They are cheap. And they are the least effective prevention mechanism available to workers.


Alternative approaches to accident assessment

A better approach to assessing the causes of accidents involves the acceptance of several principles.

- Everybody makes mistakes at some point. It can happen to any worker. Management must foresee this and plan for it.
- Accidents are usually caused by a combination of hazards.
- Hazards are often made up of a combination of unsafe workplace conditions.
- Workplace conditions are within the control of the employer. It is the employer's responsibility to correct unsafe conditions.

By keeping these principles in mind, OH&S stewards can develop a more effective approach to assessing the causes of incidents and determining how to prevent them.

The recommendations that flow from this more comprehensive understanding of causes are more likely to address all of the hazards that result in an accident. They are more likely to include suggestions that not only prevent the incident from happening to the victim, but also prevent the incident from happening to other workers.



Employers may believe it is in their interest to prevent a report from being filed. The union should ensure a report is made.

If necessary, remind the employer that under the Workers Compensation Act, it is illegal to try to prevent a worker or union steward from making a report.

recommendations will depend on the way that investigators think about why accidents happen.

The main purpose of an

investigation is to make

recommendations so

that accidents don't

The quality of the

happen again.

There are usually four or five reasons why an accident happened – sometimes more.

The investigator's job is to identify as many as possible.

CASE STUDY

Gina had been working at Sun Lake Lodge as a care aide for six months. She had come to Canada from Guyana six years earlier. Her husband had since died of cancer, leaving her to raise their three children. She had trouble getting a job because she struggles with English. She works part-time on the night shift at Sun Lake and also works part-time at another nursing home.

On the day of her accident, Gina's childminder was sick and she had to make last minute arrangements. When she arrived at work 20 minutes late, her supervisor told her she would lose pay and was being reported to the administrator.

The supervisor then told Gina that a staff member was sick and Gina would have to cover two floors. Gina said she didn't understand. The supervisor said she didn't have time to argue. She left her home number in case of any "serious" problems.

Gina checked her residents. She then tried to phone to check on her children, but could not get an outside line. She visited the other floors to see who else was on duty. There was one registered nurse at a station far from where Gina worked.

Gina then checked the floor beneath her. Two patients needed attention. When she was finished and went to return to the upper floor, the elevator wouldn't come. The door to the stairs would not open all the way because a wheelchair had been left on the staircase landing. Gina put the wheelchair against the wall in the hallway.

For the next three hours, Gina was kept busy between the two floors. She had no time for a break. At 4 a.m. she sat down and within a minute dozed off. She woke to a resident yelling from the floor below. Gina ran down the stairs and slipped on a worn step. She caught herself, but had twisted her ankle and felt pain as she continued down to the floor below. She found a patient lying on the floor, apparently having tripped over the wheelchair that Gina had left against the wall. Gina limped to the nearest telephone to call the RN, but changed her mind and came back to the resident. She lifted the woman and suddenly felt severe pain in her back.

Causes and recommendations for Gina's incident would be quite different depending on the way an investigator examined them.

The employer's "careless worker" assessment

- Gina was trying to go too fast.
- Gina should have moved the wheelchair out of the way.
- Gina should not have fallen asleep.
- Gina should not have brought her stress to work.

Recommendations

- Gina should be given another course in Think-Safe.
- Gina should learn the protocol around reporting hazards and getting them removed (i.e. the wheelchair).
- The elevator should be fixed.

The union's "workplace conditions" assessment

- The workload was excessive. Gina felt pressure to rush. She could not safely cover two floors at the same time.
- There was a breakdown in communication between Gina and her supervisor.
- The broken wheelchair was left in the stairwell.
- The elevator was broken.
- Gina felt pressured to rush her work as much as possible.
- Gina engaged in an improper lift.

Recommendations

- Increase staff.
- Implement maintenance and inspection procedures for equipment, including wheelchairs, elevators and stairs.
- Develop a workplace "safety as a priority" culture so that workers know they will be supported when they wait for assistance instead of acting alone.

The second assessment recognizes that incidents usually have a number of causes and require comprehensive solutions. It will likely be more effective at preventing another incident.

MOST ACCIDENTS ARE NEVER REPORTED

OH&S stewards should be aware of the reasons why workers may not want to report an incident:

- not wanting to spoil safety record
- not wanting to go to first aid
- fear of medical treatment
- fear of filling out forms
- concern that supervisor will be mad
- not wanting to be central person in an investigation, or
- not wanting to lose time.

Investigation reports

An investigation must determine certain facts and the report must show them. The requirements for investigation reports are set out in Section 3.4 of the WCB Regulation. In general, incident investigation should include the following.

- WHO was involved or injured?
 Were there witnesses? (Names, job titles.)
- WHERE did the incident happen? (Name of department, machine, location, etc.)
- WHEN did the incident occur? (Date, exact time of day, shift.)
- WHAT happened?
 (A brief description of the incident.)
- WHAT were the immediate and basic causes?
 (Conditions, procedures, equipment, acts, sequence of events that preceded the incident.)
- WHY was the unsafe act or condition permitted? (Lack of training, supervision, rule enforcement, maintenance.)
- HOW can a similar incident be prevented?
 (Must be specific and provide recommendations for corrective action.)

SAMPLE INVESTIGATION REPORT



Incident investigation report

	Member <u>fernando Melo</u>	
	Length of service 15 Noard	Sex M
	Date of accident June 18, 2004 Time of accident 7:04 a.m. Date of report June	e clerk
	Nature of incident Broken collar bone	18, 2004
	Member's account of the incident	
	At end of night shift, worker was entering the staff room to change his of slipped on wet floor, hit his collarbone on a bench, supervision to Emergency	
	slipped on wet floor, hit his collarbone on a bench. Supervisor took him dir to Emergency.	clothing.
	a or jency.	rectly
	Basic cause and contributing factors	
	Floors had been mopped by a new worker who had not placed warning in	Marchan
	1) in the area at the	e were
	change.	Lighting
	Recommended corrective action	
	for leaving unfinished and adversabout the process Norman Seabout a	
	or leaving unfinished work at end of shift. Two wet floor" signs and are like and of shift. Two	pervisor
	Carrie Rock WELL DURCH	
_	anagement review by Jennifer Wong Date to be implemented July 1	
<u>Ir</u>	pection team Carrie Ross, HEU DH&S steward and Norman Seaborne, night supervi	sor
	ies sent to: Member involved Supervisor Voint OH&S committee co-chairs Voint OH&S committee union reps Vother (safety officer, maintenance department) Jennifer Wong, Manager	

You can use
WCB forms,
forms created
at your workplace,
or the HEU form
on page 178.

Investigations and

are employer

responsibilities.

steward's job to

responsibilities.

make sure that the employer fulfills its

reporting to the WCB

It is the union OH&S

Investigation procedure

Every investigation has its own needs. Stewards should use their own judgement to add steps that are specific to the incident and the workplace.

Investigation kit

The WCB recommends that the employer provide ready-to-use investigation kits prepared in advance. These might include:

- incident investigation forms and checklists
- clipboards, paper, pens and pencils
- floor plans, tape measure and ruler
- "DO NOT ENTER" tape, out-of-service tags and supplies to make postings, and
- flashlight, camera, film and flash.


Step 1: Visit the scene

- Ensure the injured are cared for.
- Secure the scene so that no one else is injured.
- Keep the incident scene as undisturbed as possible.
 (Section 172 of the Act sets out that a person must not disturb the scene of an incident, except to help the injured, prevent further injuries, protect endangered property, unless they are directed by a WCB officer or the police.)
- Make a record of the incident scene. Take photographs, draw sketches or maps, take measurements, etc.
- Identify and interview all witnesses separately and individually as soon as possible (see *Interviews* below.)
- Start the incident investigation report.

Step 2: Conduct interviews

One of the main methods of gathering information in an incident investigation is interviewing the people who were at the incident scene. Interviews should also be conducted with anyone who can give relevant information, even if they were not present. An example would be the supervisor who gave instructions at the start of the shift or a trainer who instructed the worker, even months earlier. The following are suggested techniques for conducting interviews.

- Put the witness at ease. Hostile or defensive witnesses can hurt the investigation and negatively affect other people involved.
- Reassure each witness of the investigation's main purpose. The investigation is not to blame anyone it is to find causes so that incidents can be prevented. Responsibilities may be pointed out, but this is only to help prevent another incident.
- Ask the witness to tell you what happened. Listen carefully and do not interrupt. This gives them a chance to think about what happened. Do not take notes yet.
- When they are finished, ask them to tell their story again. This time take notes. Ask questions to fill in the gaps.
- Do not hide your notes. Let them see what you are writing. Do not use a tape recorder.
- Ask further specific questions if required.
- Avoid questions that lead the witness or imply answers.
- Go over your notes to ensure the witness agrees with your interpretation of their story.
- Ask the witness for their suggestions as to how the incident could have been avoided.
- Encourage the witness to contact you at a later date if they think of something else.
- Be sure to thank them for their help.



Some complex investigations, such as air quality, may require outside assistance from the WCB, OHSAH, or an expert on the topic. HEU stewards should not allow the employer to ignore these concerns just because the employer says that no one on the investigation team is qualified.

If an HEU OH&S steward

inspection, an alternate

- or any HEU member -


represent the union on

can be delegated to

the investigation.

is not immediately

available for the



DON'T SETTLE FOR A BAD REPORT

If you don't agree with the employer's findings, submit your own report on behalf of the union.

Step 3: Evaluate the evidence

Gather your evidence together. Include records, such as previous inspections, audits and investigation reports relating to the particular area. Evaluate this evidence and use it to draw conclusions.

- Be objective don't start with a fixed opinion. And don't draw conclusions on the first cause you identify.
- Use a checklist to make sure you've considered all possible factors.
- Evaluate evidence depending on whether it is direct, circumstantial (assumptions based on limited facts) or hearsay (heard through a second or third person).

The following are common mistakes in incident investigations.

- Looking for only one basic cause.
- Believing carelessness is a cause of incidents.
- Assuming contradictory evidence means someone is lying.
- Conducting interviews as if in a courtroom.
- Forgetting about the personal feelings of others.
- Failing to keep information confidential.

Step 4: Write the report and recommendations

Obtain an investigation report form. Use WCB forms, forms created at your workplace, or the HEU form on page 178.

- Include events leading up to the incident.
- Describe the events in chronological order.
- Be specific include dates, times, places, people involved, conditions, acts, etc.
- Attach diagrams, photos, equipment information, etc.
- Make clear recommendations.
- Remember that the report should provide readers with as much information as a witness would have provided, if not more.

Step 5: Follow-up

This is the final and most important step of the incident investigation procedure. If the recommendations are not implemented, the contributing factors could cause another incident. As mentioned above, Section 3.9 of the WCB Regulation requires that the employer act immediately.

- Specify who is responsible for corrective action.
- Establish a timeline for the completion of corrective action.
- Establish a system of follow-up to ensure that corrective action is completed.
- Distribute the report widely this may include:
 - supervisors, management
 - joint OH&S committee members
 - safety coordinator
 - personnel involved (e.g. maintenance department), and
 - HEU members (posting on the union bulletin board).
- Confirm that the action taken has cured the problem.



Recommendations in the report should treat the cause of the accident, not the symptom. For example, if a worker lifting a patient injures her back, the concern isn't that she lifted a patient as much as why she lifted the patient.

Investigation checklist

The following checklist is adapted from a WCB guide to help investigations get started. OH&S stewards should add to it as required.

It is common for investigation reports to oversimplify what happened. This often means that only one obvious cause is reported. However, most incidents are the result of several causes working together. The investigator's job is to identify as many as possible. Throughout your investigation, consider how the following factors may have played a role.

Notification

- If the incident was serious, was the WCB notified?
- What was the date, time and exact location of the incident?
- Were the supervisor, employer and worker's OH&S steward notified?

Documentation

Would it help to attach to the investigation report:

- diagram, map or sketch of the work area?
- body map of affected areas?
- measurements?
- photos?
- policies or procedures?
- inspection reports?
- · hazard reports?
- reports from previous investigations?
- equipment instructions or maintenance reports?

Member

- What is the member's name and contact information?
- What is the member's occupation and experience?
- What general training did the member receive for this job?
- Did the member receive a safety orientation? A union safety orientation? Training to identify and control risk?
- Was the member generally familiar with the WCB Regulation? With the duty to refuse unsafe work?
- Was the member injured or ill at the time of the incident?
- Did mental or physical disabilities contribute to the incident?
- Was the member stressed? Was the stress work related?
- What does the member believe caused the incident?
- How does the member believe the incident could be prevented in the future?

The work being performed

- Was the member experienced or trained in the task they were doing at the time of the incident?
- Was the member familiar with policies, procedures or relevant parts of the WCB Regulation for this task? Was information posted?
- Was the workload excessive? Does the member feel they were rushed?
- Was the work organized safely?
- Does the member feel they were adequately supervised?
- Was the member using personal protective equipment or clothing? Did they know how to use it?
- Had the member, or anyone else, experienced the same or a similar problem before the incident? Had the previous problem been reported to a supervisor?
- Did scheduling, hours of work, or overtime contribute to the incident?

As you conduct your investigation, consider what management, supervisors and workers can do to prevent these factors from causing accidents in the future.

It is common for

to oversimplify

what happened.

- and solutions -

as possible.

investigation reports

Find as many causes

Consider all of the possible causes. Look for unsafe conditions and unsafe acts. Ask why unsafe acts were carried out.

Supervisor

- What is the supervisor's name and occupation?
- What is the supervisor's training and experience?
- Was the supervisor trained to do the task that was being supervised?
- What instructions were given to the supervisor by the employer?
- Was the supervisor's workload excessive?
- What was the supervisor's knowledge of the member?
- What was the method of supervision?
- Was the supervisor familiar with their duties under the WCB or other safety regulations?
- Was the supervisor familiar with WCB or other safety regulations that relate to the incident?
- Was the supervisor aware of any earlier complaints or hazard reports related to the incident?
- What does the supervisor believe caused the incident?
- How does the supervisor believe the incident could be prevented in future?

Other parties involved in the incident

- What is their job and work experience?
- How were they involved in the incident?
- If they were advising the member at the time, how would they answer the supervisor's questions (even if they are not a supervisor)?
- What do they believe caused the incident?
- How do they believe the incident could be prevented in future?

First aid

• Were services available? Was treatment given?

Persons with information

- How do others remember the incident? What do they consider to be the causes and solutions?
- What are people at work saying about the incident in casual conversations?

Equipment

- What was the general condition of equipment involved in the incident?
- What is the make, model and serial number?
- What information is available about the equipment?
- Was the equipment suitable for the task?
- Were maintenance information and records up to date?
- Was the layout of the equipment operation safe?

Work area

- What were the general conditions in the area?
- Were any conditions unsafe?
- Did clutter or uncleanliness contribute to the incident?
- Did lighting, noise, temperature or ventilation contribute to the incident?
- Did weather, wind or terrain contribute to the incident?

Employer

- Was an investigation kit available to the team?
- Were records available to the investigation team?
- What further information would have aided the investigation?
- Had regular inspections been performed?
- What is the condition of the employer's safety program?



Tips for a great investigation

1. Act fast.

- Take a leadership role as soon as an incident occurs.
- If a member is injured, act as their patient advocate.
- Make sure there is no further risk of injury to others.
- Start to take notes for your report right away.

2. Assert yourself.

- OH&S stewards have a right and responsibility to investigate.
- Identify other investigators (supervisor, WCB officer, etc.).
- Play an active role. Get copies of all documents.

3. Report every incident to the WCB

• If necessary, remind the employer that, under the Workers Compensation Act, it is illegal to try to prevent you from making a report.

4. Investigate all possible factors.

• Even if the cause seems obvious (a trip over an extension cord), consider all contributing factors (rushing due to short staffing, tired due to scheduling, poor lighting, electrical problems, no regular inspection, etc.)

Talk to HEU members.

• Talk to members about the incident, even if you have already conducted a formal interview as part of the investigation team. Members may say more if a supervisor or the employer is not around.

5. Take your time.

- Search all areas, examine each piece of equipment, talk to all relevant personnel.
- Look for short and long term problems and solutions.

Write a clear report.

- Be clear, direct and thorough.
- Make specific recommendations name those responsible for taking action and set dates.
- If there are outstanding hazards, complete a hazard report form (see page 175).
- If you don't agree with the employer's findings, submit a separate investigation report on behalf of the union (use the form on page 178).

8. If necessary, contact WCB and HEU.

- A WCB officer is normally involved if an incident is serious. You can also ask for their help.
- If you think a member's rights are being violated, the collective agreement is being ignored, or members' health and safety continues to be at risk, call for union backup.

9. Support injured members.

• Offer to help injured members with their WCB claims or problems with the employer.

10. Follow up.

- Bring concerns to the joint OH&S committee.
- Work with the employer to develop a consensus on what should be done.
- Follow up on hazards identified during the investigation.



CHAPTER 7

126	Refusing unsafe work
128	When to refuse
130	Procedure for refusing unsafe work
132	Protection from employer discipline
134	CHAPTER OVERVIEW Top 10 tips for refusing unsafe work

Refusing unsafe work

Refusing unsafe work

The right to refuse unsafe work is a fundamental worker right. It is at the heart of the union's efforts to prevent workplace accidents and illness. When all attempts at prevention and hazard control fail, a member who believes she is at risk can walk away from hazardous work without being punished by the employer.

In B.C., refusing unsafe work is not just a right – it's the law. HEU members are breaking the law if they proceed with work that they have reason to believe is unsafe for any person – themselves, co-workers, patients, clients or visitors.

The law recognizes that workers know better than anyone whether a particular set of factors or circumstances are about to combine in such a way as to create a hazard. Members need only have a reasonable belief that a job is unhealthy or unsafe. They can stop the work without having to prove it.

It is important for HEU health and safety stewards to understand when and how members should refuse unsafe work. Case studies on pages 128 and 129 can help stewards to determine when it is appropriate for members to refuse.

Obligation to refuse unsafe work under the WCB

Normally, a worker who refuses an order from the boss is accused of "insubordination" and can be disciplined or lose their job. When it comes to safety, workers have an obligation to refuse the boss's orders.


The WCB Regulation set out a particular process for refusing unsafe work. It is important that members – with the help of OH&S stewards – follow this process carefully to avoid disciplinary action from the employer.

The obligation for workers to refuse to do unsafe work is set out in Section 3.12 of the WCB Regulation. Specifically, it states that

A person must not carry out or cause to be carried out any work process or operate or cause to be operated any tool, appliance or equipment if that person has reasonable cause to believe that to do so would create an undue hazard to the health and safety of any person.

The Regulation then set out a specific process for refusing to do unsafe work. These steps are reviewed on pages 130 to 131.

The WCB legislation states that employers cannot discipline workers who act within the law when refusing to do unsafe work. This is set out in Section 3.13 of the WCB Regulation and Sections 150 to 153 of the Workers Compensation Act. This is discussed further on pages 132 to 133.





The right to refuse

hazardous work is

established under

law and is, in fact,

an obligation.

When to refuse

The following four case studies help to demonstrate when it is appropriate for HEU members to refuse to do unsafe work.

CASE STUDY Caring for a violent patient

HEU LPNs working on a long-term care ward have good relationships with most residents, but a few are difficult. One patient, a 65-year-old man weighing 300 pounds, is unpredictably violent, especially when he is being dressed or undressed. He has slapped several workers. So far no one has been seriously harmed.

Analysis: The LPNs have the right to refuse to work with this patient under these circumstances. Not only do they believe he can cause them harm, but physical abuse also has a psychological component – it is emotionally damaging to be hit. The LPNs have a duty to care for the resident, but it is up to the employer to find a solution that protects their physical and psychological safety.

CASE STUDY Aides hold sit-in over unsafe lifting

HEU aides in a large housekeeping department are upset at being told to turn over bed mattresses working alone. The matter was heard by the joint OH&S committee, but was not resolved. A grievance was filed. After many delays, the union members felt they weren't getting anywhere and decided to hold a sit-in. They told management they were exercising their right to refuse unsafe work, as set out in the WCB Regulation. They refused to do any of their normal work until the issue was resolved.

Analysis: The aides have the right to refuse to do the unsafe work, but they cannot refuse to perform other duties that pose no safety risk. This job action is not supported by the WCB's right-to-refuse legislation. In fact, the WCB Regulation states that employers can temporarily assign workers to other tasks until the matter is resolved. As long as there is no loss in pay, reassignment is not considered to be discriminatory action under Section 3.13 of the WCB Regulation.

CASE STUDY Safe spraying of pesticides

An HEU member employed as a groundskeeper is trained to work with pesticides. She has been asked to spray an insecticide onto some plants and flowers on the hospital grounds. She knows the insecticide is dangerous unless she has personal protective equipment, including a suit and breathing device. She has the equipment to do the job safely and is about to start spraying. She then notices that the wind would carry the spray across a public sidewalk and past the air intake of the hospital ventilation system. Her supervisor insists it is safe to proceed. She disagrees.


Analysis: This member has an obligation to refuse to spray under these circumstances because it could cause harm to others. In this case, co-workers, patients and the general public could have been harmed.

CASE STUDY Possible gas leak

An HEU member in sterile supply is required to load and unload the gas autoclaves used for sterilizing operating room equipment. She wonders how she would know if the gas was leaking, as there is no device to monitor for this. She doesn't know a lot about the gas used – ethylene oxide, or EtO – but she's heard it is dangerous. When she asked her department manager why there was no monitoring device, he told her not to worry. The device was on order and would arrive in a few weeks. Besides, she would be able to smell the gas if it was leaking. Still, the member was not convinced. She was afraid that the manager might not know enough to make a decision about whether the work was safe.

Analysis: If the member believes it might be unsafe to work without a monitoring device, she has the right to refuse. This member is playing it safe – she has a right to do so. At this point, it is her belief versus the employer's belief.

As it turns out, EtO is a dangerous gas, even at low levels. You cannot smell it until it reaches a very dangerous level – a monitoring device must be used. The employer was wrong to say the gas would smell. By then, this member would have been dead.



HEU stewards should provide backup to members refusing unsafe work – even if they don't personally think that the worker is at risk.

Let them know you are there to help, and follow standard WCB procedures.

Workers have the right to refuse work that they believe may be hazardous, even if they cannot prove the work is unsafe.

However, remember that members are not refusing to work – they are refusing to carry out unsafe work. Members should continue to do work duties that are safe.

Procedure for refusing unsafe work

The procedure for refusing unsafe work is set out WCB Regulation 3.12. In general, this involves four steps.

Step 1: Report the problem to the employer

Members who refuse to perform a work process or use a piece of equipment must immediately report the circumstances of the unsafe condition to their supervisor or employer. Members should inform the employer that they are exercising their right to refuse unsafe work under WCB Regulation 3.12.

Step 2: Investigate the problem

immediately investigate the matter. If there is no resolution, the steward should now be involved.

Step 3: Re-investigate with a larger team

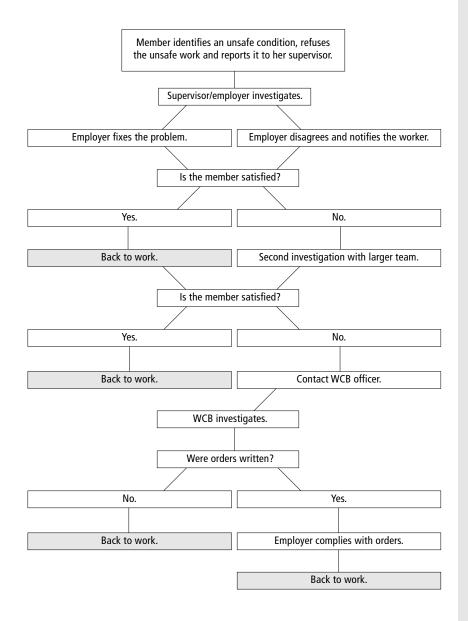
Step 4: Notify a WCB officer

should attend. The officer will decide that the work is safe or issue

The supervisor or employer who receives the report must then member can continue to refuse to carry out the work. An HEU

If the investigation does not resolve the situation and the refusal continues, the employer must investigate the matter again. This investigation must include the member who made the report and a worker member of the joint OH&S committee, a worker selected by the union, or, if there is no committee or union, any other reasonably available worker selected by the worker.

If the second investigation does not resolve the situation and the refusal continues, the member and the employer must ask a WCB officer to investigate the matter. The member and OH&S steward an order to the employer. OH&S stewards should make sure that the order is posted and a copy sent to the union office.



Some decisions by WCB officers can be appealed to a WCB tribunal. This right is set out in Division 14 of the **Workers Compensation** Act, Sections 207 to 210.

THE UNION'S

If a safety concern

of unsafe work. members should

may lead to a refusal

report the problem to

a supervisor who is

not a union member.

Protection from employer discipline

The most common reason for a work refusal to end up before an arbitrator or judge is an employer attempt to punish workers who take action.

WCB Regulation 3.13 states that a worker who has genuinely exercised his or her right under the WCB Regulation must not be subject to any sort of disciplinary action by the employer. Prohibition against discriminatory action is also set out in Section 150 to 153 of the Workers Compensation Act.

Protection from discriminatory action includes:

- no suspension, layoff or dismissal
- no demotion or loss of opportunity for promotion
- no transfer or duties, change of location of workplace, reduction in wages or change in working hours
- no coercion or intimidation
- no imposition of any discipline, reprimand or other penalty, and
- no discontinuation or elimination of a worker's job.

The process for resolving such a complaint is set out in Section 152 and 153 of the Act.

Some of the general (and often contradictory) themes that have emerged from arbitrations and the courts include the following.

- The employee's right to be protected from discrimination after having exercised the right of refusal will depend in part on whether it is determined that "the average employee at the workplace having regard to his or her general training and experience would, exercising normal and honest judgement, have reason to believe that the circumstances presented an unacceptable degree of hazard."
- The employee's safety concerns will be accepted even if they differ from that of the average employee if the particular employee has a specific medical condition that makes the employee more vulnerable to the hazard.
- Repugnance, unpleasantness and fear of only very minor injuries are generally not seen to be sufficient to justify a work refusal.

• Employees are entitled to receive pay for the period of

time over which they are exercising their right to refuse, provided that they remain available for alternate work assignments.

• Temporary assignment to alternate work at no loss in pay to the worker until the matter is resolved is deemed not to constitute discriminatory action.

MAYDAY! MEMBER BEING PUNISHED BY EMPLOYER
FOR REFUSING UNSAFE WORK! WE NEED BACK-UP!

of OH&S stewards carefully follow WCB guidelines for refusing unsafe work. This will help to stop employer attempts to take disciplinary action.

It is important that HEU

members – with the help

Temporary assignment

no loss in pay until the

to alternate work at

matter is resolved is

not considered to be

discriminatory action.



Tips for refusing unsafe work

1. Support the member.

• If a member believes that their work poses a health or safety hazard, support them. Let them know you are there to help.

2. Follow the legal procedure.

- To avoid discipline, it is critical that the member use the WCB process for refusing unsafe work.
- Obtain the exact wording of WCB Regulation 3.12 and follow it to the letter.

3. Contact the union.

- Call your servicing representative, local office or the provincial office OH&S department if you need information or advice.
- Be sure to let someone know if the situation has become serious or if a member is being disciplined.

4. Work productively with the employer.

- Be open about what the member is doing and why.
- Get help from the joint OH&S committee.
- Try your best to work out a quick solution without compromising safety.

5. Investigate.

- Gather as much information as you can. Visit the library, search the Internet or call the WCB or OHSAH (see *Contacts*, pages 186 to 193).
- You are not required to produce a written report and you don't have to prove your case beyond the shadow of a doubt, but the more information you have, the better.

6. Take notes.

- Record who you talked to and what was said.
- If you think it might be helpful, forward your notes to the joint OH&S committee.

7. Organize support.

- Talk to co-members, other staff and reps from other unions. Ask for their support.
- If this incident might affect other members, consider mounting a campaign to bring about widespread change.

8. Get backup.

- Involve other stewards.
- Make sure there is an alternate assigned to fill in if action is required while you are unavailable.

9. Call the WCB

- Call WCB officers for information and advice.
- If, after a thorough investigation, the member and the employer can't agree, a WCB officer should be notified.

10. Don't give in.

• Take all of the legal steps available to you until the member is satisfied that the work is safe.



CHAPTER 8

138	Organizing members around health and safety
140	Organizing tools
144	Actions and campaigns
145	Organizing strategies
146	Risk mapping
150	Body mapping
152	CHAPTER OVERVIEW Top 10 tips for mobilizing the membership

Organizing members

Organizing members around health and safety

HEU stewards help members one-on-one and play an important role on OH&S committees. However, no contribution will be as effective or far-reaching as organizing the membership around health and safety issues.

Members care about health and safety

Stewards sometimes report that members just don't seem to care. However, survey after survey has shown that people *do* care about safety conditions in their workplace. Also, members are often more likely to get involved with the union over a health and safety issue than with any other issue.

Health and safety affects everyone

Almost all health and safety issues have an immediate effect on other workers. As a result, it is often easier to get many people involved in an activity that promotes health and safety.

Grievances can take a long time

While it may be the best course of action, resolving a grievance can take a long time. Some health and safety issues are too urgent to wait. By mobilizing the membership, stewards may be able to resolve a safety issue faster than through a grievance.

Member input is critical

It is difficult for HEU stewards sitting in a joint OH&S meeting to determine what, exactly, members want. A mobilized membership help stewards know what issues to put on the agenda. And a knowledgeable and active membership helps committee reps and union leaders to make the right decisions.

Of all HEU steward duties, mobilizing members brings the greatest rewards.

Activism shows that the workers are united


While joint OH&S committees can be very effective, the employer may not always act on their recommendations. Sometimes issues arise that cannot be solved through the committee. Sometimes it is necessary to get more people involved.

Organized initiatives show that HEU members are united and willing to take action. This can persuade management to act or to get back to work on issues that are stalled.

A mobilized membership prevents accidents

Organized safety initiatives raise awareness of health and safety issues. That means workers are taking fewer risks on the job. And when HEU members are actively involved in health and safety, it shows. Everyone in our workplaces – other unions and health professionals, patients and families, supervisors and managers – knows that HEU is serious about health and safety. This creates a climate where people take care, and it can save lives.

MANAGEMENT WASN'T RESPONDING TO
OUR REQUESTS FOR BETTER COOLING HERE
IN THE LAUNDRY, SO WE INSTALLED THE
POOL AS A "WORK-TO-RULE" MEASURE....




BUILDING A CULTURE OF SOLIDARITY

All union actions help to build a culture of solidarity. And it is easier to organize HEU members around health and safety than with any other issue.

Mobilizing members allows us to:

- demonstrate the strength and power of the union
- involve and empower members who have not been active
- close the gap between leaders and members
- develop new activists and leaders, and
- cultivate local self-reliance.





HEU campaigns should follow three basic principles:

- no harm to clients, patients, or the public
- minimum risk and harm to our members, and
- maximum pressure on the employer.

Organizing tools

There are many tools that can be used to organize HEU members around health and safety issues. Stewards can draw from some of these ideas to design methods that best serve the members at their workplace.

Identify yourself

Introduce yourself to members who may not know you. Make sure that everyone knows you are an HEU health and safety steward, and that they can come to you to talk about safety concerns.

- Speak up at meetings. Identify yourself as an HEU OH&S steward.
- Wear a pin or button that lets co-workers know you are a OH&S steward.
- Post your photo and contact information with OH&S postings. Let people know they can approach you to talk about safety.
- Participate in union newsletters. Talk to the editor about including OH&S steward information.

Talk to members

Talking with the membership is an ongoing job for HEU stewards. By talking with workers, stewards can identify concerns and determine solutions. Talking to members might include:

- informal conversations in the workplace
- one-on-one meetings
- group meetings
- regular membership meetings, or
- a special meeting or workshop to talk about health and safety concerns.

Conduct a member survey

Use a questionnaire or survey to learn about past accidents that may not have been reported, present concerns, or issues that could become a problem. Ask about training needs. Ask specific safety questions and find out if there are gaps in what workers need to know. Get members' ideas for actions or campaigns, or use a survey to gauge member support for planned activities.

Whatever the nature of your survey or questionnaire, consider the following guidelines:

- know your objectives
- be clear with members about the purpose of the survey
- use plain language
- ask specific questions, followed by space (or time) for members to expand on their answers
- make personal contact when distributing or collecting surveys – allow opportunities for questions
- compile data that can be easily summarized and reported
- thank everyone for their time, and
- most importantly communicate the results!

SAMPLE POSTER



HEU SAFETY QUESTIONNAIRE

Concerned about safety?

- · noise?
- lighting?
- lifting?
- allergies?
- equipment?
- air quality?

- chemicals?
- cleaners?
- evacuation plan?
- repetitive strain?
- ergonomics?
- contagious diseases?

HEU OH&S stewards in the West Wing want to know about members' safety concerns. Please fill out the questionnaire and leave it in the envelope on the bulletin board. Or talk to one of us:

— Amy Jones, John Lau and Cindy Stine HEU OH&S stewards

Please complete your survey by April 30.



WORK WITH THE LABOUR MOVEMENT

HEU stewards often
work with sister unions
in their workplace to
promote a labour
agenda on health and
safety issues.
HEU also works in
solidarity with others in
the labour movement to
promote health and
safety for all workers.
See the Contacts
section at the back of
this manual.

Build safety awareness

HEU stewards have access to current information about health and safety concerns. Use this information to educate workers so they can take action for themselves. Tools for building members' safety awareness include:

- new worker orientations
- stickers, posters, and pamphlets
- · safety policies and procedures, and
- information sessions, including videos or guest speakers.

CASE STUDY

HEU stewards at a care centre brought members' growing concerns about mould to the joint OH&S committee. Management reps said the mould wasn't serious, and would go away on its own in summer. They refused to make a formal recommendation to the employer to examine the problem.

The OH&S stewards handed out questionnaires and got an immediate response from members. They were able to show the employer that concerns about mould had increased considerably over the past year. Many staff felt the mould was making them — and patients — ill, and several members with allergies and asthma felt that their long-term health was at risk.

OH&S stewards used the survey results to get the employer to act. Working with OHSAH, the employer hired an environmental consulting company. Tests revealed that mould was a problem.

Because the mould was widespread and took time to remove, stewards used a follow-up survey to identify the areas causing the most trouble for members, and also to highlight water leaks that could cause mould in future.

The two surveys showed broad support for job action. The steward team handed out stickers for members to wear when they worked in mouldy areas. They also created mould alert posters that staff could put up in mouldy areas to alert supervisors, residents, families and the employer.

The action raised safety awareness among HEU members, strengthened union involvement, and forced the employer to keep acting on its promises.

Post on the union bulletin board

All HEU collective agreements require employers to provide a union bulletin. Items on the union bulletin board might include:

- contact information for OH&S stewards and alternates
- joint OH&S committee minutes, inspections or investigation reports
- HEU posters, notices, survey results or articles
- safety alerts from the WCB or other organizations, and
- general health and safety information.

Initiate training

HEU members who learn about safety issues and union concerns around safety will be better able to identify and eliminate hazards in their work environment. To initiate member training, you can:

- organize training or information sessions
- bring in guest instructors
- take training concerns to management, and
- report to members about training you have received.

Look for allies

Seek out sympathetic managers and joint OH&S committee reps, members of regional health boards or community health councils, workers in other HEU departments, committees or locals, and other unions or community activists.

File group grievances

If you decide to file a grievance, organize members around a general (policy) grievance. This prevents management from targeting an individual or making only cosmetic changes.

Spread the word

Let other HEU members know what you're doing to improve health and safety at your workplace. Call your local HEU newsletter editor, or call *The Guardian* editor at provincial office.

HEU members are increasingly using e-mail and the Internet to organize campaigns and keep members up to date.




Actions and campaigns

Actions and campaigns are designed to educate, mobilize, persuade, and pressure people to make changes. They let the employer know that the union is serious about health and safety. They can also be used to raise awareness with co-workers, patients, families, health care practitioners and the community.

Campaign initiatives might include:

- wearing identical buttons that refer to the safety issue
- signing petitions or sending group letters to management
- distributing or posting leaflets, notices, posters, stickers, cartoons, lists, or diagrams
- documenting the problem through interactive posters, missing person reports, or missed break calendars
- holding a meeting or organizing a rally
- wearing masks, colours or costumes, performing songs or skits, or using other direct awareness-raising tactics, or
- mounting a public campaign through handouts, letters to the editor, or phone-in shows.

Campaigns are most effective when they get people involved, get the message to management in a creative and collective way, are fun, educate people and – last but not least – bring about an acceptable resolution to a problem.



144

Keep it lively. Set a

beginning and stop

time - a short action is

usually more effective

than a long one that

loses energy.

Organizing strategies

The success of an action or campaign will usually depend on careful planning. These are some general steps to keep in mind.

Step 1: Investigate and educate

Members are most likely to get involved if they feel they have all of the information. Start by investigating all components of the problem and educating members on what you've learned. Whenever possible, involve members in the research process.

Step 2: Plan.

Clearly establish what members hope to achieve, and how they want to achieve it. Develop specific demands, not just vague ideas. Set priorities, make concrete proposals and include a timeline for action and evaluation. Work out problems until all members (and, if possible, other allies) are on-side.

Step 3: Act up

Whether the action is wearing a button, handing out leaflets, signing a petition or holding a rally, keep it lively. Set a beginning and stop time – a short action is usually more effective than a long one that loses energy.

Step 4: Report


Make a written record of the action in posters, posted minutes, a story in the local newsletter – wherever others will hear about it. Provide a synopsis at membership meetings. Make sure that members who were not involved hear about it.

Step 5: Evaluate

Briefly review the successes of the action. Did it meet members' goals? What would you do differently next time?

Step 6: Celebrate!

Organizing actions takes a lot of hard work. Be sure to set aside some time to celebrate.



EVERYTHING STARTS WITH THE MEMBERS

Any plan to prevent accidents or illness must involve HEU members from the beginning.

Members must actively participate in identifying the problems and coming up with the solutions.

Risk mapping

Risk mapping is an excellent tool for bringing together members around health and safety issues.

Workers are often reluctant to complain about safety, or even to speak up about an issue, if asked on a walk-around inspection. And even when members do speak up, it's hard to act on each problem in isolation. Also, it can be hard to get members involved in problems that don't seem to affect them directly.

With risk mapping, workers have the benefit of other people's comments. It can help some workers to work effectively in a group or committee, and can build confidence and empowerment on safety issues. It can also build solidarity so that union strength stands behind the concerns of all members.

With risk mapping, health and safety decisions start with workers, not professionals or management. This can improve morale and build the union's strength.

OH&S stewards may want to use this exercise to:

- get members talking about safety (for example, as an icebreaker at a meeting)
- identify areas to be included on inspections
- make recommendations to the joint OH&S committee
- mobilize the membership to take action on safety, and
- build solidarity among the membership.

There is nothing difficult about risk mapping.

It does not require experience or sophisticated materials. Any large piece of paper and pens will do. Use a variation of the following four steps, as they work best for you.

HOSPITAL EMPLOYEES' UNION HEALTH AND SAFETY MANUAL


You will need to decide what kind of risk mapping will work best for your workplace. These are some of the planning steps you may want to consider:

• form a planning committee

Step 1: Plan the activity

- conduct research on past incidents or known hazards
- obtain or draw a floorplan of the area
- gather supplies: essential supplies include paper and markers (as well as wall space and masking tape); optional supplies include flip charts, overhead projector, coloured markers, post-it notes (colour, if possible), selfsticking coloured dots or labels, and supporting documents such as floor or fire plans
- survey the members about their experiences
- transfer the findings onto a risk map
- decide whether you want to include all information on the map (physical layout of the area, workers (these can be stick people), drawings of any hazards that exist, including labels (e.g. "hot equipment") or whether you want to save some of this detail for the group session
- appoint a facilitator to discuss the map with workers.

No one knows more about hazards at the workplace than the workers. Risk mapping allows you to learn from their experience.



A GREAT WAY TO LEARN

Mapping is becoming a

popular education tool:

• it involves members

it uses images rather

than words, which

language barriers

individual concerns

thinking about their

workplace and their

union in a new way.

may help cross

· it shows that

may relate to

everyone, and

• it gets people

Step 2: Review the map with workers

Begin the exercise by outlining the goals of the activity and setting guidelines for confidentiality.

Present the draft map you have made. Work as a group to:

- add to the map
- make changes
- determine the extent of problems
- brainstorm action to be taken
- · set priorities.

It may be helpful to use systems to organize the map. For example, coloured markers or shapes (circles, squares, triangles)

could be used to indicate the type of hazard (physical, chemical, ergonomic) or their seriousness. For example:

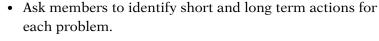
- blue = biological
- green = chemical
- red = physical
- black = stress
- purple = work design hazards

Step 3: Prioritize

Members sometimes uncover so many health and safety problems that they don't know where to begin. For prioritizing safety concerns, you may want to consider whether it is serious, easy or difficult to correct, affects a small or large group of people, or whether it is widely seen as a problem by other workers/ supervisors.

You may want to use the following activity to help prioritize the concerns that have been raised.

- Ask members to list the problems that have been identified. Record them on a chart.
- Ask questions (outlined above) to help determine the seriousness of the problem.



- Ask each member to recommend:
 - three problems that they think are "high priority"
 - three short-term solutions that they think are most important and
 - three long-term solutions that they think are most important.
- Put a check-mark beside each item as it is recommended.
- Discuss the check-marks and write out an action plan.

Step 3: Take action

The members should decide what action should be taken. Every action should include the name of the person responsible and the date by which it will be done. Action can include short term action, long term action, or both.

For example, workers may choose to:

- take action on personal concerns raised in the session
- correct a hazard themselves
- use a hazard report to request that the problem be fixed by management
- have warnings or procedures posted
- use the information to request further involvement of a health and safety professional or WCB inspector
- obtain training or education for workers who need it
- send recommendations to the joint OH&S committee
- conduct a campaign around a safety issue, or
- contact HEU or the WCB for assistance.

Finally, it may be helpful to keep the risk map posted (re-drawn on smaller paper, if necessary) and update it as improvements are made or new hazards are identified. A version of the map (or written summary) should be given to the joint OH&S committee.

HEU'S ANTI-STRESS GUIDE

Workload is one of the major factors leading to on-the-job stress, which has become out of control throughout the health care sector.



The union's anti-stress guide offers helpful information for recognizing stress, managing it, and organizing workers to eliminate it.

You may need more than one session to create the risk map and decide on action to be taken.

148

Body mapping

Use the steps set out for the risk mapping activity, working with a drawing of the human body. Include the following steps.

- Make participants as comfortable as possible. Remember
 that it is difficult for some people to talk about their own
 health concerns, and that others will easily dismiss
 concerns as "just growing older." Raise the issue of
 confidentiality; if you think you might show the map to
 the health and safety committee or to the employer, tell
 members in advance. Make sure that names aren't used on
 the map.
- Provide drawings of the front and back of the body.
- You may want to use colour markers, dots or post-it notes to identify themes, for example:

red = aches and pains

blue = cuts and bruises

green = illnesses

black = everything else

- Identify the area (eyes) and symptom (tired, sore) and then look at possible causes (computer monitor, poor lighting).
- Workers may want to complete their own body map and then work together to make a common map. Try to include the health concerns of workers who are off the job due to illness or injury.
- For the group map, consider having members mark body areas with colours dots (or pen, stickers or post-it notes) and see where there are clusters or patterns. Then go through the dots one at a time and have members explain what they represent.

1 ossible explanations for common body complaints				
head	anxiety, depression, sleeplessness, irritability	stress, some solvents		
eyes	redness, irritation, dryness, watering	dust, air quality/humidity, computer monitors (lack of eye tests or breaks)		
ears	hearing loss	noise, especially through headsets		
nose and throat	sneezing, coughing, dryness, soreness, hoarseness	air quality/humidity, dust, voice loss (overuse)		
neck and back	soreness, pain, stiffness	strain injury, stress, poor posture, poor furniture or job design, inadequate breaks		
chest and lungs	wheezing, shortness of breath	asthma, from dusty environment or other allergies		
arms, wrist and hands	pains, stiffness, soreness, pins and needles, loss of sensation in fingertips	strain injury, poor ergonom- ics, poor work routine and breaks, vibration, strain		
blood/heart	palpitations, poor circulation, high blood pressure	stress, strain injuries, solvents, shift working		
legs and knees	stiffness, aches and pains	walking/standing for long periods (see also back		

feet and ankles

pins and needles,

numbness, pain

Possible explanations for common body complaints

These are only a few possible symptoms and causes. Members will be able to identify many more.

FOLLOW THROUGH

distribute your results

Write up and

to members.

Follow through on

the action plan.

Consider sharing

results with the joint

OH&S committee.

problems, for referred pains)

rapid, repetitive foot

movements, vibration



Tips for mobilizing the membership

1. Talk to members.

- What are members' biggest safety concerns?
- What do members feel are the best solutions?

2. Plan, plan, plan.

- Research the problem.
- Research the activity or action you have planned anticipate problems. Improve on past actions.
- Assign duties to as many people as possible.

3. Be creative.

There are as many solutions as there are safety concerns.

- Stickers, buttons, posters, brochures get the message out.
- Petitions, signed banners, letters pressure the employer.
- Meetings and rallies help bring people together.
- Unusual activities can bring new enthusiasm. How about a protest picnic? Wearing only red? Making up a song or a skit, a poem or a play? An interactive poster? A phone-in?

5. Gauge member support.

- Are all members on-side? What would make it better?
- Will they show up? Are there scheduling problems? Do they need a ride? Childcare? A translator?

6. Get backup.

- Inform and involve co-workers, patients, clients and families
- Keep in touch with other stewards and union leaders, your local servicing representative, and the provincial office.
- Work with other unions ask for their support.

4. Spread the word.

- Make sure all members know about the activity well in advance. Be specific about dates and places.
- Ask for continuous member input and involvement.

7. Keep it strong and short.

- Aim for short, powerful activities and actions. Avoid over-ambitious plans that can lose energy over time.
- Always set an end time or date.

8. Be loud.


- Be seen and heard by co-workers, patients, clients and families. Take up space, and be as visible as possible.
- Make sure the employer hears about your strength and successes.

9. Report back to members.

 Report to members through postings, newsletters and membership meetings. Make sure members know what they missed.

10. Celebrate your successes!

- Report back to members about what you accomplished.
- Send news to your HEU local and the provincial office.
- Set aside time for organizers to evaluate and celebrate.



CHAPTER 9

156	Members' claims for WCB and LTD benefits
158	WCB claims
162	WCB appeals
163	Research assistance from stewards
164	Long-term disability benefits
166	Other benefits and financial support
167	Return to work programs
168	Duty to accommodate
169	HEU People with disAbilities committee
170	CHAPTER OVERVIEW Top 10 tips for supporting WCB and LTD claims

WCB and LTD claims

Members' claims for WCB and LTD benefits


While most of the work of HEU's OH&S stewards is focused on prevention, members also need the assistance of OH&S stewards when they become ill or injured at work.

When an injury or illness occurs, OH&S stewards provide members with support, information, and access to other resources. Once they have the information they need to get started, members handle WCB and LTD claims on their own or with the support of HEU staff at provincial office. However, it is important for OH&S stewards to have a general understanding of benefits so they can give injured members the best general advice.

While injured members are off the job, OH&S stewards are often their primary connection to their workplace and the union.

Stewards help injured and ill members to stay informed and continue to be active in the union. OH&S stewards can also help members return to work.

WOW. HAVING THE SAFETY STEWARDS
SUPPORT IN GETTING MY WCB CLAIM STARTED
HELPS AS MUCH AS THESE CRUTCHES!



For all WCB and LTD claims, there are three critical concerns.

Report incidents as soon as possible

Reporting is the absolute key to establishing benefits for injured or ill members. Even before a member is disabled from work, OH&S stewards should make sure that members know the importance of making a report, even for a minor back twinge or a muscle ache that may be getting worse. Members should report any work-related incident that requires them to seek medical attention, including physiotherapy, chiropractor visits or massage (which can be covered by WCB even if there is no loss of work time).

Record important details

It is critical that members keep accurate records to support their claim. Documentation is particularly important if claims are appealed. Ensure that members keep a thorough record of:

- personal notes, including details on the work incident, causes of their disability, who they talked to, how they felt each day, their mobility, and their progress
- medical visits related to the claim, including copies of lab results, specialists' reports, treatments, medications
- information from the WCB, including notes on telephone conversations and copies of letters, and
- contact with the employer, including discussions about return to work.

Keep members in touch with the union

Members away from work because of injury or illness should remain actively involved with the union. Stewards can help to direct injured or ill members to the resources they need, and provide a contact for union information. Stewards may also help members with their return to work.

WCB claims

HEU members who are injured or become ill while doing their work are eligible to apply for compensation from the Workers' Compensation Board. The WCB pays wage-loss benefits and reimburses workers for medical expenses. In some cases, WCB may also pay for a permanent disability pension or retraining for a new job.

Basic information covering compensation for workers is set out in Section 5 and 6 of the Workers Compensation Act. However, the day-to-day requirements for processing members' claims is subject to change. OH&S stewards can contact the WCB and order current information brochures by mail.

The WCB provides injured workers with information and resources to process their claim. Most members can handle claims on their own. However, it is helpful for HEU OH&S stewards to know about the WCB process so that they can help members get started, or support them if they disagree with a WCB decision.

There are a number of steps to the WCB process.

Step 1: Member receives first aid or medical attention.

Of course, when an injury or illness occurs, the member's medical needs are the first priority. A steward should be involved as soon as possible, acting as an advocate or providing support as required.

- Whenever possible, the member should see the first aid attendant first. The attendant and worker should complete WCB *Form 7A First Aid Report*.
- If necessary, the member should see their own doctor (the same day, if possible, though there is no time limit). The doctor will complete WCB Form 8 Physician's First Report.

Stewards should ensure that members understand the importance of regular doctor's visits throughout their claim. The frequency of visits should be decided between the worker, the doctor, and the WCB. Doctors provide the WCB with regular progress reports (WCB Form 11). A claim could be denied or

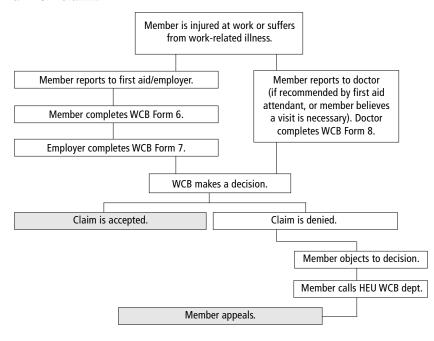
terminated if the injured worker did not seek regular medical attention to help treat their injury or illness.

Step 2: Member reports to the employer and/or applies for compensation.

As soon as possible, the member should report the illness or injury to the employer. First, a supervisor should be informed and a record should be made, even if the incident does not seem serious or the member will not be away from work.

- If the member intends to make a WCB claim, the member completes WCB Form 6 Application for Compensation & Report of Injury or Occupational Disease.
- If the member does not intend to make a WCB claim, the member completes WCB Form 6A Worker's Report of Injury or Occupational Disease to Employer.

OH&S stewards can help members to make their application as complete as possible – inaccurate and incomplete application forms are one of the most common reasons for denial or delays of a WCB claim.



Workers have one year from the date of the incident to file a WCB claim. An investigation team – including an HEU OH&S steward – should conduct an investigation as soon as possible.

The investigation report may help support a member's claim.

CLAIMS
APPEAL GUIDE
DIS MINISTER
AND COTTONICATE
AND COTTONICA

Stewards should ensure

information pamphlets

through the claims and

appeals procedures.

that members have

to help guide them

current WCB

Members should be encouraged to call their WCB adjudicator if they have questions about their claim, or their claim is taking too long. If the member prefers, stewards can call the WCB to arrange a translator. Members can also ask a steward to act as an advocate and speak with the WCB representative for them.

Workers have one year from the date of the incident to file a WCB claim. If the injury is caused by repetitive strain the one year period begins on the date of the last injury; for occupational disease, from the date the worker first became disabled by the disease.

The WCB can make an exception if there were special circumstances. Language problems have been held in the past to constitute special circumstances, as have cases where workers became disabled long after the original injury. However, any delay is likely to have a negative impact on a member's claim.

Step 3: The employer reports to the WCB.

Employers must submit a report to the WCB within three days of an injury or reported illness. The employer must complete and submit the report even if they disagree with the worker's claim

Members should not be surprised if the employer challenges their claim, even if supervisors were supportive. The WCB raises or lowers employers' WCB premiums according to the cost of the

CASE STUDY

Sally hurt her back at work in 1983. Years later, in 1995, she needed surgery. She received six months of wage loss benefits from the WCB while she recovered from her surgery. She appealed.

Later the WCB paid her a small monthly pension of \$85, saying she had a small permanent physical impairment as a result of her injury, but concluded that she could return to work as a care aide. She appealed again.

The WCB said that if she didn't return to work, this was partly caused by other non-WCB problems that represented at least 50 per cent of her disability. She appealed again. It was argued at her appeal hearing that she was disabled from all work and all the problems stemmed from her work injury in 1983.

She won! The Review Board ruled that she was entitled to receive a full loss of earnings pension, which paid her all her lost wages since 1995. She received a cheque from the WCB for over \$120,000.

WCB claims made by their employees. Some employers may try to challenge a valid claim to try to save money. For that reason, members should be aware that what they say to their employer about their injury or recovery could be submitted to the WCB to support the employer's position.

• Employers report using WCB Form 7 – Employer's Report of Injury or Occupational Disease. If the worker received first aid, Form 7A (see above) is also attached.

If the employer fails to report on time, the WCB may proceed with a claim based only on the worker and doctor reports.

Step 4: The WCB makes a decision about the claim.

Claims for compensation are considered by a WCB adjudicator once they have received the member's application, the employer's

report and the doctor's report. If more information is required, the WCB will call the worker. In general, the more complicated the claim (repetitive strain, for example), the longer it will take the WCB to investigate and make a decision.

Once there is enough information to accept the claim, a first payment will be mailed. (If the employer continues to provide regular paycheques, WCB will pay the employer).


WCB generally provides 90 per cent of a worker's pre-disability net pay. In some cases (such as with the facilities sub-sector agreement), HEU members who are permanent employees may also be entitled to an employer top-up to their full rate of pay, called "injury on duty" pay.

If WCB denies the claim, the worker will receive a letter explaining why and advising them of their right to appeal.

OH&S stewards should keep their own supply of WCB forms. They are also available from:

- the employer
- . HEU provincial office
- WCB forms department
- the WCB website.

See pages 186 to 193 for contact information.



WCB appeals

All WCB decisions are subject to appeal. Members whose wish to appeal a decision should contact HEU provincial office. A union WCB representative will handle the appeal, including representing them at a WCB appeal hearing.

Process

Members receive WCB

or a WCB staff person

return to work.

office should be

assistance, or a

pension award.

until they return to work

decides they are able to

If benefits are terminated

before a member is back

at work, HEU provincial

contacted about further

vocational rehabilitation

WCB benefits, such as

permanent disability

When an HEU member files a compensation claim, a WCB staff member decides whether to allow the claim. The member should be provided with a decision letter explaining the reasons for the decision.


If the HEU member disagrees with the decision, they can have it reviewed by the Review Division. The request must be made within 90 days of the decision date, unless there are exceptional circumstances.

If the member disagrees with the review decision, they have 30 days from the date of the decision to appeal it to the Workers' Compensation Appeal Tribunal. The WCAT is independent from the WCB. It is the final level of appeal for most issues.

Other benefits while waiting a WCB decision

While waiting for a WCB appeal, members may be eligible to receive LTD, EI, CPP or social assistance. These benefits are explained further on page 166.

Summary of review and appeal process



Research assistance from stewards

Stewards do not normally play a significant role in the claims or appeal process. However, there is one area where the expertise of a workplace OH&S steward is invaluable: providing documentation to prove that an injury or illness is work-related. This is particularly true when an injury or illness is not caused by a specific incident – such as repetitive strain injury, where the injury occurs over time.

There is often a great deal of information that is discussed and distributed through the health and safety committee that would be extremely relevant to the processing a WCB appeal. These might include:

- incident reports
- · injury statistics
- hazard control program audits (such as MSI, violence, chemical exposure control)
- WCB statistics
- WCB orders
- minutes of the OH&S committee discussing the hazard in question
- other assessments (private ergonomic assessment), and
- member interviews or surveys.

Depending on the nature of the WCB appeal, this information may help an injured worker to successfully appeal a WCB decision to deny their claim. Stewards should be able to answer members' general questions about WCB and LTD. For specific questions, members can call their servicing representative. Members who require further help, or who plan to appeal a WCB or LTD decision, should contact HEU provincial office.

Long-term disability benefits

LTD coverage was won through union bargaining. It appears in almost all HEU collective agreements. Almost all HEU members have long term disability insurance through their employer. This coverage was won through union bargaining and appears in almost all collective agreements. It applies to all regular full-time and part-time workers, regardless of whether their injury or illness is work related. If an injury or illness is work-related and the WCB denies the worker's claim, LTD benefits would then apply.

Most HEU members are insured through the Health Care Benefits Trust (HBT), whose plan is administered by Great West Life Assurance Company. Members are eligible for LTD after five months away from their job.

The requirements for LTD claims are similar to those required for the WCB, including reports to be filed by the member, the employer and the member's doctor. Support documents, such as specialists' reports, lab tests, etc., may also be required.

LTD claims should be submitted within 45 days of the member becoming eligible (such as the end of a WCB claim or the five month waiting period). It's a good idea for members to apply for LTD before their WCB benefits end.

HBT generally pays 66 per cent of the member's gross predisability pay, or 70 per cent of the first \$2,800 of current monthly earnings plus 50 per cent of the amount above \$2,800, whichever is higher (\$2,800 amount is adjusted every four years). To qualify for LTD benefits for the first two years, members must be unable to perform the duties of their own occupation. To qualify for LTD benefits after two years, members must be unable to perform the duties of any occupation for which they are qualified that pays at least 70 per cent of the current rate of pay for their former occupation.

Members unable to return to their job may be able, or required, to pursue job retraining through LTD (or through WCB, EI or HLAA programs). Members are entitled to have the union involved when they are negotiating retraining options.

Before a case is closed

Termination of LTD benefits can be appealed to a Claims Review Committee. Members should call HEU provincial office or their servicing representative for assistance.

CASE STUDY

John was a housekeeper in Kelowna. He injured his back and couldn't return to work. While the WCB considered his case, he decided to take matters into his own hands. He sold his house and moved his wife and four kids to a small town in the north.

He mortgaged his new home and started a business selling medical supplies to the community. It took a number of years, but he succeeded in earning enough to support his family.

Meanwhile, the WCB wheels turned slowly. Eventually they offered to give him \$10,000 toward his business instead of retraining him. (They had offered him a six-month community college course to become a travel agent. They had no job for him, but tried to convince him that the course would lead to reemployment.) He appealed the decision and requested that the WCB pay him over \$100,000 since that is what it cost him to move, set up his business and feed his family during the four years he was fighting with them.

Ultimately, he received \$60,000. Unfortunately, he'd also spent two years on LTD and had to repay much of the WCB money to the insurance company.

definition / noun: 1a. A Third onveying character. b. phrase, or to process of station. The act of making one's intentions.

DISABILITY

An impaired physical or mental ability.

A disability can be temporary (such as a broken leg or tuberculosis) that could eventually heal, or permanent (such as a severed spinal cord or HIV/AIDS) that will not eventually heal.

Other benefits and financial support

Members who do not have enough sick leave, or have delays with their WCB claim, may require interim financial assistance.

WCB's current policy is to mail a first compensation cheque within 17 days from when a worker is first disabled. However, in practice, it has taken HEU members several weeks, in some cases months, to process the required information and receive a first payment. This is particularly true for complicated claims or those requiring a medical investigation. Members who do not have enough sick leave benefits from the employer, or have delays with their WCB claim, may require interim financial assistance.

While waiting for their claim, members may be able to access Employment Insurance or welfare benefits. EI provides 15 weeks of assistance for workers who can provide medical evidence supporting their sickness or disability. In some cases, EI is approved faster than WCB claims. Social assistance (welfare) provides income assistance based on financial need. However, EI and social assistance must be repaid once the member begins to receive WCB or LTD benefits.

Members may also wish, or may be required, to apply for Canada Pension Plan disability benefits if their injury or illness is prolonged. CPP benefits are payable after four months of disability to those with a severe and prolonged illness or injury that prevents them from working at any job. LTD, EI and social assistance payments are normally reduced by the amount of CPP disability benefits received.

Return to work programs

Members returning to work are often at a much higher risk of reinjury or relapse. It is critical that members receive assistance to make their return to work as safe as possible.

Most HEU collective agreements set out the process for returning workers to their jobs. Some HEU workplaces also have return to work committees. These committees should be involved in work returns, even if the injury or illness seems minor.


Return to work programs should adjust to meet the needs of individual members. They might include:

- graduated return to work, such as beginning with two or four hour shifts while strength is rebuilding
- modified return to work, where tasks or equipment are changed to meet the worker's needs (funding for special equipment may be paid by WCB or LTD)
- refresher training or skills upgrading
- vocational rehabilitation to provide education or training needed for a related job, or even to start a new career (tuition and fees may be paid by WCB, LTD, or EI).

In general, members' jobs are held for two years. After two years, they may be returned to the same job, a different job at the same employer, or a new job with a different employer.

Members may want to involve the WCB's Vocational Rehabilitation Services Department. The WCB works closely with the worker, the employer, the union, and health care providers to ensure a timely and safe return to work. OHSAH can also be involved in all stages, providing technical assistance and helping acquire equipment. HBT also has a rehabilitation department to assist members on LTD who are returning to work.

Members having any difficulty returning to work should contact their servicing representative.



GET IT IN WRITING

Members who are returning to work with job modifications should receive a new job description. The job description should be reviewed by the member's doctor. If duties are added later, and the member believes they are unsafe for her, she should refuse to do the work, as set out in chapter 7.

Duty to accommodate

Under B.C. human rights law, there is a duty for employers and unions to take reasonable measures to accommodate people with disabilities. Sometimes that means removing systemic barriers or adding new equipment so that people with disabilities can be hired.

Often the duty to accommodate means that adjustments must be made so that workers who have been ill or injured can return to their jobs, or to a similar job at the same workplace.

Duty to accommodate is a complex and evolving legal issue. Each case requires a creative approach and sensitive education for those involved. HEU stewards and servicing representatives should be there to help throughout the process.

In general, the duty to accommodate requires that employers take reasonable measures to accommodate an injured or ill worker, to the point of undue hardship, such as financial losses or the safety of patients or staff. These effects must be proven and can be challenged.

HEU and employers have expressly adopted the principles of the B.C. Human Rights Code into collective agreements. The duty to accommodate may be the subject of a grievance.

Stewards who recognize a human rights issue regarding the duty to accommodate should ask the affected member to contact their HEU servicing representative as soon as possible.

THANKS FOR SUPPORTING MY
WORKPLACE RE-ENTRY, SIR! NO
OFFENSE, BUT WOULDN'T IT
BE EASIER IF WE INSTALLED
SOME RAMPS?

HEU People with disAbilities committee

HEU members who live with disabilities come together through the union's People with disAbilities committee.


The caucus works to:

- provide resources and support to members with disabilities
- educate co-workers and the union about disability issues
- advance the union's goals around disability issues, and
- work in solidarity with others outside the union.

Committee members have a wide range of experience living with disabilities. Some are working with a disability, some are away from work on WCB, LTD or CPP. Some are visibly disabled, but most live with disabilities that are not visible.

Every HEU member who has a disability is a welcome member of the committee. A steering committee of nine members is elected at HEU equity conferences and meets four times a year.

The committee sends out regular newsletters and bulletins, including information regarding WCB and LTD claims. The committee also operates a toll-free support line. See page 186 for contact information.



KEEP INJURED MEMBERS ACTIVE IN THE UNION

It is critical that stewards keep in touch with HEU members who are off the job due to illness or injury. These **HEU** members often experience isolation, loss of work-related friendships, and loss of their union involvement. It is in the union's best interest to keep regular contact with these members, and involve them in all union activities.

Under B.C. law.

measures to

with disabilities.

employers have a duty

to take all reasonable

accommodate workers

EMPLOYEE

ENTRANCE



Tips for supporting WCB and LTD claims

1. Report! Report! Report!

- Report to the employer and the WCB.
- Report even if the incident did not seem serious or the member does not intend to be away from work.

2. Advise the member to start a journal.

- Take notes after every conversation with the employer, the WCB, or health care providers.
- Take notes on how they felt each day, their mobility, their progress.
- Keep copies of all documentation, including letters and medical reports.

3. Encourage members to get everything in writing.

 Any decision made by the employer, the WCB, or another party may be subject to appeal. But first, the member will need to get the decision in writing.

4. Support member appeals.

- If a member believes they have been denied a fair claim, encourage them to start an appeal by calling HEU provincial office.
- If required, gather workplace information and OH&S committee resources to support the member's claim.

5. Keep up member contact with the WCB or LTD insurer.

- Members should be in regular contact with their WCB or LTD representative, before and after a claim is accepted.
- If necessary, offer to call the WCB to arrange a translator.

6. Support members in being strong self-advocates.

• Encourage members to direct their own claim, to speak up on their own behalf, ask as many questions as required, and appeal any decision they believe is unfair.

7. Back up members who are worn out.

• On top of their injury or illness, members may also have to endure a gruelling process to have their claims accepted or to keep them going. Offer your support. Help them to take it one step at a time and avoid burnout.

8. Keep members away from work up to date.

 OH&S stewards often receive information and updates that may be useful to members who are away from work on WCB or LTD claims. Forward information to members you think might be affected.

9. Connect members with the People with disAbilities Committee.

 Members who become permanently disabled because of an injury or illness will benefit from the support and resources offered by the People with disAbilities Committee.

9. Keep injured and ill members active in the union.

- Members are an important part of the union, even when they are not coming to work.
- Counter member isolation by keeping in regular contact. If possible, involve them in functions with co-workers.



174	OH&S steward form
175	Hazard report
176	Joint OH&S committee recommendation
177	Workplace inspection report
178	Incident investigation report
179	Workload incident report
180	Violent incident report
181	MSI early signs and symptoms report
182	Member OH&S survey
184	Joint OH&S committee self-evaluation

Forms



HOSPITAL EMPLOYEES'
UNION HEALTH AND
SAFETY MANUAL

about OH&S stewards, be included. You may also want to post this form so that whenever a change to provincial office this information to keep you informed about workplace. HEU will use stewards at your steward form addresses should not stewards. If so, home reach their OH&S members know how to takes place. Forward a new form health and safety issues. information for OH&S the names and contact the provincial office of Use this form to notify For more information

EMPLOYEE
CUPE

OH&S stewards

LOCAL NAM	1E			DATE
Facility name	and mailing addre	ss		
UNION C	O-CHAIR	☐ Female	☐ Male	
NAME	First name		Last name	
HOME ADDRESS	Street			
	City		Postal code _	
НОМЕ	Tel	Fax _		E-mail
WORK	Tel	Fax _		E-mail
OH&S ST	EWARD	☐ Female	☐ Male	
NAME	First name		Last name	
HOME ADDRESS	Street			
	City		Postal code _	
НОМЕ	Tel	Fax _		E-mail
WORK	Tel	Fax _		E-mail
OH&S ST	EWARD	☐ Female	☐ Male	
NAME	First name		Last name	
HOME ADDRESS	Street			
	City		Postal code _	
HOME	Tel	Fax _		E-mail
WORK	Tel	Fax _		E-mail
ALTERNA	TE	☐ Female	☐ Male	
NAME	First name		Last name	
HOME ADDRESS	Street			
	City		Postal code _	
НОМЕ	Tel	Fax _		E-mail
WORK	Tel	Fax _		_ E-mail

Does your facility have two joint OH&S committees with management – one with all unions and one just HEU? \square YES \square NO



HEU health and safety hazard report form

Use this form to make a formal report of a hazard that requires action from the employer. The form is particularly helpful for taking action outside of joint OH&S committee meetings or following up on formal workplace inspections.

For more information about identifying and correcting hazards, see pages 88 to 95.



Health and safety hazard report

Date	Time	Area	Hazard rating	
HEU OH&S stewa	ard		Phone	
Submitted to			Date of submission	
Description of ar	ea containing the ha	zard		
Hazard and dang	ger involved			
	gee			
Action taken				
Follow-up requir	red			
Copies sent to:		☐ Joint OH&S committed	e management co-chair	
		mittee union co-chair	ont)	
	υ Other (salety oπ	icer, maintenance departm	eny	



committee
recommendation
form
The joint OH&S committee should use a standard form for submitting recommendations to the employer. This form is adapted from the WCB. For more information about joint OH&S committee recommendations, see



10	Date		
From Joint OH&S committee			
Co-chair signature – employer representative	Co-chair signature – worker representative		
Please respond by:	(Within 21 calendar days)		
OH&S issue (Give a short, clear and complete description of the issue	e. Describe what, why, who, where and when.)		
Committee recommendation (Include reasons for your recommendation. For complex frame for implementation/completion. Attach another p			
cc: Appropriate manager, safety coordinator, etc.			
Employer response (If you accept this recommendation please include a time please include your reasons.)	e frame for completion. If you reject the recommendation,		
	Signature(Department head or designate) Date returned		
	Date returned		

Committee comments (Note any follow-up or additional action required by the committee)



HEU workplace inspection report form
The employer should provide an inspection form, but this form can also be used. It is based on a WCB sample employer form.
The employer may provide an inspection checklist. A union checklist is set out on pages 98 to 99 of this manual.
For more information about inspections, see chapter 5.



Date

Workplace inspection report

Area

Area Hazard	Action taken	Hazard rating	Follow-up
надаги	Action taken	rating	rollow-up



HOSPITAL EMPLOYEES.

investigation
report form
Investigate and report all incidents, even for a minor injury or near-miss.
The employer should provide an investigation form and/or WCB form.
WCB forms can be ordered by stewards directly from the WCB free of charge or downloaded from the WCB website (see page 192).
This form is based on a WCB sample employer form.
The employer may also



Incident investigation report

about investigations, see

For more information

is set out on pages 118 to

provide an investigation checklist. A union checklist

119 of this manual.

MEITIDEI			Age Jex
Length of service	e	Time on present job	Occupation
Date of accident Time of accident _			Date of report
Nature of incide	nt		
Member's accoun	nt of the incident		
	contributing factors		
Recommended c			Action by
Management rev	view by		Date to be implemented
Investigation tea	ım		
Copies sent to:	☐ Member involved☐ Joint OH&S comm☐ Other (safety office	nittee co-chairs	pervisor nt OH&S committee union reps t)





information of OH&S

Use the space at the bottom of this form to where the form should be submitted, and the name and contact

Note to stewards

workload campaigns. committee and for HEU action on the OH&S information for union Use this form to gather

incident form



Workload incident report

This report will help HEU and your workplace Occupational Health and Safety stewards to act on workload issues and make recommendations to the employer through the joint OH&S committee.

Workplace/department		Date		
Workload probler	m			
Check all that apply:	☐ not enough staff scheduled☐ missed break/short meal break	☐ absent staff not replaced☐ unscheduled shift extension		
How has this probler	m affected others – patients, residents,	clients, workers?		
What tasks could not	t be completed?			
Is this an isolated inc	ident or a regular problem?			
			_	
How did the employe	er (supervisor) respond to your conceri	1?		

If workload is causing a serious safety hazard:

- contact your HEU OH&S steward or shop steward
- file a hazard report with your supervisor, and
- consider your obligation to refuse work that is unsafe.



Use this form to gather information on violent incidents, including threats. It is adapted from the WCB publication Care: Five steps to an Preventing Violence in Health incident form



Violent incident report

Member		Job title	We	ork location
Nature of incider	nt			
Date and time of	incident		Location of	incident
Witness name an	d contact information			
Date and time re	ported to supervisor		Supervisor's	name
Member's accour	nt of the incident			
Basic cause and c	ontributing factors			
Immediate action	n taken			
Recommended co	orrective action		Action by _	
Incident investiga	ation initiated?			
Reported to police	ce? (provide report number)			
Member provide	d: 🗖 defusing? (within 8 hrs)	☐ debriefing? (within 72 hrs)	$oldsymbol{\square}$ advised to consult physician
Inspection team				
Copies sent to:	☐ Member involved ☐ Joint OH&S committee co- ☐ Other (safety officer, main	chairs 🖵 Jo		nittee union reps



HOSPITAL EMPLOYEES'
UNION HEALTH AND
SAFETY MANUAL

bottom of this form to add: where the form should be submitted, and the name and contact

Use the space at the

Note to stewards

72 to 73.

and reporting. about MSI, see pages without careful records to resolve the problem member aches and pains musculoskeletal injuries WCB claim for difficult to establish a Note that it is very and to create a record that could become serious. Use this form to report For more information Submit it to a supervisor

HEU MSI early signs




MSI early signs and symptoms report

information of OH&S

This form is for HEU members who may be experiencing early signs and symptoms of musculoskeletal injury. Complete the form and submit it to a supervisor to resolve the problem and to create a record in case the problem becomes more serious.

Name			Date		
Occupation					
Department		Ho	w long in present job		
Place a check by t	he word(s) that best descr	ibe the problem:			
What part of the	body is hurting?				
aching pain swelling	numbnessweaknessstiffness	tinglingcrampingloss of colour	burningreduced range of motionother		
How severe is the	e problem?	(now)	(when it was worst)		
	ere, (5-8) hurts but not interitation but want to report	ense pain, (3-4) some discomfo	ort but can continue to work		
Is there any parti	cular task that seems to ma	ake the problem worse while	you are performing it?		
Is there any partic	cular task that seems to ma	ake the problem worse after	you have performed it?		
THIS SECTION IS 1	TO BE FILLED OUT BY THE MEN	//BER'S SUPERVISOR			
Please verify jo	b task information provide	ed by employee and the corre	ctive changes taken:		
Signature			Date		





Use the space at the

Note to stewards

efforts were useful.

publicize the results so

Compile the data and

that members know their

workplace.

meet the needs of your

If possible, adapt it to

member concerns. Use this survey to identify


CONTINUED ON NEXT PAGE

HEU MEMBER SURVEY OH&S questionnaire

This questionnaire will help HEU OH&S stewards to identify and act on members health and safety concerns. All safety concerns identified through this questionnaire will be presented as general union concerns to the joint OH&S committee. If you need help with a safety concern specific to you, please contact your HEU OH&S steward.

Type of work			
What is your job?			
Do you usually work during the day or at night? \Box da	ay 🖵 night	lue both	
How many hours to you work each week?			
Work conditions			
My job requires me to work very fast		☐ agree	☐ disagree
My job involves a lot of repetitive work		□ agree	☐ disagree
My supervisor is willing to listen to me when there are probl	☐ agree	☐ disagree	
Workload			
I usually have enough time to get my job done		☐ agree	☐ disagree
I take all of my regularly scheduled breaks		☐ agree	☐ disagree
I am not asked to do an excessive amount of work		☐ agree	☐ disagree
Infectious disease			
How often do you:			
give injections or draw blood?	☐ regularly	occasionally	☐ never
handle instruments contaminated with blood	☐ regularly	occasionally	☐ never
handle patients' blood, tissues or other bodily fluids	☐ regularly	☐ occasionally	☐ never
Ergonomics			
Do you do heavy lifting on your job?	☐ regularly	lue occasionally	☐ never
Do you work on a computer keyboard?	$oldsymbol{\square}$ regularly	lue occasionally	🗖 never
Does your work require a lot of repetitive hand movement? If yes, do you suffer any kind of strain, pain, aches or other s lifting? What kind of symptoms?	symptoms that you	_	never nociated with
Physical safety			
Are there any of these potential hazards where you work?	☐ objects falling of	on you 🛭 slipping	and/or falling
\square burns \square electric shock \square excessive heat \square physical att	acks 🖵 other		





\sim					
Ch	е	m	ı	ca	IS

Have you received written information about the hazards of wor	king with	these che	micals?	☐ yes ☐ no
Have you been trained to properly handle these chemicals?				☐ yes ☐ no
After working with these chemicals, do you ever notice: diff burning sensation in eyes or throat skin rashes or redness	-	_		s 🗖 dizziness
Have you ever had "burns" from the chemicals or products you w	ork with?	?		uges uno
If yes, please describe				
Respiratory hazards				
The air in my work area does not circulate well	☐ yes	☐ no	🗖 not su	ıre
The air in my work area is often stuffy or stale	□ yes	□no	☐ not su	ıre
My work area is too crowded	☐ yes	□no	☐ not su	ıre
My work area is dusty	☐ yes	□no	not su	ıre
I often have sore throats, cough or runny nose	☐ yes	□no	not su	ıre
My co-workers often have sore throats, cough or runny nose	☐ yes	□no	not su	ıre
If yes to either, do you believe these symptoms are work related? If yes to any of the above, what do you think is causing these sym		□ no	☐ not su	ure
If yes to any of the above, what do you think is causing these syn		□ no	□ not su	ure
If yes to any of the above, what do you think is causing these sym		□ no		
If yes to any of the above, what do you think is causing these sym Health and safety perceptions I was trained to do my job safely	nptoms?	□ no	□ agree	□ disagree
If yes to any of the above, what do you think is causing these sym	nptoms?	□ no		
If yes to any of the above, what do you think is causing these sym Health and safety perceptions I was trained to do my job safely I know the policies and procedures for safety hazards in my work	nptoms?		□ agree	☐ disagree☐ disagree
If yes to any of the above, what do you think is causing these sym Health and safety perceptions I was trained to do my job safely I know the policies and procedures for safety hazards in my work I am familiar with WCB regulations about the kind of work I do	place	to do	□ agree	☐ disagree☐ disagree
Health and safety perceptions I was trained to do my job safely I know the policies and procedures for safety hazards in my work I am familiar with WCB regulations about the kind of work I do I know that I have a legal obligation under the WCB regulations	place	to do	□ agree □ agree □ agree	☐ disagree ☐ disagree ☐ disagree
Health and safety perceptions I was trained to do my job safely I know the policies and procedures for safety hazards in my work I am familiar with WCB regulations about the kind of work I do I know that I have a legal obligation under the WCB regulations work that I think may cause a health or safety risk to me or another.	place to refuse the persor	to do	□ agree □ agree □ agree	☐ disagree ☐ disagree ☐ disagree ☐ disagree
Health and safety perceptions I was trained to do my job safely I know the policies and procedures for safety hazards in my work I am familiar with WCB regulations about the kind of work I do I know that I have a legal obligation under the WCB regulations work that I think may cause a health or safety risk to me or anoth	place to refuse the persor	to do	☐ agree ☐ agree ☐ agree ☐ agree ☐ agree	☐ disagree ☐ disagree ☐ disagree ☐ disagree ☐ disagree ☐ disagree
Health and safety perceptions I was trained to do my job safely I know the policies and procedures for safety hazards in my work I am familiar with WCB regulations about the kind of work I do I know that I have a legal obligation under the WCB regulations work that I think may cause a health or safety risk to me or anoth received a health and safety orientation when I started my job I received a union health and safety orientation when I joined HEI know my HEU OH&S stewards	place to refuse the persor	to do	□ agree □ agree □ agree □ agree □ agree □ agree	disagree disagree disagree disagree disagree disagree disagree
Health and safety perceptions I was trained to do my job safely I know the policies and procedures for safety hazards in my work I am familiar with WCB regulations about the kind of work I do I know that I have a legal obligation under the WCB regulations work that I think may cause a health or safety risk to me or anoth I received a health and safety orientation when I started my job I received a union health and safety orientation when I joined HE	place to refuse ther person	to do	□ agree	disagree disagree disagree disagree disagree disagree disagree disagree
Health and safety perceptions I was trained to do my job safely I know the policies and procedures for safety hazards in my work I am familiar with WCB regulations about the kind of work I do I know that I have a legal obligation under the WCB regulations work that I think may cause a health or safety risk to me or anoth I received a health and safety orientation when I started my job I received a union health and safety orientation when I joined HE I know my HEU OH&S stewards I regularly hear news from the joint OH&S committee from HEU OH	aplace to refuse ther persor U OH&S stevenployer	to do	agree	disagree
Health and safety perceptions I was trained to do my job safely I know the policies and procedures for safety hazards in my work I am familiar with WCB regulations about the kind of work I do I know that I have a legal obligation under the WCB regulations work that I think may cause a health or safety risk to me or anoth I received a health and safety orientation when I started my job I received a union health and safety orientation when I joined HE I know my HEU OH&S stewards I regularly hear news from the joint OH&S committee from HEU OH I regularly hear news from the joint OH&S committee from the end of the safety orientation when I safety or the sa	place to refuse the persor EU OH&S steve mployer ure my he	to do n vards	agree	disagree



HOSPITAL EMPLOYEES'
UNION HEALTH AND
SAFETY MANUAL

committee
self-evaluation
form
Use this form as part of
the committee's yearly
evaluation. It is adapted
from the WCB Joint OH&S
committee Reference Guide
and Workbook,
June 2000.
For more about
committee functions
and best practices,
see chapter 2.




Joint OH&S committee self-evaluation

YES	NO		
		Committee	structure
		Has written t	erms of reference.
			our committee members, half representing workers.
		-	lly by employer and union co-chairs.
			ork locations of members and alternates are posted.
		Has received	OHSAH or other training totalling 8 hours per year for each member.
		Meetings	
			t once a month.
		_	gendas in advance to allow preparation.
			ites to ensure that action has been taken.
			discusses inspection reports.
			discusses investigation reports.
			ugh time to complete agenda items, including new issues.
			inutes to employer and workers.
		Posts last thre	ee minutes and keeps accessible two-year archive.
_		Duties and	
			alth and safety concerns and recommends action.
			rker concerns and acts quickly.
			workers, employer and others when required.
			oyer on workplace programs and monitors their effectiveness.
			oyer on education programs and monitors their effectiveness.
			sentatives to participate in inspections, as required.
			sentatives to participate in investigations, as required.
		Ensures that	inspections and investigations are carried out.
			recommendations
			rites recommendations when required.
			tions are direct, do-able and complete (the employer does not need to request explanation).
		Co-chairs are of health or s	aware that they may report to WCB if committee is unable to reach agreement on matters afety.
			aware that they may report to WCB if the employer rejects recommendations or does not
		reply within 2	
		Scoring	
		Score four po	ints for each Yes item.
		Less than 36	Immediate action should be taken. An effective committee is not in place.
		37 to 60	Some committee activities exist, but planning and organization is required.
		61 to 83	Committee is active but needs some improvement.
		84	Committee meets recommended minimum WCB compliance.
		84 to 100	Committee meets or exceeds WCB compliance.

Action plan

The checklist should be used to create an action plan for improvements to the committee. Set target dates and, if appropriate, the committee members responsible.



186 Hospital Employees' Union

188 Labour contacts

190 Health and safety contacts

192 WCB offices

Contacts



Hospital Employees' Union

Provincial Office

5000 North Fraser Way, Burnaby, B.C. V5J 5M3 Toll-free: 1-800-663-5813 • Tel: 604-438-5000 Fax: 604-739-1510 • E-mail: heu@heu.org

OH&S department and WCB enquiries

To reach an OH&S staff person or an HEU officer who handles WCB claims, call your regional office and ask to be put through to the appropriate person.

The HEU People with disAbilities Committee

Tel: 1-800-663-5813, extension 514. Lower Mainland 739-1514 The committee has regional representatives: call the committee phone line for more information.

E-mail: pwd-info@pop.alberni.net

Web: www.alberni.net/PeopleWithdisAbilities/

HEU Regional offices

Northern Regional Office

1197 Third Avenue, Prince George, B.C. V2L 3E4 Toll-free: 1-800-663-6539 • Tel: (250) 564-2102

Fax: (250) 562-3645

Okanagan Regional Office

Suite 100 160 Dougall Road South, Kelowna, B.C. V1X 3J4

Toll-free: 1-800-219-9699 • Tel: (250) 765-8838

Fax: (250) 765-0181

Kootenay Regional Office

745 Baker Street, Nelson, B.C. V1L 4J5

Toll-free: 1-800-437-9877 • Tel: (250) 354-4466

Fax: (250) 352-6999

Vancouver Island Regional Office

#201 – 415 Gorge Road East, Victoria, B.C. V8T 2W1

Toll-free: 1-800-742-8001 • Tel: (250) 480-0533

Fax: (250) 480-0544

Vancouver Island Regional Office

(Nanaimo site)

#604 – 495 Dunsmuir Road, Nanaimo, B.C. V9R 6B9

Toll-free: 1-800-347-0290 • Tel: (250) 754-5558

Fax: (250) 754-5578

Vancouver Island Regional Office

(Courtenay site)

#101 – 600 Comox Road, Courtenay, B.C. V9N 3P6 Toll-free: 1-800-624-9940 • Tel: (250) 334-3403

Fax: (250) 334-3282

Members on the
People with disAbilities
Committee have a
wealth of experience
with claims and return
to work, and can offer
advice and support.



Labour contacts

B. C. Federation of Labour

5118 Joyce Street, Suite 200, Vancouver, BC V5R 4H1

Tel: (604) 430-1421 • Website: www.bcfed.com

E-mail: bcfed@bcfed.com

HEU is a member of "the Fed," which represents 450,000 workers through their unions. The Fed promotes the health and safety of workers through union education and political action.

B.C. Nurses' Union

4060 Regent Street, Burnaby, BC V5C 6P5 Tel: (604) 433-2268 • Website: www.bcnu.org

BCNU represents 26,000 registered nurses and registered psychiatric nurses across B.C. HEU works with sisters and brothers at BCNU to advance shared goals and to fight for quality public health care in B.C.

Canadian Labour Congress

Suite 201 – 5118 Joyce Street, Vancouver, BC V5R 4H1

Tel: (604) 430-6766 • Website: www.clc-ctc.ca

E-mail: pacific@clc-ctc.ca

Through CUPE, HEU is also a member of the CLC, Canada's largest labour organization. Like the B.C. Federation of Labour, the CLC promotes the health and safety of workers through union education and political action.

Canadian Injured Workers Alliance

PO Box 10098, Thunder Bay, Ontario P7B 6T6
Tel: (807) 345-3429 • Toll Free: 1-877-787-7010
Website: www.ciwa.ca • E-mail: ciwa@norlink.net
CIWA is a national network of injured worker groups that provides
a forum for exchanging information and experiences of injured
workers groups across Canada.

Canadian Union of Public Employees

Suite 500, 4940 Canada Way, Burnaby, BC V5G 4T3 Tel: (604) 291-1940 • Website: www.cupe.bc.ca

CUPE National – Health & Safety Branch: 21 Florence St., Ottawa Ontario K2P 0W6 • Tel: (613) 237-1590 • Website: www.cupe.ca • E-mail: cupehs@cupe.ca

HEU is part of CUPE – the largest union of health care and public sector workers in Canada. CUPE National's Health & Safety Branch coordinates OH&S resources for locals across Canada. A regional health and safety representative can be reached at the B.C. office.

Health Sciences Association of B.C.

Suite 300 – 5118 Joyce Street, Vancouver, BC V5R 4H1
Tel: (604) 439-0994 • Website: www.hsabc.org
HSA represents 10,000 health care and social services
professionals across B.C. HEU works with sisters and brothers at
HSA to advance shared goals and to fight for quality public
health care in B.C.

International Labour Organization

Occupational Health and Safety Branch Secretariat,
4 route des Morillons, 1211 Geneva 22, Switzerland
Tel: (41 22) 799-6715 • Website: www.ilo.org
The ILO is a United Nations specialized agency established in
1919 to seek the promotion of social justice and internationally
recognized human and labour rights. The ILO formulates
international labour standards, and provides resources to
advance the health and safety of workers around the globe.

RESOURCES AT CUPE NATIONAL

The Health and Safety Branch of CUPE national office maintains an extensive database and resource library.

The branch can provide members with guidelines, back-grounders, fact sheets, alert sheets and briefs on topics ranging from ventilation and repetitive strain, to guidelines for health and safety programs or violence prevention.

Contact CUPE to find out more.



Health and safety contacts

Association of Workers' Compensation Boards of Canada

6551 Mississauga Road, Mississauga, Ontario L5N 1A6 Tel: (905) 542-3633

The AWCBC provides information and advisory services to member organizations – such as B.C.'s WCB – and other interested parties. Publishes annual work injury statistics.

Canadian Centre for Occupational Health and Safety

250 Main Street East, Hamilton, Ontario L8N 1H6 Tel: (905) 572- 4400 • Toll- free: 1- 800- 263- 8466

Website: www.ccohs.ca • E-mail: inquiries@ ccohs.ca CCOHS is a national corporation governed by a council with representatives from employers, labour and government. CCOHS offers information, products and services.

Canadian Standards Association

Head Office: 178 Rexdale Boulevard, Rexdale, Ontario M9W 1R3 Tel: (416) 747-4044

CSA provides resources and research documents for safety standards in Canada.

Guide to Occupational Health and Safety Information in B.C.

The Guide to Occupational Health and Safety Information in B.C. is managed by the WCB. It provides health and safety information in three parts: a directory of information centres, annotated lists of Internet sites and CD-ROM databases, and a bibliography of printed material. It can be accessed online at www.worksafebc.com

Institute for Work and Health

250 Bloor Street East, Suite 702, Toronto, Ontario M4W 1E6

Tel: (416) 927-2027 • Web: www.iwh.on.ca

E-mail: info@iwh.on.ca

IWH is devoted to the study of work-related injuries and disabilities, the Institute offers a wide selection of research publications for free or at nominal charges.

The National Institute of Disability Management and Research

3699 Roger Street, Port Alberni, BC V9Y 8E3

Phone: (250) 724-8781 • Website: www.nidmar.ca

NIDMAR help employers and unions implement disability management programs. It offers materials such as videos, how-to manuals, outreach support and research information.

Occupational Health & Safety Agency for Healthcare in B.C.

Suite 301 – 1195 West Broadway, Vancouver, BC V6H 3X5 Tel: (604) 775-4034 • Website: www.ohsah.bc.ca

OHSAH is an independent body that works with unions and employers to improve the health and safety of health care workers in B.C. An overview of OHSAH is provided on page 21.

U.S. Occupational Safety & Health Administration

OSHA Coordinator for International Affairs Room N3641, 200 Constitution Avenue, Washington, D.C. 20210 Tel: (202) 693-2400 • Website: www.osha.gov

OHSA is the branch of the U.S. Department of Labor that establishes and enforces protective work standards.

Workers Health and Safety Centre

15 Gervais Drive, Suite 802, Don Mills, Ontario M3C 1V8 Tel: (416) 441-1939 • Toll- free: 1-888-869-7950

Website: www.whsc.on.ca

WHSC is an Ontario health and safety organization providing information and resources about worker's safety.



Workers' Compensation Board of B.C.

The WCB was established in 1917 as an independent body to oversee the health and safety of workers in B.C. An overview of the WCB is provided on pages 16 to 20.



www.worksafebc.com

publications and forms

from the WCB website.

can be downloaded

Some resources,

Health and Safety Emergency and Accident Reporting

Tel: (604) 276-3100 • Toll Free: 1 888 621-SAFE (7233) After Hours: Toll free 1-866-WCB-HELP (922-4357)

Provincial office

Street Address: 6951 Westminster Highway, Richmond, B.C. Mail: PO Box 5350 Stn Terminal, Vancouver B.C., V6B 5L5 Tel: (604) 273-2266 • Toll Free: 1 888 621-SAFE (7233)

Claims Inquiries: (604) 231-8888 • Toll Free: 1 888 967-5377.

To order WCB publications, videos or forms

A publications catalogue, as well as some downloadable publications and forms, are available from the WCB website.

To purchase materials, contact Benwell Atkins Moore at 1-866-271-4879, or email moore-wcb.customer. service@ca.moore.com

To purchase a copy of the WCB Regulation, contact Crown Publications at (250) 386-4636, by email to crown@pinc.com, or on the Internet at www.crownpub.bc.ca

Abbotsford

Street Address: 2774 Trethewey Street, Abbotsford B.C.

Mail: PO Box 2098 Stn Delivery Centre, Abbotsford B.C., V2T 3X8

Tel: (604) 556-2060 • Toll Free: 1 800 292-2219

Courtenay

801 – 30th Street, Courtenay B.C., V9N 8G6 Tel: (250) 334-8745 • Toll Free: 1 800 663 7921

Claims Inquiries: Tel: 1 877 280-1515

Kamloops

321 Battle Street, Kamloops B.C., V2C 6P1
Tel: (250) 371-6003 • Toll Free: 1 800 663-3935
Claims Inquiries: 1 888 922-6622

Kelowna

2045 Enterprise Way, Kelowna B.C., V1Y 9T5 Tel: (250) 717-4313 • Toll Free: 1 888 922-4466

Claims Inquiries: 1 888 922-6622

Nanaimo

4980 Wills Road, Nanaimo B.C., V9T 6C6
Tel: (250) 751-8040 • Toll Free: 1 800 663-7382
Claims Inquiries: Tel: 1 877 280-1515

Nelson

524 Kootenay Street, Nelson B.C., V1L 6B4 Tel: (250) 352-2824 • Toll Free: 1 800 663-4962 Claims Inquiries (Toll Free) • 1 888 922-6622

Prince George

1066 Vancouver Street, Prince George B.C., V2L 5M4 Tel: (250) 561-3700 • Toll Free: 1 800 663-6623 Claims Inquiries: (250) 561-3715

Terrace

4450 Lakelse Avenue, Terrace B.C., V8G 1P2 Tel: (250) 615-6605 • Toll Free: 1 800 663-3871 Claims Inquiries: 1 800 663-6623

Victoria

4514 Chatterton Way, Victoria B.C., V8X 5H2 Tel: (250) 881-3418 • Toll Free: 1 800 663-7593 Claims Inquiries: Tel: 1 877 280-1515



Office hours are usually 8:30 a.m. to 4:30 p.m., Monday to Friday.

Claims enquiries hours are usually 7 a.m. to 7 p.m., Monday to Friday.



Glossary for beginners

This list provides simple definitions for some of the key words used in this manual. If you need help understanding words that are not listed here, ask other stewards, your local servicing representative, or the OH&S department at HEU provincial office.

accident An unexpected event that causes injury or

damage.

A review of a decision made by an

inspector, court or tribunal, requested by persons who disagree with the decision.

A method of settling disputes whereby arbitration

> another person (or group) makes a decision for the two parties. Arbitration is often the

last step in the grievance process.

audit A review of the employer's activities to

protect the health and safety of workers.

(also collective bargaining) A method of bargaining

determining wages, hours, and other conditions of employment through direct negotiations between the union and

employer.

A substance or agent that causes cancer.

ceiling limit The maximum level of exposure to a

hazard that is allowed at any time.

collective agreement (also known as a *contract*) An agreement in

collective See bargaining. bargaining

An infectious disease that can be spread communicable

from person to person or animals to

humans.

A worker who provide service to the community worker

> community in private homes or other locations, including social service workers. The work location may be mobile or fixed.

(See in-patient facility).

Payments made to someone who has been compensation

injured or has lost property.

See collective agreement.

An impaired physical or mental ability. A disability

> disability can be temporary (such as a broken leg or tuberculosis) that could eventually heal, or permanent (such as a severed spinal cord or HIV/AIDS) that will

not eventually heal.

The legal duty of employers to take

accommodate

reasonable steps to employ (or return to

work) people with disabilities.

(also worker) A person who works under employee

a contract of employment or

apprenticeship, whether express or

implied, oral or in writing.

A person, business, government, employer

> organization, society, firm, etc. that employs workers. In this manual, "employer" may also refer to managers or supervisors who have been given responsibility for meeting

employer obligations.

writing between the union and the employer. It covers everything from what people will be paid to steps the employer will take to improve worker safety.

environment See workplace environment.

equipment Machine, appliances, apparatus or tools.

ergonomics The field of study that deals with designing

or changing work environments to meet the needs of workers. Ergonomics considers the human body, movement, and

human behaviour to avoid illness and injury, such as *MSI*.

first aid Help given to an injured or ill person until proper medical treatment is available.

grievance A complaint against the employer by the

union. The procedure for handling a grievance is set out in the collective

agreement.

azard Something that could cause harm. See also

health hazards and safety hazards.

health and safety See OH&S.

health and safety See joint OH&S committee.

health hazards Objects or situations that can cause illness,

either acute (immediately detected) or chronic (developing over a longer period).

incident An accident, situation or near-miss that

caused harm, or could have caused harm.

injury Physical or emotional harm to an

individual resulting in broken bones, lacerations, bruises and contusions, scratches, bites, breaks in the skin, strains and sprains, or other pain and discomfort,

immediate or delayed.

in-patient facility A hospital, convalescent hospital, nursing

home, board and care facility, homeless shelter, developmentally disabled facility, correction facility or any facility which provides 24 hour staffing and health care, supervision and protection. (See

community worker).

inspection A formal, routine check of the workplace

to identify and control hazards.

inspector A person participating in an inspection.

investigation A careful examination of the sequence and

cause of events that led to an incident.

joint OH&S A health and safety committee that is

committee made up of employer and union

representatives. The WCB requires a joint OH&S committee in all workplaces with more than 20 workers. HEU collective agreements also allow for separate joint

OH&S committees to address HEU issues.

labour movement Unions working together to improve

conditions for all workers.

local Like many unions, HEU is divided into

locals that represent members within a large facility or a small geographic region. Locals have their own staff, elect their own

officers, and conduct day-to-day

administration of the collective agreement.

legislation Written laws (such as the Workers

Compensation Act and the WCB

Regulation).

If you need help understanding words that are not listed here, ask other stewards, your local servicing representative, or the OH&S department at HEU provincial office. long term disability LTD generally refers to insurance programs

that provide income to injured or ill HEU members who are away from work for long

periods.

Data Sheet (MSDS)

Material Safety A form containing information on a chemical product. Employers must have an MSDS available to workers for each hazardous chemical used in the workplace.

member In this manual, a *member* is someone who belongs to the Hospital Employees' Union.

mental harm

Anxiety, fear, depression, inability to perform job functions, post traumatic stress syndrome, inability to sleep or other manifestations of emotional reactions to an assault or abusive incident.

To train someone by giving guidance and feedback. Experienced HEU stewards act as mentors for new stewards.

musculoskeletal

injury (MSI)

An injury or disorder of the muscles, tendons, joints, nerves, blood vessels or related soft tissue, including sprain, strain or inflammation. MSIs are often caused by routine tasks, such as lifting, pulling, carrying, reaching or repeating the same movements over and over.

An incident that could have caused injury or illness, but did not.

negligence A legal concept referring to the failure to take the reasonable care required.

OH&S The term occupational health and safety refers to the health and safety of workers on the job.

OH&S steward

A worker appointed by union members to represent them on health and safety issues.

OHSAH

The Occupational Health and Safety Agency for Healthcare in B.C. works with unions and employers to improve the health and safety of health care workers.

personal protective equipment (PPE)

Equipment or clothing provided as a "last resort" measure to protect an employee against one or more risks to his or her health and safety.

regulations

(as in the WCB Regulation) Safety rules set out by the Workers' Compensation Board, that all employers in B.C. must follow.

The chance that a hazard will cause harm.

risk assessment A tool used to determine the risks involved with a particular activity.

safetv

See OH&S.

safety committee

A committee established by the employer to monitor safety matters at a place of work. Under the WCB Regulation, employers are required to set up a joint OH&S committee, where half of the committee representatives are elected by the union.

safety program

(also *OH&S program* or health and safety program) A document or collection of documents outlining the employer's commitment to health and safety.

steward

(also shop steward) A union member elected to represent members on union issues. OH&S stewards are elected to represent members on health and safety issues.

(see also union caucus) A collection of steward team

stewards who work together on a particular

issue.

An organization of workers that have come

together to further their rights and bargain

collectively with employers.

union activist A union member who actively participates

in union activities.

The union representatives on a committee. union caucus

> (For example, HEU stewards on the joint OH&S committee meet on their own as a

union caucus.)

universal precautions

Safety steps that are taken regardless of whether a known risk is present. For

example, using gloves when handling body fluids of all patients, not just those who are known to have an infectious disease. (Also

known as a "standard precaution.")

An act or attempted act by a person (such violence

as a patient, resident or visitor) to use force that can cause injury. This includes threatening statements or behaviour that

gives a worker reasonable cause to believe

they are at risk.

WCB The Workers' Compensation Board (in this

manual, specifically the Workers' Compensation Board of B.C.), an independent public body that oversees worker health and safety in the province. "WCB" may also refer to the compensation

that the WCB pays to injured or ill workers.

Compensation Act and WCB Regulation

Laws and rules governing health and

safety in B.C. workplaces.

The Workplace Hazardous Materials WHMIS

> Information System is a federal program with a goal of increasing safety by

informing workers about hazardous

materials used on the job.

worker See *employee*.

The term often given to workers who

represent non-unionized employees in the representatives

workplace.

Conditions pertaining to the workers' job working conditions

environment, such as hours of work, safety,

rest periods, etc. Many of these are included in the collective agreement and

subject to collective bargaining.

Any place where a worker is (or is likely to workplace

> be) engaged in their work. Depending on the work involved, workplaces range from facilities and care centres, to public spaces

or private homes and vehicles.

workplace

All factors (such as heating, lighting, ventilation, toilets, overall design) related environment

to the physical condition of the workplace.

The area where someone works. For workstation

example, a desk workstation might include

a desk, chair, computer, mousepad,

telephone, shelving, filing cabinets and the immediate environment around the desk.



Index

accident (definition)
accident investigations 58, 104, 102-123
accommodate, duty to
actions and campaigns
agendas for committee meetings
AIDS
air quality
allies in the labour movement 19, 27, 43, 81, 115, 142
alternate stewards
antibiotic resistance bacteria
anti-stress guide (HEU)
appeal (definition)
appeal of WCB claims decisions
appeal of WCB order by employer
appeal of WCB safety decisions
arbitration (definition)
audit (definition)
audit of employer safety program
B. C. Federation of Labour
B.C. Nurses' Union (BCNU)
back injury see MSI
bargaining (definition)
BCGEU
biological hazards
boards of directors (employer)
body mapping
building repairs (case study)
buildings and equipment
campaigns
Canada Pension Plan (CPP) benefits
Canadian Labour Congress
Canadian Standards Association

Canadian Union of Public Employees (CUPE)
carcinogen (definition)
careless worker myth
Case studies
back injuries 59, 110, 128, 165
building repairs
chemical hazards 69, 129
gas leak
incident reports
investigations
kitchen accidents
laundry workers 59
member surveys
mobilizing members
mould
records and statistics 59
refusing unsafe work
separate committees for HEU issues
small workplaces
stress
violence
WCB and LTD claims 160, 165
workload
catalogues, WCB publication and video
caucus by the union(s)
ceiling limit (definition)
chairs of joint OH&S committees
checklist for inspections
checklist for investigations
chemical hazards
chemicals (case study)
chicken pox
chief shop steward involvement
claims for WCB and LTD benefits
co-chairs of joint OH&S committees

collective agreement (definition)
collective agreement on lifting
collective agreement on violence
collective bargaining (definition)
committees see joint OH&S committees
communicable disease (definition)
community worker (definition)
compensation (definition)
complaints to WCB
conflict resolution
contract (definition)
contracting out
contractors, duties of
critical incident stress management
CUPE
definitions used by WCB
disAbilities caucus, HEU people with 169
disability (definition)
discipline, protection from
discrimination, protection from
duty to accommodate
duty to accommodate (definition)
electing OH&S stewards
emergency preparedness
employee (definition)
employer (definition)
employer appeal of WCB order
employer discipline, protection from 24, 45, 132
employer duty to report injuries to WCB 14
employer penalties from WCB
employer records
employer reps on joint OH&S committees
employer responsibility, HEU philosophy on
employer role in inspections
employer role in investigations 106

employer safety programs 50
employer supports to the committee
employer training and supervision
employer WCB premiums
employment insurance (EI) benefits
environment (definition)
environmental conditions
equipment (definition)
equipment and buildings
equipment inspections
ergonomics
ergonomists, WCB provided
evaluation of committee effectiveness
evaluation of employer safety programs
evaluation of special programs
evaluations of steward team
first aid (definition)
first aid equipment
first aid records
forms, downloading or obtaining WCB
Forms in this manual172
OH&S steward form
Hazard report
Joint OH&S committee recommendation
Workplace inspection report
Incident investigation report
Workload incident report
Violent incident report
MSI early signs and symptoms report
Member OH&S survey
Joint OH&S committee self-evaluation
glossary of terms used in this manual
grievance (definition)
grievances

hazard (definition)	196
hazard recognition and control	88-95
hazard recognition and control training	20
hazard report form	175
health and safety	see OH&S
health hazards (definition)	196
health monitoring	52
Health Sciences Association of B.C. (HSA)	27, 43, 189
healthcare workers injury statistics	10
hearing tests	52
hepatitis	70
HEU anti-stress guide	149
HEU collective agreement on violence	76
HEU collective agreements on unsafe lifting	72
HEU contact information	186
HEU people with disabilities committee	169
HEU regional offices	186
HEU safety philosophy	13
history of the WCB	16
HIV/AIDS	70
HSA	27, 43, 189
illness, worker duty to report	15
illumination (lighting)	19, 95
immunizations	71
incident (definition)	196
incident investigations	102-123
incident report form	178
incident reports	58
infectious disease	70, 71
injury (definition)	196
injury statistics for healthcare workers	10
injury, worker duty to report	15
in-patient facility (definition)	197
inspection (definition)	
inspection records	58

inspection report form
Inspections 82-101
Workplace inspections
Employer role
OH&S steward role 87
What to look for
Hazard ratings
Hazard controls
WCB Regulation for specific hazards
Inspection procedure
Inspection checklists
Top 10 tips for a great inspection
inspections, training
inspector (definition)
Institute for Work and Health
investigation (definition)
investigation records
investigation report form
Investigations
Investigations
Incident investigations
Incident investigations
Incident investigations
Incident investigations
Incident investigations104Employer role106OH&S steward role107The myth of the careless worker108Investigation reports112Investigation procedure114Investigation checklist118
Incident investigations
Incident investigations104Employer role106OH&S steward role107The myth of the careless worker108Investigation reports112Investigation procedure114Investigation checklist118
Incident investigations104Employer role106OH&S steward role107The myth of the careless worker108Investigation reports112Investigation procedure114Investigation checklist118Top 10 tips for a great investigation122
Incident investigations104Employer role106OH&S steward role107The myth of the careless worker108Investigation reports112Investigation procedure114Investigation checklist118Top 10 tips for a great investigation122investigations, training21
Incident investigations
Incident investigations 104 Employer role 106 OH&S steward role 107 The myth of the careless worker 108 Investigation reports 112 Investigation procedure 114 Investigation checklist 118 Top 10 tips for a great investigation 122 investigations, training 21 joint OH&S committees see OH&S committees joint training, OHSAH 21
Incident investigations 104 Employer role 106 OH&S steward role 107 The myth of the careless worker 108 Investigation reports 112 Investigation procedure 114 Investigation checklist 118 Top 10 tips for a great investigation 122 investigations, training 21 joint OH&S committees see OH&S committees joint training, OHSAH 21 laboratories, WCB Regulation for 19
Incident investigations 104 Employer role 106 OH&S steward role 107 The myth of the careless worker 108 Investigation reports 112 Investigation procedure 114 Investigation checklist 118 Top 10 tips for a great investigation 122 investigations, training 21 joint OH&S committees see OH&S committees joint training, OHSAH 21 laboratories, WCB Regulation for 19 labour contacts 188

legal duties of supervisors	15
legal duties of workers	15
legislation (definition)	197
legislation (Workers Compensation Act)	
lice	70
lifting	54, 55, 72-73
local (definition)	197
long term disability (definition)	198
long-term disability benefits	154-171
LTD claims see Wo	CB and LTD claims
management representatives on joint committee	es 44
Material Safety Data Sheet (definition)	198
Material Safety Data Sheets (MSDS)	68
measles	70
member (definition)	198
member survey	141
member survey (case study)	142
member survey form	182
mental harm (definition)	198
mentor (definition)	198
minutes of joint OH&S committees	39
mobilizing HEU members	136-153
mould (case study)	142
moving patients	72
MSDS	68
MSI (definition)	198
MSI (musculoskeletal injury)	54, 72
MSI early signs and symptoms form	181
MSI, WCB Regulation for	19
myth of the "careless worker"	13, 108
National Institute of Disability Management	191
near-miss, worker duty to report	15
near-miss (definition)	198
near-miss investigations	105
needlestick injury	55

negligence (definition)	
new member orientations	
new worker orientation	
noise	
notifying WCB of injury or illness	
obligation to refuse unsafe work	
Occupational Health & Safety Agency for Healthcare see OHSAH	
OH&S committee evaluation form	
OH&S committee recommendation form	
OH&S committee training	
OH&S committees	
Joint OH&S committees	
Committee duties	
Employer supports to the committee	
Committee set-up	
Terms of reference	
Selecting union reps	
Co-chairs	
Agendas	
Minutes	
Resolving issues	
Committee recommendations	
Union strategies for committee meetings	
Top 10 tips for being a great committee rep	
OH&S contacts	
OH&S resources	
OH&S specialists	
OH&S steward (definition)	
OH&S steward form (to HEU)	
OH&S stewards, appointing or electing	
OHSAH	
OHSAH (definition)	
OHSAH guide on MSI programs	
OHSAH joint training	
OHSAH, introduction to	

orders, WCB	17
Organizing members	136-153
Organizing members around safety	138
Organizing tools	140
Actions and campaigns	144
Organizing strategies	145
Risk mapping	146
Body mapping	
Top 10 tips for mobilizing the membership	152
orientations, new worker	24
paid time for committee work	32
payroll records	58
penalties, WCB imposed on employer	17
people with disAbilities caucus (HEU)	169
personal protective clothing and equipment	19, 95
personal protective equipment (definition)	199
posters, WCB	20
post-traumatic stress disorder	78
prevention, HEU philosophy on	11, 13, 16
program evaluation	79
protection from discrimination	12
protection from employer discipline	. 24, 45, 132
psychosocial hazards	88
publications, WCB	20
questionnaires	140
radiation	19, 95
recommendations by joint OH&S committees	41
records and statistics	33, 58, 71
Refusing unsafe work	124-135
When to refuse	128
Procedure for refusing unsafe work	
Protection from employer discipline	132
Top 10 tips for refusing unsafe work	134
regulations (definition)	199

Regulation (WCB), employer duty to provide a copy
reporting incidents and near-misses 58, 105, 111
repositioning patients
research for member WCB and LTD claims 163
resolving issues
resources for stewards
return to work programs
ringworm
risk (definition)
risk assessment (definition)
risk mapping
safety (definition)
safety awards
safety committeesee OH&S committees
safety committee (definition)
safety orientations, union
safety program (definition)
Safety programs
Safety programs 46-04
7 2 3
Employers' overall safety programs
Employers' overall safety programs50Program requirements52Safety policy statements54Work procedures55Training and supervision56Records and statistics58
Employers' overall safety programs50Program requirements52Safety policy statements54Work procedures55Training and supervision56Records and statistics58First aid services and equipment60
Employers' overall safety programs50Program requirements52Safety policy statements54Work procedures55Training and supervision56Records and statistics58First aid services and equipment60Program review61
Employers' overall safety programs50Program requirements52Safety policy statements54Work procedures55Training and supervision56Records and statistics58First aid services and equipment60
Employers' overall safety programs50Program requirements52Safety policy statements54Work procedures55Training and supervision56Records and statistics58First aid services and equipment60Program review61
Employers' overall safety programs50Program requirements52Safety policy statements54Work procedures55Training and supervision56Records and statistics58First aid services and equipment60Program review61Top 10 tips for monitoring a safety program63
Employers' overall safety programs 50 Program requirements 52 Safety policy statements 54 Work procedures 55 Training and supervision 56 Records and statistics 58 First aid services and equipment 60 Program review 61 Top 10 tips for monitoring a safety program 63 safety training, WCB 20
Employers' overall safety programs 50 Program requirements 52 Safety policy statements 54 Work procedures 55 Training and supervision 56 Records and statistics 58 First aid services and equipment 60 Program review 61 Top 10 tips for monitoring a safety program 63 safety training, WCB 20 scabies 70
Employers' overall safety programs 50 Program requirements 52 Safety policy statements 54 Work procedures 55 Training and supervision 56 Records and statistics 58 First aid services and equipment 60 Program review 61 Top 10 tips for monitoring a safety program 63 safety training, WCB 20 scabies 70 self-evaluation of joint OH&S committees 45
Employers' overall safety programs 50 Program requirements 52 Safety policy statements 54 Work procedures 55 Training and supervision 56 Records and statistics 58 First aid services and equipment 60 Program review 61 Top 10 tips for monitoring a safety program 63 safety training, WCB 20 scabies 70 self-evaluation of joint OH&S committees 45 servicing representatives 24
Employers' overall safety programs 50 Program requirements 52 Safety policy statements 54 Work procedures 55 Training and supervision 56 Records and statistics 58 First aid services and equipment 60 Program review 61 Top 10 tips for monitoring a safety program 63 safety training, WCB 20 scabies 70 self-evaluation of joint OH&S committees 45 servicing representatives 24 small workplaces (case study) 34

Special programs	64-81
Special programs found in HEU workplaces	66
WHMIS	
Biological hazards	70
Musculoskeletal injuries	
Workload	
Violence	
Critical incident stress management	
Program evaluation	
Top 10 tips for monitoring special programs	80
specialists in health and safety	17
sprains	72-73
sprains, training on controlling	20
staphylococcus	70
statistics, injuries in health care	10
sterilization equipment (case study)	
steward (definition)	199
steward alternates	25
steward duties	22
steward team (definition)	200
strains	72-73
stress	4-75, 78
stress, case study	75
stress, HEU guide for dealing with	149
supervision and training	56-57
supervisor safety management training	20
supervisors' duties	15, 57
surveys (case study)	142
symptoms, recording early	73
temperature	19, 95
terms of reference for joint committees	35
"think safety" philosophy	13
three worker rights	12
training and supervision	56
training for joint OH&S committees	21, 45

raining for union OH&S stewards	22
raining, WCB	20
uberculosis	70
J.S. Occupational Safety & Health Administration	191
ınion (definition)	200
union activist (definition)	200
ınion caucus	25
ınion caucus (definition)	200
nion safety orientations	56
nions, working with other 19, 27, 43, 81, 11	15, 142
universal precautions (definition)	200
ınsafe work, refusing125	
vaccinations	71
ribration	19, 95
videos, WCB	20
violence	-77, 95
violence (definition)	200
violent incident report form	180
	100
WCB – The Workers' Compensation Board	
WCB – The Workers' Compensation Board	16-20
	16-20 61
audits of safety programs	61 16
audits of safety programscalling anonymously	61 16 192
audits of safety programs	61 16 192 20
audits of safety programs	61 16 192 20 18
audits of safety programs calling anonymously contact information courses definitions employer penalties employer premiums	61 16 192 20 18 17
audits of safety programs calling anonymously contact information courses definitions employer penalties employer premiums forms, obtaining	61 16 192 20 18 17 11
audits of safety programs calling anonymously contact information courses definitions employer penalties employer premiums forms, obtaining history	61 16 192 20 18 17 11 20 16
audits of safety programs calling anonymously contact information courses definitions employer penalties employer premiums forms, obtaining history inspections	61 16 192 20 18 17 11 20 16
audits of safety programs calling anonymously contact information courses definitions employer penalties employer premiums forms, obtaining history inspections introduction to	61 16 192 20 18 17 11 20 16 16
audits of safety programs calling anonymously contact information courses definitions employer penalties employer premiums forms, obtaining history inspections introduction to investigations	61 16 192 20 18 17 11 20 16 16 16
audits of safety programs calling anonymously contact information courses definitions employer penalties employer premiums forms, obtaining history inspections introduction to investigations library	
audits of safety programs calling anonymously contact information courses definitions employer penalties employer premiums forms, obtaining history inspections introduction to investigations library officers	
audits of safety programs calling anonymously contact information courses definitions employer penalties employer premiums forms, obtaining history inspections introduction to investigations library officers orders	
audits of safety programs calling anonymously contact information courses definitions employer penalties employer premiums forms, obtaining history inspections introduction to investigations library officers	. 16-20 61 16 192 18 17 11 20 16 16 105 20 25 17

regulations for refusing unsafe work
regulations for specific hazards
Regulation, overview of the WCB18-19
resources for joint OH&S committees
resources on the Internet
resources, biological health hazards
resources, critical incident stress
resources, employer safety programs 52
resources, ergonomics
resources, lifting
resources, MSI
resources, violence
resources, WHMIS 68
videos
WCB (definition)
WCB and LTD claims 154-171
Members' claims for WCB and LTD benefits
WCB claims
WCB appeals
Research assistance from stewards
Long-term disability benefits
Other benefits and financial support
Return to work programs
Duty to accommodate
HEU People with disAbilities committee
Top 10 tips for supporting WCB and LTD claims 170
welfare (social assistance) benefits
WHMIS 52, 68-69, 201
work procedures
worker (definition)
worker orientation
worker participation, HEU philosophy on
worker representatives (definition)
worker rights, HEU philosophy on

worker training	57
worker training and supervision	56
worker training records	57
Workers Compensation Act, overview	18
Workers Compensation Act and WCB Regulation (de	efinition) 200
workers' legal duties	15
workers' obligation to refuse unsafe work	54
working alone	19, 55, 95
working conditions (definition)	201
workload	74, 75
workload form	179
workload, case study	75
workplace (definition)	201
workplace environment (definition)	201
Workplace Hazardous Materials Information System	m 68
workplace inspections	see inspections
Worksafe magazine, WCB	20
workstation (definition)	201
voung workers	57